



Article

# The Early Season Community of Flower-Visiting Arthropods in a High-Altitude Alpine Environment

Marco Bonelli <sup>1,2,\*,†</sup>, Elena Eustacchio <sup>1,2,†</sup>, Daniele Avesani <sup>3</sup>, Verner Michelsen <sup>4</sup>, Mattia Falaschi <sup>5</sup>, Marco Caccianiga <sup>1,6</sup>, Mauro Gobbi <sup>2</sup> and Morena Casartelli <sup>1,6</sup>

- Department of Biosciences, University of Milan, 20133 Milan, Italy; elena.eustacchio@unimi.it (E.E.); marco.caccianiga@unimi.it (M.C.); morena.casartelli@unimi.it (M.C.)
- Research and Museum Collections Office, Climate and Ecology Unit, MUSE—Science Museum, 38122 Trento, Italy; mauro.gobbi@muse.it
- <sup>3</sup> Zoology Section, Civic Museum of Natural History of Verona, 37129 Verona, Italy; danieleavesani@yahoo.it
- Natural History Museum of Denmark, University of Copenhagen, DK-2100 Copenhagen, Denmark; vmichelsen@snm.ku.dk
- Department of Environmental Science and Policy, University of Milan, 20133 Milan, Italy; mattia.falaschi@unimi.it
- Interuniversity Center for Studies on Bioinspired Agro-Environmental Technology (BAT Center), University of Naples Federico II, 80138 Naples, Italy
- \* Correspondence: marco.bonelli@unimi.it
- † These authors contributed equally to this work.

Simple Summary: The knowledge about the flower-visiting arthropods in high-altitude environments is limited, in particular about those occurring on early flowering plants. We characterised the flower visitor community of an early flowering high-altitude Alpine species: *Androsace brevis*, a vulnerable endemic plant belonging to the Primulaceae family, which grows in the Alps above 2000 m asl and flowers for a very short period immediately after snowmelt. In addition, we tested the effect of temperature, wind speed, and other variables on flower-visiting arthropod activity. We identified dipterans (in particular, anthomyiid flies) and hymenopterans (in particular, ants and parasitoid wasps) as the main flower visitors. Moreover, we assessed that temperature and time (hour of the day) affect the flower visitors' activity. Our study contributes to defining the composition of high-altitude Alpine flower-visiting arthropod communities and sets the stage for future evaluation of climate change effects on flower-visiting arthropods in high-altitude environments in the early season.

Abstract: In mountain ecosystems, climate change can cause spatiotemporal shifts, impacting the composition of communities and altering fundamental biotic interactions, such as those involving flower-visiting arthropods. On of the main problems in assessing the effects of climate change on arthropods in these environments is the lack of baseline data. In particular, the arthropod communities on early flowering high-altitude plants are poorly investigated, although the early season is a critical moment for possible mismatches. In this study, we characterised the flowervisiting arthropod community on the early flowering high-altitude Alpine plant, Androsace brevis (Primulaceae). In addition, we tested the effect of abiotic factors (temperature and wind speed) and other variables (time, i.e., hour of the day, and number of flowers per plant) on the occurrence, abundance, and diversity of this community. A. brevis is a vulnerable endemic species growing in the Central Alps above 2000 m asl and flowering for a very short period immediately after snowmelt, thus representing a possible focal plant for arthropods in this particular moment of the season. Diptera and Hymenoptera were the main flower visitors, and three major features of the community emerged: an evident predominance of anthomyiid flies among Diptera, a rare presence of bees, and a relevant share of parasitoid wasps. Temperature and time (hour of the day), but not wind speed and number of flowers per plant, affected the flower visitors' activity. Our study contributes to (1) defining the composition of high-altitude Alpine flower-visiting arthropod communities in the early season, (2) establishing how these communities are affected by environmental variables, and (3) setting the stage for future evaluation of climate change effects on flower-visiting arthropods in high-altitude environments in the early season.



Citation: Bonelli, M.; Eustacchio, E.; Avesani, D.; Michelsen, V.; Falaschi, M.; Caccianiga, M.; Gobbi, M.; Casartelli, M. The Early Season Community of Flower-Visiting Arthropods in a High-Altitude Alpine Environment. *Insects* 2022, 13, 393. https://doi.org/10.3390/ insects13040393

Academic Editor: Paulo A. V. Borges

Received: 9 March 2022 Accepted: 14 April 2022 Published: 16 April 2022

**Publisher's Note:** MDPI stays neutral with regard to jurisdictional claims in published maps and institutional affiliations.



Copyright: © 2022 by the authors. Licensee MDPI, Basel, Switzerland. This article is an open access article distributed under the terms and conditions of the Creative Commons Attribution (CC BY) license (https://creativecommons.org/licenses/by/4.0/).

Insects 2022, 13, 393 2 of 18

**Keywords:** *Androsace brevis*; Alps; biotic interactions; Diptera Anthomyiidae; Hymenoptera; insect pollinators; mountain ecosystems; parasitoid wasps; temperature; wind speed

#### 1. Introduction

Climate change constitutes a key threat to biodiversity [1–5] and can strongly impact mountain ecosystems [6,7], affecting single species but also causing altitudinal and phenological shifts that can alter both the composition of communities and biotic interactions [8–10]. In particular, some recent studies focussed on potential mismatches between flowering plants and flower-visiting arthropods in mountain environments [11–14]. Moreover, climate-change-driven mismatches can impact the interactions among arthropods, such as those between host and parasitoid or prey and predator [15], which frequently occur on flowers [16–21], but to the best of our knowledge, no studies investigated potential mismatches among flower-visiting arthropods in mountain ecosystems. One of the main problems in assessing the effects of climate change on biodiversity is the lack of robust data about species occurrence and diversity [22]. Furthermore, the available information comes mostly from human-altered ecosystems and thus is not useful for drawing conclusions about natural ones [22,23]. Therefore, it is essential to collect precise, current data to build a solid platform of knowledge that can help develop further comparative studies and proper conservation plans in the near future.

The Alps are the highest and longest mountain range that lies entirely in Europe, and they host peculiar biodiversity, comprising several endemic plants and arthropods and threatened species [24–29]. While a significant body of literature deals with plant diversity, species occurrence, and phenology in the Alps (e.g., [30-35]), not many studies have addressed the topic of flower-visiting arthropod communities and abiotic factors impacting their activity in this environment [36–45]. The paucity of information on arthropods is a global issue in studying mountain ecosystems [46,47], although arthropods are the most abundant and diverse group of organisms [48,49] and play crucial roles in terrestrial ecosystem functioning, especially through interactions with plants [50–56]. In addition, many faunistic surveys about flower-visiting arthropods are based on data that were collected without applying standardised and repeatable methods, making it difficult or even impossible to use them for future analyses and evaluations [22,36]. Finally, although environmental variables such as temperature and wind speed can impact flower visitors' activity [57,58], only a few studies reported the micrometeorological conditions occurring during the survey, thus often preventing any evaluation of the context in which the data were collected. This lack of information can be particularly problematic in mountain environments where extreme weather changes and unstable conditions can be observed even in the same period of the season. Therefore, there is a need to collect reliable data on arthropods in mountain ecosystems, which will be integral for future studies assessing their response to climate change [59,60], as well as to increase our knowledge of high-altitude flower-visiting arthropods

These considerations prompted us to perform a first assessment of the flower-visiting arthropod community in a high-altitude Alpine environment, using the narrow-endemic plant *Androsace brevis* (Hegetschw.) Cesati (Primulaceae) as a model species. Climate warming could represent a serious threat for this species, as it is almost impossible to shift its range upward since the plant already lives on mountain ridges and tops. Moreover, *A. brevis* shows low competitive ability, and the upward shift of more competitive species from a lower altitude could represent a serious threat [61]. The flowering period of *A. brevis* is very short and occurs in the early season, when snow cover is still present, except for ridges and outcrops, and very few other floral resources are available for arthropods [45]. In this context, *A. brevis* flowers can thus represent a possible focal species for arthropods. Moreover, the early season is particularly interesting because it is a critical moment for pos-

Insects 2022, 13, 393 3 of 18

sible mismatches between plants and flower-visiting arthropods [62,63] and phenological shifts in early spring can occur more rapidly than later in the season [64].

Here, we present data collected over four years on *A. brevis* flower-visiting arthropods, together with the micrometeorological conditions that occurred during sampling.

The goal of our study was to shed light on the composition and response to environmental variables of flower-visiting arthropods of an early flowering high-altitude Alpine plant. We performed an omni-comprehensive assessment considering all flower-visiting-arthropods, not only those having a possible role as pollinators and/or interacting with flowers for feeding activity but also those present for other purposes (e.g., for mating, sheltering, basking, or finding a prey) or by chance, highlighting possible biotic interactions in which these arthropods are involved. Our data can be useful to develop a platform of knowledge suitable for future evaluation of the effects of climate change on early season Alpine flower-visiting communities.

## 2. Materials and Methods

## 2.1. Study Species

Androsace brevis (Figure 1a) is a narrow-endemic cushion plant that grows above 2000 m asl on rocky ridges and outcrops in a limited area in the southern Alps of northern Italy (Lombardy) and neighbouring Switzerland, in few and scattered populations of limited size. Its conservation status in Italy is vulnerable (VU) according to IUCN criteria [61]. The flowering period is very short, typically lasting about 2 weeks between the end of May and the beginning of June. It occurs where the snow has just melted, while in the immediate vicinity, it is still present in patches (Figure 1b). Each plant carries from a few to about 200 solitary flowers (ca. 4 mm long) with a pink corolla (ca. 8 mm in diameter) and a yellow mouth (ca. 0.9 mm in diameter); flowers are held by 0.5–2 cm erect pedicels [45,61].


## 2.2. Study Sites

The present study was conducted in the Alpine biogeographical region [65] in the southern Alps of northern Italy. Two sites were selected across the *A. brevis* distribution range: San Jorio Pass—Cima di Cugn (SJP) in the Lepontine Alps (Como, Lombardy) and Mountain Hut 'Cesare Benigni' (BEN) in the Orobic Alps (Bergamo, Lombardy) (Figure 2).

At the first site (SJP), the fieldwork was conducted on an  $A.\ brevis$  population located along the ridgeline north of the San Jorio Pass and southwest of Cugn Peak (UTM WGS84—32T E 512338 N 5112905, 2193 m asl), close to the Mountain Huts 'Rifugio San Jorio' and 'Capanna delle Aquile'. The site is characterised by a continental climate without a dry season [66]. In particular, the mean annual temperature is 6.2 °C with a minimum of -1.9 °C in February and a maximum of 16.0 °C in August. The average annual rainfall amounts to about 1800 mm, mostly concentrated in the equinoctial months (extrapolated from data of the climatic stations: 'Cavargna', 1100 m asl, 8.9 km from the study site, observation period 2012–2020; 'Porlezza', 280 m asl, 13.4 km from the study site, observation period 2014–2020; 'Garzeno', 688 m asl, 8.1 km from the study site, observation period 2013–2020).

At the second site (BEN), located within the Orobie Bergamasche Regional Park, the fieldwork was conducted near the Mountain Hut 'Cesare Benigni' (UTM WGS84—32T E 543496 N 5096577, 2222 m asl). The site is characterised by a temperate climate with a humid summer [66]. In particular, the mean annual temperature is 3.3 °C, with a minimum of -4.2 °C in February and a maximum of 11.4 °C in July; the average annual rainfall amounts to about 1800 mm, distributed throughout the year (extrapolated from data of the climatic stations: 'Gerola Alta Pescegallo', 1875 m asl, 1.5 km from the study site, observation period 2012–2020; 'Mezzoldo Passo San Marco', 1824 m asl, 5.5 km from the study site, observation period 2012–2020; 'Valtorta', 982 m asl, 5 km from the study site, observation period 2012–2020).

Insects **2022**, 13, 393 4 of 18



**Figure 1.** *Androsace brevis* (a) and snow cover during its flowering at the Mountain Hut 'Cesare Benigni' in the Orobic Alps (Bergamo, Lombardy) on 31 May 2017 (b).

Insects 2022, 13, 393 5 of 18

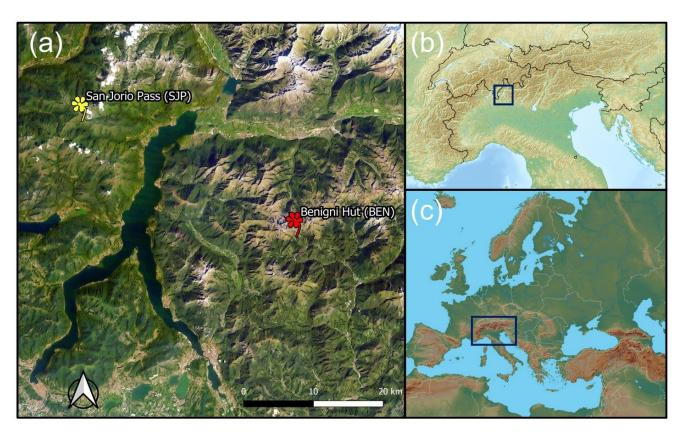


Figure 2. Study sites (a) and their location in the Alps (b) and in Europe (c).

Snow cover usually lasts from October/November to May/June at both sites, although the snow generally melts in SJP about 1 week sooner than in BEN. To evaluate the accessibility of both sites and estimate the full flowering period of *A. brevis*, snow cover was monitored daily by the Mountain Hut 'Cesare Benigni' webcam (available at <a href="https://orobiemeteo.com/">https://orobiemeteo.com/</a> (accessed on 1 April 2022)).

The fieldwork was conducted for 2 years at each site (SJP: 2016 and 2019, BEN: 2017 and 2018) during the *A. brevis* flowering period. During the fieldwork period, a maximum of 13 entomophilous plants other than *A. brevis* were flowering at the study sites.

### 2.3. Sampling of Flower-Visiting Arthropods

For each year and site, two focal plants of A. brevis, more than 5 m apart and bringing more than 20 flowers at anthesis each, were randomly selected. On these plants, flowervisiting arthropods were sampled according to the timed-observation method [67], as described in Bonelli et al. [45]. Briefly, two simultaneous sampling sessions, lasting 1 h, were conducted, with two different pairs of operators observing the two focal plants during the same time windows (Table 1). Time windows were interspersed with a break lasting from 30 to 60 min, to reduce the disturbance to flower-visiting arthropods and to ensure the independence of data points obtained from the same plant on the same day. The operators collected in 70% ethanol all flower-visiting arthropods (i.e., individuals touching at least one flower of the plant). The operators were crouched at opposite sides of the plant, 50 cm apart, thus having a clear view of the flowers while minimising disturbances for the flower visitors. Each year, we conducted two days of sampling, with four pairs of sampling sessions per day, for a total of 16 h of timed observations per year, except for 2019 at SJP, when the extreme meteorological conditions (i.e., hailstorm) hampered the fieldwork. In total, we performed 54 sampling sessions, corresponding to 54 h of flower-visiting arthropod sampling by timed observations (Table 1). Achieving these total cumulative hours of timed observations should be considered relevant since the amount of time available for sampling is constrained by multiple factors: the very short flowering

Insects 2022, 13, 393 6 of 18

period, occurring when snow cover is still partially present and microclimatic instability is possible, and the remoteness of the sites.

**Table 1.** Flower-visiting arthropod sampling by timed observations. Year, site, day, time windows, number (N) of sampling sessions, hours (h) of timed observations per year, and number (N) of flowers at anthesis present per plant (letters indicate the identity of the plant) are reported.

Year	Site	Day	Time Windows	N of Sampling Sessions	h of Timed Observations per Year	N of Flowers at Anthesis (per Plant)	
2016	SJP	25 May 2016	11.30–12.30 13.30–14.30 15.30–16.30 17.30–18.30	8	- 16	69 (A); 109 (B)	
		26 May 2016	11.30–12.30 13.30–14.30 15.30–16.30 17.30–18.30	8	. 10		
2017	BEN	31 May 2017	11.00–12.00 12.30–13.30 14.00–15.00 15.30–16.30	8	- 16	37 (C); 25 (E)	
		1 June 2017	11.00–12.00 12.30–13.30 14.00–15.00 15.30–16.30	8	- 10	37 (C), 23 (E)	
2018	BEN	9 June 2018	13.00–14.00 14.30–15.30 16.00–17.00 17.30–18.30	8	- 16	33 (F); 36 (G)	
2010		10 June 2018	10.15–11.15 11.45–12.45 13.15–14.15 14.45–15.45	8	- 10	55 (1), 50 (G)	
2019	SJP	4 June 2019	10.30–11.30 12.00–13.00 15.00–16.00	6	6	20 (H); 25 (I)	

During the timed observations, we recorded the air temperature at ground level near the selected plants and the wind speed at 50 cm from the ground using data loggers (Tinytag Plus 2) and thermo-anemometers (LaCrosse Technology EA-3010U), respectively. Moreover, to increase the volume of data on flower-visiting arthropods, free observation sampling was conducted on the same days and sites of timed observation sampling but at least 10 m away from focal plants that were considered for the timed observations. In this case, operators walked freely in the study site, observing many different *A. brevis* plants, and collecting in 70% ethanol all the arthropods they saw on flowers. These data were not considered in any statistical analysis and were only used to provide a broader description of the flower visitors' diversity.

## 2.4. Identification of Flower-Visiting Arthropods

The ethanol-preserved specimens were shipped for morphological identification to expert taxonomists (Table S1), who were allowed to keep them for private or institutional collections. For insects whose morphological identification was particularly challenging or not possible (Table S2), molecular identification was performed through COI barcoding. The arthropods were rinsed in phosphate-buffered saline (137 mM NaCl, 2.7 mM KCl, 8.1 mM Na<sub>2</sub>HPO<sub>4</sub>, 1.8 mM KH<sub>2</sub>PO<sub>4</sub>, pH 7.4), and the genomic DNA was extracted using

Insects 2022, 13, 393 7 of 18

the CTAB protocol [68], as adapted to insect samples by Bonelli et al. [69]; then, a fragment of the mitochondrial COI gene was amplified. The primer sets used and their references, PCR conditions, and the size of the amplicons are reported in Table S2. A commercial service provider (Eurofins Genomics, Vimodrone, Italy) purified and sequenced the PCR products. All sequences were uploaded to GenBank (Accession numbers are provided in Table S2). The resulting sequences were queried against the GenBank database (NCBI) using the basic local alignment search tool (BLAST) and against the Barcode of Life Data System (BOLD) using the identification engine with a species-level option. Species identity was assigned when the similarity statistic (the number of nucleotide identities between the query and reference) was > 99%.

## 2.5. Statistical Analyses

Differences in the mean of the micrometeorological data among the four years of sampling were assessed with ANOVA for wind speed and Kruskal-Wallis test for temperature (as for temperature, ANOVA assumptions were not fulfilled: residuals not normally distributed, Shapiro–Wilk test p < 0.05). The influence of micrometeorological conditions (i.e., temperature and wind speed, as means of the values recorded during the sampling session) on flower visitors' presence (i.e., presence/absence of sampled specimens during the sampling session), diversity (i.e., the total number of different families sampled during the sampling session) and abundance (i.e., the total number of sampled specimens during the sampling session) was tested using generalised linear models (GLMs) with binomial (for presence) and Poisson (for diversity and abundance) distribution. The time (both linear and quadratic terms) and the number of flowers per plant were included as covariates in the model, while the site was included as a fixed factor. Time was indicated as the hour of the day, expressed in minutes lasting from midnight to the middle of the considered sampling session (e.g., for a sampling session performed in the time window 11.30–12.30, time was indicated in the model as 720 min, that is time in minutes from midnight to the middle of the time window—i.e., 12.00). Each data point corresponds to a single sampling session (Table 1); therefore, all dependent and independent variables were calculated for each sampling session. All continuous independent variables were standardised before analyses with a mean of 0 and a standard deviation of 1. The same analyses were performed considering both all the flower visitors sampled during the timed observations and only the flying visitors (defined as the arthropods with functional wings); the analyses on flying arthropods were performed to test whether the variables (e.g., wind) affect their activity specifically. The 'glm' and 'drop1' functions from the stats package [70] were used to perform the analysis and obtain the p-value for each independent variable considered, and the *visreg* package [71] was used to generate plots. Before running the models, we calculated Pearson's correlation coefficient between all pairwise combinations of independent variables using the 'cor' function from the stats package [70]. Correlation coefficients were always < | 0.7 |; hence, all the independent variables were kept in the models. Model performances were evaluated through a likelihood ratio test and by calculating the pseudo R<sup>2</sup>, performed with the 'anova' function from the stats package [70] and with the 'r2' function from the performance package, respectively [72]. All statistical analyses were performed in an R environment (R version 4.1.0).

## 3. Results

All sampled specimens were identified to order level, 99% to family, 84% to genus, and 71% to species level (Tables S3 and S4).

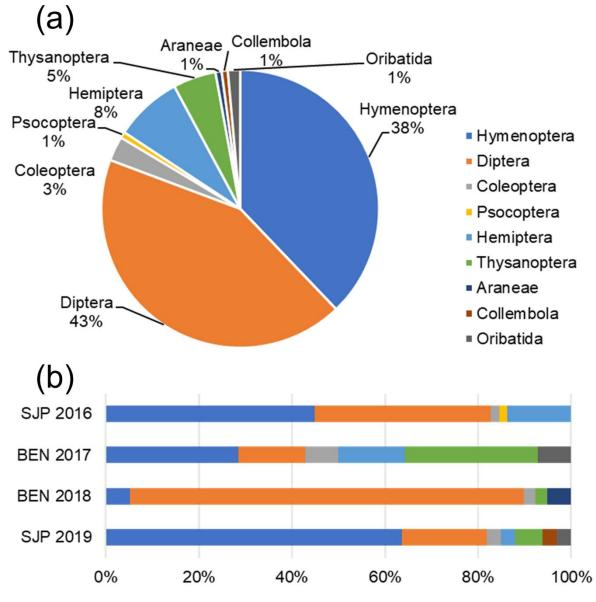
During the timed observations, 140 arthropods were sampled, with 2.6  $\pm$  0.3 captures per hour (mean  $\pm$  SEM), for a total of 9 orders and 33 families (Table 2 and Table S3), with 26 identified species (Table S3).

Insects 2022, 13, 393 8 of 18

<b>Table 2.</b> Arthropods sampled by timed observations: number (N) of sampled specimens, captures pe	r
hour (mean $\pm$ SEM) and number of orders and families, reported for each year and site and overal	ĺ.

	SJP 2016	BEN 2017	BEN 2018	SJP 2019	Total
N of sampled specimens	58	14	35	33	140
Captures per hour (mean $\pm$ SEM)	$3.6 \pm 0.5$	$0.9 \pm 0.3$	$2.2\pm0.6$	$5.5 \pm 1.3$	$2.6 \pm 0.3$
N of orders	5	6	5	7	9
N of families	17	9	9	17	33

The two most abundant taxa sampled during timed observations were Diptera (43%) and Hymenoptera (38%), followed by Hemiptera (8%), Thysanoptera (5%), and Coleoptera (3%); other arthropod orders were each represented by about 1% of the total individuals sampled (Figure 3a, Table S3). In particular, Diptera and Hymenoptera represented more than half of the flower-visiting arthropods for all years and sites (Figure 3b).



**Figure 3.** Arthropods sampled by timed observations: overall (**a**) and yearly composition at the two sites (**b**) of the flower-visiting arthropod community to order level.

Insects 2022, 13, 393 9 of 18

Among Diptera, 45% of the species belonged to the family Anthomyiidae, followed by Sphaeroceridae (13%), Sciaridae (12%), Chironomidae (10%), and Chloropidae (5%), while Agromyzidae, Anthomyzidae, Cecidomyiidae, Drosophilidae, Lonchopteridae, Phoridae, and Sepsidae were each represented by less than 5% of the sampled Diptera (Table S3). Regarding Hymenoptera, the sampled specimens belonged to the families Formicidae (45%), Braconidae (26%), and Eulophidae (6%); the sample rates for Ceraphronidae, Encyrtidae, Figitidae, Ichneumonidae, Megaspilidae, Mymaridae, Pteromalidae, Scelionidae, and Torymidae were all less than 5%. All the identified Hemiptera belonged to Aphididae, and all Thysanoptera to Thripidae. Coleoptera were represented by Chrysomelidae, Coccinellidae, Meloidae, and Staphylinidae (25% each, one specimen each family). For Collembola, Psocoptera, and Araneae, a single specimen was sampled for each order, belonging to the families of Entomobryidae, Ectopsocidae, and Linyphiidae, respectively.

In addition to the arthropods sampled during timed observation, more than 100 flower visitors were sampled during free observations (24 in 2016 at SJP, 25 in 2017 at BEN, 61 in 2018 at BEN, and four in 2019 at SJP) (Table S4). They belonged to eight orders (Araneae, Collembola, Coleoptera, Diptera, Hemiptera, Hymenoptera, Lepidoptera, and Thysanoptera), and 30 families, with 28 identified species (Table S4). By applying this method, we could identify 1 order (Lepidoptera) and 13 families of flower visitors not detected during timed observations: Diptera Ephydridae, Muscidae, Syrphidae, and Scathophagidae; Hymenoptera Andrenidae, Apidae, Halictidae, and Tenthredinidae; Coleoptera Cantharidae and Curculionidae; Lepidoptera Nymphalidae; Hemiptera Cicadellidae; Araneae Theridiidae.

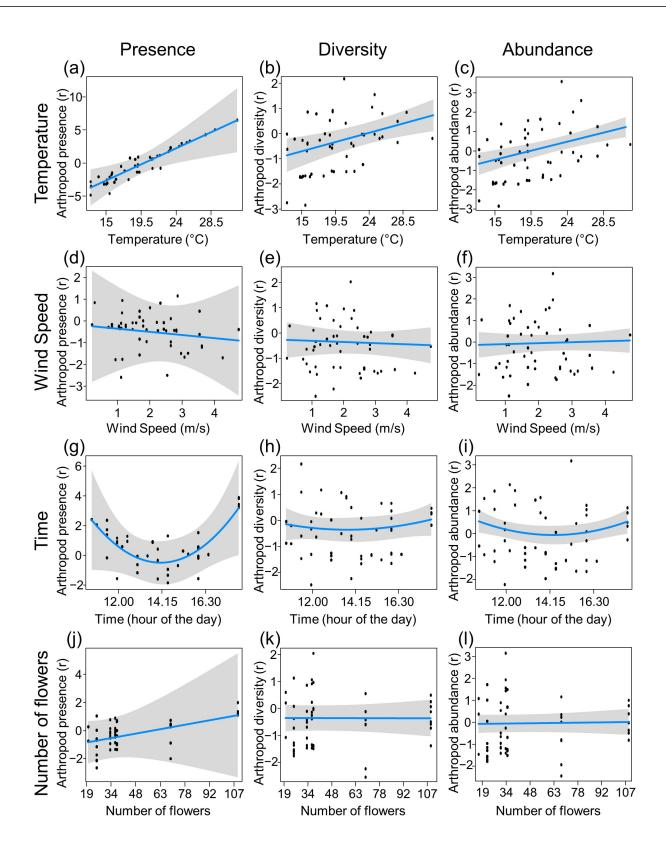
Overall, considering both timed and free observations, 254 flower-visiting arthropods belonging to 10 orders and 47 families were sampled.

The daily patterns of temperature (Figure S1a,c,e,g) and wind speed (Figure S1b,d,f,h) varied between samplings; however, no significant difference was observed in mean temperature (Kruskal–Wallis test, p = 0.1295; Figure S1i) and mean wind speed (ANOVA, p = 0.0561; Figure S1j) among the four years.

The models relating micrometeorological conditions to flower visitors' presence, abundance, and diversity showed better performance than null models and good R-squared values (Table S5).

The temperature had a significant, positive effect on the presence ( $\chi^2_1$  = 17.88, p < 0.001), diversity ( $\chi^2_1$  = 10.38, p < 0.01) and abundance ( $\chi^2_1$  = 20.49, p < 0.001) of flower visitors (Figure 4a–c), while the wind speed did not significantly affect any of the dependent variables considered (presence:  $\chi^2_1$  = 0.08, p = 0.775; diversity:  $\chi^2_1$  = 0.14, p = 0.705; abundance:  $\chi^2_1$  = 0.19, p = 0.666) (Figure 4d–f). Regarding covariates, the quadratic time showed a significant effect on the presence ( $\chi^2_1$  = 4.81, p < 0.05) and abundance ( $\chi^2_1$  = 5.43, p < 0.05) of flower visitors but not on their diversity ( $\chi^2_1$  = 0.96, p < 0.326) (Figure 4g–i), whereas the number of flowers did not have any significant effect on the presence ( $\chi^2_1$  = 0.65, p = 0.421), diversity ( $\chi^2_1$  = 0.00, p = 0.999), and abundance ( $\chi^2_1$  = 0.09, p = 0.764) of flower visitors (Figure 4j–l). The site significantly affected their presence ( $\chi^2_1$  = 3.88, p < 0.05), diversity ( $\chi^2_1$  = 28.57, p < 0.001), and abundance ( $\chi^2_1$  = 30.32, p < 0.001). Also considering only the flying flower visitors, temperature had a significant effect on the dependent variables considered (presence, diversity and abundance), whereas wind did not have any significant effect (Table S6).

Insects 2022, 13, 393



**Figure 4.** Partial residual plots showing the influence of temperature ( $\mathbf{a}$ - $\mathbf{c}$ ), wind speed ( $\mathbf{d}$ - $\mathbf{f}$ ), time (quadratic) ( $\mathbf{g}$ - $\mathbf{i}$ ), and number of flowers ( $\mathbf{j}$ - $\mathbf{l}$ ) on the presence ( $\mathbf{a}$ , $\mathbf{d}$ , $\mathbf{g}$ , $\mathbf{j}$ ), diversity ( $\mathbf{b}$ , $\mathbf{e}$ , $\mathbf{h}$ , $\mathbf{k}$ ) and abundance ( $\mathbf{c}$ , $\mathbf{f}$ , $\mathbf{i}$ , $\mathbf{l}$ ) of flower-visiting arthropods. Each black dot represents a sampling session. Blue lines indicate the mean value obtained using GLMs, while shaded areas represent 95% confidence bands;  $\mathbf{r}$  = residuals.

Insects 2022, 13, 393 11 of 18

#### 4. Discussion

This research provides new insights into the flower-visiting arthropods of an early flowering high-altitude Alpine plant (*Androsace brevis*), taking into consideration the effect of abiotic factors (temperature and wind speed) and other variables (time and number of flowers) on their occurrence, abundance, and diversity.

The most abundant order of flower visitors (i.e., all the arthropods occurring on A. brevis flowers) was Diptera, nearly half of which were flies belonging to Anthomyiidae. This family was represented almost entirely by Paregle coerulescens (Strobl, 1893) and Delia platura (Meigen, 1826). The first insect is a common high-altitude species in central and southern Europe; the second one lives in temperate areas throughout the world and is known to feed on flowers [73]. Therefore, the flower visits by Anthomyiidae can be due to trophic activity, as actually observed on A. brevis, and in previous reports on other plant species [74,75]. Moreover, anthomyiid flies may visit flowers for thermoregulation, spendingtime on sun-exposed flowers, as reported in the literature for other anthophilous Diptera [76,77]. This thermoregulatory behaviour can be particularly relevant in cold environments [78], and climate change might negatively impact it, leading to fewer visits to flowers in the case of higher temperatures, thus reducing the pollination that Anthomyiidae can provide [42]. The other dipteran families were represented at lower percentages (<15%); among them, Sphaeroceridae were the most abundant, and all specimens but one belonged to two species: Leptocera caenosa (Rondani, 1880) and Spelobia cf. clunipes (Meigen, 1830). The former is mainly considered a synanthropic species, and its presence could be due to mountain huts at the sampling sites; however, both species were observed in burrows of mammals [79]. Here, too, however, their presence on flowers could be due to basking or trophic activity, even though the latter seems to be less likely as they prefer to feed on decaying organic matter of animal or plant origin [80]. The second most abundant order was Hymenoptera, with species belonging to two groups: ants and parasitoid wasps. Among them, the most represented family was Formicidae, and in particular Formica lemani Bondroit, 1917, an active predacious, aphidicolous, and nectarivorous species, whose workers forage on the ground, flowers, and plants [43,81,82]. In the Alps, this species is common in the grasslands above the tree line, where carbohydrates are a limiting resource, and therefore, ants can visit flowers to look for these important nutrients [83,84]. We also detected many families of parasitoid wasps, whose adults can visit flowers to feed on nectar [85,86]. Moreover, considering that all specimens identified at sex level were females, it is possible that they were searching for a host. In particular, the most abundant family was Braconidae, with almost all species belonging to the subfamily Aphidiinae, which are exclusive parasitoids of aphids [87]. Among Hemiptera, we found only winged forms of aphids, most of which belonged to the genus Cinara Curtis, 1835. Owing to the very early moment of the season, it is likely that aphids reached these mountain sites as aeroplankton, as demonstrated in other Alpine environments [88]. In our case, aphids could represent an important feeding resource for predators such as F. lemani [84]. Regarding Thysanoptera, all samples belonged to Thripidae, which may use flowers as shelter and mating sites, as well as food resources [89–91]. Although their presence and abundance seem to indicate a relevant role of this taxon in the context of this Alpine environment, it is difficult to draw any conclusions about the biotic interactions in which they might be involved. Indeed, very few studies have investigated their role in natural ecosystems, but they are well known as economically significant crop pests, and, in this context, it was suggested that their presence on plants can impact the behaviour and performance of other visiting insects [92]. The presence of Coleoptera on A. brevis flowers was very limited and therefore probably accidental in most cases. Therefore, the arthropod community associated with A. brevis flowers seems quite complex, despite the early flowering season, with potentially interesting biotic interactions with the plant as well as among insects.

Considering the general abundance pattern, our research highlights the dominance of flies among the high-altitude flower visitors, as already found in other studies on the Alps [36,37,41,42,93,94] and hypothesised as a global feature [95]. However, three peculiar

Insects 2022, 13, 393 12 of 18

aspects emerge from our work. Firstly, among flies, we found an evident predominance of Anthomyiidae. This pattern was already observed at higher altitudes [36,37,93,96] but not at the same elevation at which we operated, where Muscidae and Empididae seem to predominate [36]. However, we did not detect these two latter families, except for a single specimen of Muscidae. This result highlights the peculiarity of the early season flower-visiting community. Secondly, bees (Hymenoptera: Apoidea: Anthophila) were not collected during timed observations, but only a few specimens were found during the free observations. Their presence is, therefore, rare in this period, while later in the season, they are more common at these altitudes, though not as abundant as flies [36]. Even for bees, our early season pattern seems to recall what happens at higher altitudes, where the presence of these insects is very limited [36]. Indeed, a global switch from bees to flies along elevation gradients suggests that temperature may be a limiting factor for bees in high-altitude habitats, a pattern that, in the future, could be impacted by climate change, with unknown effects on fly communities already present at higher elevations [95]. Finally, we identified a considerable share of parasitoid wasps. This finding did not emerge from previous studies in the Alpine environment. Indeed, most of the studies did not look for this taxon, and even when parasitoid wasps were considered, they were not detected in large numbers [37], with the partial exception of Ichneumonidae [42,93].

These findings underline the importance of focussing future research efforts also on neglected taxa such as flies and parasitoid wasps and not only on well-investigated taxa such as Hymenoptera Apoidea Anthophila, Diptera Syrphidae, and Lepidoptera, which certainly play a fundamental role in mountain ecosystems, but which in some contexts—such as ours—seem to be poorly represented. Although bees, even when numerically limited, can play an important role as pollinators due to their efficiency in pollen dispersal, other taxa might also represent keystones of biotic interactions and be strongly threatened by climate change. For instance, despite the importance of flies as pollinators, especially in mountain environments [95], these insects have received little consideration in the literature [77,97]. Moreover, little is known about parasitoid wasp–flower interactions and their interdependence, as only very few observations of parasitoid–flower interactions have been reported [86], although they might have crucial roles in ecosystem functioning that could be affected by climate change [98].

In addition to describing the flower-visiting arthropod community of an early flowering high-altitude Alpine plant, our study provides new insights into how micrometeorological conditions (i.e., temperature and wind speed) and other variables (i.e., time and number of flowers per plant) affect the presence, diversity, and abundance of flowervisiting arthropods. As expected in a cold environment during the early season, where temperature constitutes a limiting factor for flower-visitor activity, this variable had a significant, positive effect on the presence, diversity, and abundance of flower-visiting arthropods. However, although in the present context higher temperatures can increase the activity of the flower-visiting arthropods, climate warming could impose new physiological constraints in the future [99], limiting their performance at elevated temperatures currently not occurring in the mountain environment during the early season. We did not observe any significant effect of wind speed on the presence, diversity, and abundance of flower-visiting arthropods. To the best of our knowledge, our study is the first in which the effect of wind on flower visitors in the Alps was investigated, although the effect of wind speed on the activity and flight of insects has been evaluated in some previous papers, with mixed results [57,100–106]. Even though each taxon and species might respond differently to microclimatic conditions, it is possible to hypothesise that arthropods capable of living in an extreme environment might be somehow adapted to the wind. However, during our fieldwork, the wind speed was always lower than 4.4 m/s, and no extreme wind conditions occurred. Therefore, we cannot rule out that higher wind speed could affect the flower visitors' activity since a nonlinear response of arthropods to wind speed cannot be excluded [100]. Moreover, as the wind speed can change rapidly, with gusts and sudden variations, especially in extreme environments such as mountain ridges, it might be interInsects 2022, 13, 393 13 of 18

esting to more accurately evaluate its effect on flower visitors' behaviour through video observations [45]. The number of flowers per plant did not affect any of the dependent variables considered; this might seem quite surprising, as other studies highlighted its positive effect on flower visits [107-109]. However, owing to the number of flowers in the plants studied (always  $\geq$  20), we could not detect whether plants with fewer flowers would receive fewer visits; indeed, the positive effect of the number of flowers on the number of visits per plant might be more pronounced for low flower numbers and less marked for plants with many flowers [110]. Regarding the daily pattern of flower-visiting arthropod activity, we observed a significant effect of quadratic time on both flower visitors' presence and abundance but not on their diversity. This bimodal pattern, in our case with a reduction in presence and abundance in the central hours of the day, has also already been observed in some other studies in different environments for many brachyceran flies (the group to which most of the A. brevis dipteran flower visitors belonged), and also for some bees, ants, and beetles [77,111–114]. However, climate conditions can influence this pattern [77], which might, therefore, potentially be affected by climate change. The lack of effect of quadratic time on diversity might suggest that the time influences the activity of arthropods, but it does not have a differential effect on the detected flower-visiting taxa. These considerations, although preliminary, could represent a starting point for assessing the variables that can impact the activity of Alpine early season flower-visiting communities.

In conclusion, this study contributes to our understanding of the composition and response to environmental variables of high-altitude Alpine flower-visiting arthropod communities in the early season. These communities can impact ecosystem function and stability not simply due to pollination but also because arthropods are part of complex biotic interactions that, if modified, can lead to secondary extinctions [115], with effects also later in the season [116]. This research also provides baseline data, collected using replicable and standardised methods, that can be useful for further studies on the effects of climate change at high altitudes, the impact of which on arthropods can be considerable but is still largely unclear and unknown [11,60,117].

Supplementary Materials: The following supporting information can be downloaded at: https://www.mdpi.com/article/10.3390/insects13040393/s1, Figure S1: Boxplots of the micrometeorological conditions recorded during the timed observations, Table S1: Taxonomists who identified the sampled arthropods and their affiliation, Table S2: Molecular identification through COI barcoding, Table S3: Flower-visiting arthropods sampled during the timed observations, Table S4: Flower-visiting arthropods sampled during the free observations, Table S5: Model performances, Table S6: Effect of micrometeorological and context variables on flying flower visitors. References [118–120] are cited in the supplementary materials.

Author Contributions: Conceptualisation, M.B., M.C. (Marco Caccianiga), M.G. and M.C. (Morena Casartelli); methodology, M.B. and E.E.; formal analysis, M.B., E.E. and M.F.; investigation, M.B., E.E., D.A., V.M., M.C. (Marco Caccianiga), M.G. and M.C. (Morena Casartelli); resources, M.C. (Marco Caccianiga), M.G. and M.C. (Morena Casartelli); data curation, M.B. and E.E.; writing—original draft preparation, M.B.; writing—review and editing, E.E., M.C. (Marco Caccianiga), M.G. and M.C. (Morena Casartelli); supervision, M.C. (Marco Caccianiga), M.G. and M.C. (Morena Casartelli); project administration, M.C. (Marco Caccianiga), M.G. and M.C. (Morena Casartelli); funding acquisition, M.C. (Marco Caccianiga), M.G. and M.C. (Morena Casartelli). All authors have read and agreed to the published version of the manuscript.

**Funding:** This research was partly funded by Parco delle Orobie Bergamasche (Deliberation n. 7, 6 February 2018) to M.G. and M.C. (Marco Caccianiga). The authors acknowledge support from the University of Milan through the APC initiative.

**Data Availability Statement:** The data presented in this study are available on request from the corresponding author.

Insects 2022, 13, 393 14 of 18

Acknowledgments: We are deeply grateful to the taxonomists (Gerhard Bächli, Marco Alberto Bologna, Andree Cappellari, Alice Casiraghi, Adriano Cazzuoli, Miloš Černý, Barbara Conti, Davide Dal Pos, Filippo Di Giovanni, Ronald Henry Lambert Disney, Pietro Paolo Fanciulli, Alex Gumovsky, Nicolas Pérez Hidalgo, Riccardo Jesu, Valeria Lencioni, Lidia Limonta, Matteo Montagna, Emilia Petrovna Nartshuk, Rinaldo Nicoli Aldini, Andrey Ozerov, Paolo Pantini, Massimo Plumari, Fabrizio Rigato, Jindřich Roháček, Davide Scaccini, Daniele Sommaggio, Željko Tomanović, Barbara Valle and Vladimir Žikić—Table S1) who kindly identified the arthropods. We thank Erica Dinatale, Luca Gianfranceschi, Federico Mangili, Alessio Minici, Irene Monti, Nora Noseda, Stefano Pinferetti and Alice Zanzottera for field support. We acknowledge Sherryl Sundell for the professional English revision of the manuscript. Finally, we are thankful to Elisa Rodeghiero and Carlo Battista Mazzoleni, and to the human and wildlife inhabitants of the Lepontine and Orobic Alps for their hospitality. We hope this study can contribute to our understanding of the Alpine ecosystem, which should be respected and appreciated even in its smallest components. 'There is an art to finding your way in the lower regions by the memory of what you have seen when you were higher up. When you can no longer see, you can at least still know' (René Daumal, 1952—Mount Analogue).

Conflicts of Interest: The authors declare no conflict of interest.

### References

- 1. Thomas, C.D.; Cameron, A.; Green, R.E.; Bakkenes, M.; Beaumont, L.J.; Collingham, Y.C.; Erasmus, B.F.N.; de Siquera, M.F.; Grainger, A.; Hannah, L.; et al. Extinction risk from climate change. *Nature* **2004**, *427*, 145–148. [CrossRef] [PubMed]
- 2. Malcolm, J.R.; Liu, C.; Neilson, R.P.; Hansen, L.; Hannah, L. Global warming and extinctions of endemic species from biodiversity hotspots. *Conserv. Biol.* **2006**, *20*, 538–548. [CrossRef] [PubMed]
- 3. Bálint, M.; Domisch, S.; Engelhardt, C.H.M.; Haase, P.; Lehrian, S.; Sauer, J.; Theissinger, K.; Pauls, S.U.; Nowak, C. Cryptic biodiversity loss linked to global climate change. *Nat. Clim. Change* **2011**, *1*, 313–318. [CrossRef]
- 4. Urban, M.C. Accelerating extinction risk from climate change. Science 2015, 348, 571–573. [CrossRef] [PubMed]
- 5. Malhi, Y.; Franklin, J.; Seddon, N.; Solan, M.; Turner, M.G.; Field, C.B.; Knowlton, N. Climate change and ecosystems: Threats, opportunities and solutions. *Philos. Trans. R. Soc. B* **2020**, *375*, 20190104. [CrossRef]
- 6. Gottfried, M.; Pauli, H.; Futschik, A.; Akhalkatsi, M.; Barančok, P.; Alonso, J.L.B.; Coldea, G.; Dick, J.; Erschbamer, B.; Fernández Calzado, M.R.; et al. Continent-wide response of mountain vegetation to climate change. *Nat. Clim. Change* **2012**, *2*, 111–115. [CrossRef]
- 7. Seddon, A.W.; Macias-Fauria, M.; Long, P.R.; Benz, D.; Willis, K.J. Sensitivity of global terrestrial ecosystems to climate variability. *Nature* **2016**, *531*, 229–232. [CrossRef]
- 8. Rudgers, J.A.; Kivlin, S.N.; Whitney, K.D.; Price, M.V.; Waser, N.M.; Harte, J. Responses of high-altitude graminoids and soil fungi to 20 years of experimental warming. *Ecology* **2014**, *95*, 1918–1928. [CrossRef]
- 9. Morton, E.M.; Rafferty, N.E. Plant-pollinator interactions under climate change: The use of spatial and temporal transplants. *Appl. Plant Sci.* **2017**, *5*, 1600133. [CrossRef]
- 10. Shah, A.A.; Dillon, M.E.; Hotaling, S.; Woods, H.A. High elevation insect communities face shifting ecological and evolutionary landscapes. *Curr. Opin. Insect Sci.* **2020**, *41*, 1–6. [CrossRef]
- 11. Inouye, D.W. Effects of climate change on alpine plants and their pollinators. *Ann. N. Y. Acad. Sci.* **2020**, *1469*, 26–37. [CrossRef] [PubMed]
- 12. Adedoja, O.; Kehinde, T.; Samways, M.J. Asynchrony among insect pollinator groups and flowering plants with elevation. *Sci. Rep.* **2020**, *10*, 1–12. [CrossRef] [PubMed]
- 13. Ohler, L.M.; Lechleitner, M.; Junker, R.R. Microclimatic effects on alpine plant communities and flower-visitor interactions. *Sci. Rep.* **2020**, *10*, 1–9. [CrossRef] [PubMed]
- 14. Richman, S.K.; Levine, J.M.; Stefan, L.; Johnson, C.A. Asynchronous range shifts drive alpine plant-pollinator interactions and reduce plant fitness. *Glob. Change Biol.* **2020**, *26*, 3052–3064. [CrossRef] [PubMed]
- 15. Damien, M.; Tougeron, K. Prey–predator phenological mismatch under climate change. *Curr. Opin. Insect. Sci.* **2019**, *35*, 60–68. [CrossRef] [PubMed]
- 16. Baez, I.; Reitz, S.R.; Funderburk, J.E. Predation by Orius insidiosus (Heteroptera: Anthocoridae) on life stages and species of Frankliniella flower thrips (Thysanoptera: Thripidae) in pepper flowers. *Environ. Entomol.* **2004**, *33*, 662–670. [CrossRef]
- 17. Abbott, K.R. Bumblebees avoid flowers containing evidence of past predation events. Can. J. Zool. 2006, 84, 1240–1247. [CrossRef]
- 18. Vanbergen, A.J.; Jones, T.H.; Hails, R.S.; Watt, A.D.; Elston, D.A. Consequences for a host–parasitoid interaction of host-plant aggregation, isolation, and phenology. *Ecol. Entomol.* **2007**, 32, 419–427. [CrossRef]
- 19. Kehrli, P.; Bacher, S. Differential effects of flower feeding in insect host–parasitoid system. *Basic. Appl. Ecol.* **2008**, *9*, 709–717. [CrossRef]
- 20. Thies, C.; Steffan-Dewenter, I.; Tscharntke, T. Interannual landscape changes influence plant–herbivore–parasitoid interactions. *Agric. Ecosyst. Environ.* **2008**, 125, 266–268. [CrossRef]

Insects **2022**, 13, 393 15 of 18

21. Lucas-Barbosa, D.; Poelman, E.H.; Aartsma, Y.; Snoeren, T.A.; van Loon, J.J.; Dicke, M. Caught between parasitoids and predators—survival of a specialist herbivore on leaves and flowers of mustard plants. *J. Chem. Ecol.* **2014**, *40*, 621–631. [CrossRef] [PubMed]

- 22. Montgomery, G.A.; Dunn, R.R.; Fox, R.; Jongejans, E.; Leather, S.R.; Saunders, M.E.; Shortall, C.R.; Tingley, M.W.; Wagner, D.L. Is the insect apocalypse upon us? How to find out. *Biol. Conserv.* **2020**, *241*, 108327. [CrossRef]
- 23. Wagner, D.L. Insect declines in the Anthropocene. Annu. Rev. Entomol. 2020, 65, 457–480. [CrossRef] [PubMed]
- 24. Väre, H.; Lampinen, R.; Humphries, C.; Williams, P. Taxonomic diversity of vascular plants in the European alpine areas. In *Alpine Biodiversity in Europe*; Nagy, L., Grabherr, G., Körner, C., Thompson, D.B.A., Eds.; Springer: Berlin/Heidelberg, Germany, 2003; pp. 133–148. [CrossRef]
- 25. Schmitt, T. Biogeographical and evolutionary importance of the European high mountain systems. *Front. Zool.* **2009**, *6*, 9. [CrossRef]
- 26. Conti, L.; Schmidt-Kloiber, A.; Grenouillet, G.; Graf, W. A trait-based approach to assess the vulnerability of European aquatic insects to climate change. *Hydrobiologia* **2014**, 721, 297–315. [CrossRef]
- 27. Nieto, A.; Roberts, S.P.M.; Kemp, J.; Rasmont, P.; Kuhlmann, M.; García Criado, M.; Biesmeijer, J.C.; Bogusch, P.; Dathe, H.H.; De la Rúa, P.; et al. *European Red List of Bees*; Publication Office of the European Union: Luxembourg, 2014.
- 28. Tordoni, E.; Casolo, V.; Bacaro, G.; Martini, F.; Rossi, A.; Boscutti, F. Climate and landscape heterogeneity drive spatial pattern of endemic plant diversity within local hotspots in South–Eastern Alps. *Perspect. Plant Ecol. Evol. Syst.* **2020**, *43*, 125512. [CrossRef]
- 29. Menchetti, M.; Talavera, G.; Cini, A.; Salvati, V.; Dincă, V.; Platania, L.; Bonelli, S.; Balletto, E.; Vila, R.; Dapporto, L. Two ways to be endemic. Alps and Apennines are different functional refugia during climatic cycles. *Mol. Ecol.* **2021**, *30*, 1297–1310. [CrossRef]
- 30. Theurillat, J.P.; Guisan, A. Potential impact of climate change on vegetation in the European Alps: A review. *Clim. Change* **2001**, 50, 77–109. [CrossRef]
- 31. Dainese, M.; Kühn, I.; Bragazza, L. Alien plant species distribution in the European Alps: Influence of species' climatic requirements. *Biol. Invasions* **2014**, *16*, 815–831. [CrossRef]
- 32. Vitasse, Y.; Rebetez, M.; Filippa, G.; Cremonese, E.; Klein, G.; Rixen, C. 'Hearing' alpine plants growing after snowmelt: Ultrasonic snow sensors provide long-term series of alpine plant phenology. *Int. J. Biometeorol.* **2017**, *61*, 349–361. [CrossRef]
- 33. Ferré, C.; Caccianiga, M.; Zanzottera, M.; Comolli, R. Soil–plant interactions in a pasture of the Italian Alps. *J. Plant Interact.* **2020**, 15, 39–49. [CrossRef]
- 34. Pittarello, M.; Lonati, M.; Enri, S.R.; Lombardi, G. Environmental factors and management intensity affect in different ways plant diversity and pastoral value of alpine pastures. *Ecol. Indic.* **2020**, *115*, 106429. [CrossRef]
- 35. Körner, C. Alpine Plant Life: Functional Plant Ecology of High Mountain Ecosystems, 3rd ed.; Springer: Berlin/Heidelberg, Germany, 2021. [CrossRef]
- 36. Lefebvre, V.; Villemant, C.; Fontaine, C.; Daugeron, C. Altitudinal, temporal and trophic partitioning of flower-visitors in Alpine communities. *Sci. Rep.* **2018**, *8*, 4706. [CrossRef]
- 37. Zoller, H.; Lenzin, H.; Erhardt, A. Pollination and breeding system of Eritrichium nanum (Boraginaceae). *Plant Syst. Evol.* **2002**, 233, 1–14. [CrossRef]
- 38. Rossi, M.; Fisogni, A.; Nepi, M.; Quaranta, M.; Galloni, M. Bouncy versus idles: On the different role of pollinators in the generalist *Gentiana lutea* L. *Flora* **2014**, 209, 164–171. [CrossRef]
- 39. Benadi, G.; Hovestadt, T.; Poethke, H.J.; Blüthgen, N. Specialization and phenological synchrony of plant-pollinator interactions along an altitudinal gradient. *J. Anim. Ecol.* **2014**, *83*, 639–650. [CrossRef]
- 40. Lefebvre, V.; Fontaine, C.; Villemant, C.; Daugeron, C. Are empidine dance flies major flower visitors in alpine environments? A case study in the Alps, France. *Biol. Lett.* **2014**, *10*, 20140742. [CrossRef]
- 41. Losapio, G.; Gobbi, M.; Marano, G.; Avesani, D.; Boracchi, P.; Compostella, C.; Pavesi, M.; Schöb, C.; Seppi, R.; Sommaggio, D.; et al. Feedback effects between plant and flower-visiting insect communities along a primary succession gradient. *Arthropod Plant Interact.* **2016**, *10*, 485–495. [CrossRef]
- 42. Wagner, J.; Lechleitner, M.; Hosp, D. Pollen limitation is not the rule in nival plants: A study from the European Central Alps. *Am. J. Bot.* **2016**, *103*, 375–387. [CrossRef]
- 43. Gobbi, M.; Avesani, D.; Parolo, G.; Scupola, A.; Zanetti, A.; Bonomi, C. Flower-visiting insects observed on the critically endangered alpine plant species *Callianthemum kernerianum* Freyn ex A. Kerner (Ranunculaceae). *J. Insect Biodivers.* **2017**, *5*, 1–4. [CrossRef]
- 44. Lefebvre, V.; Daugeron, C.; Villemant, C.; Fontaine, C. Empidine dance flies pollinate the woodland geranium as effectively as bees. *Biol. Lett.* **2019**, *15*, 20190230. [CrossRef] [PubMed]
- 45. Bonelli, M.; Melotto, A.; Minici, A.; Eustacchio, E.; Gianfranceschi, L.; Gobbi, M.; Casartelli, M.; Caccianiga, M. Manual Sampling and Video Observations: An Integrated Approach to Studying Flower-Visiting Arthropods in High-Mountain Environments. *Insects* 2020, 11, 881. [CrossRef] [PubMed]
- 46. Fischer, A.; Blaschke, M.; Bässler, C. Altitudinal gradients in biodiversity research: The state of the art and future perspectives under climate change aspects. *Waldökol. Landsch. Forsch. Nat. Schutz.* **2011**, *11*, 35–47.
- 47. Harry, I.; Höfer, H.; Schielzeth, H.; Assmann, T. Protected habitats of Natura 2000 do not coincide with important diversity hotspots of arthropods in mountain grasslands. *Insect Conserv. Divers.* **2019**, *12*, 329–338. [CrossRef]

Insects 2022, 13, 393 16 of 18

48. Mora, C.; Tittensor, D.P.; Adl, S.; Simpson, A.G.; Worm, B. How many species are there on Earth and in the ocean? *PLoS Biol.* **2011**, 9, e1001127. [CrossRef]

- 49. Stork, N.E. How many species of insects and other terrestrial arthropods are there on Earth? *Annu. Rev. Entomol.* **2018**, *63*, 31–45. [CrossRef]
- 50. Seastedt, T.R.; Crossley, D.A. The influence of arthropods on ecosystems. BioScience 1984, 34, 157–161. [CrossRef]
- 51. Fontaine, C.; Dajoz, I.; Meriguet, J.; Loreau, M. Functional diversity of plant–pollinator interaction webs enhances the persistence of plant communities. *PLoS Biol.* **2006**, *4*, e1. [CrossRef]
- 52. Losey, J.E.; Vaughan, M. The economic value of ecological services provided by insects. BioScience 2006, 56, 311–323. [CrossRef]
- 53. Klein, A.M.; Vaissiere, B.E.; Cane, J.H.; Steffan-Dewenter, I.; Cunningham, S.A.; Kremen, C.; Tscharntke, T. Importance of pollinators in changing landscapes for world crops. *Proc. Royal Soc. B* **2007**, 274, 303–313. [CrossRef]
- 54. Weisser, W.W.; Siemann, E. The various effects of insects on ecosystem functioning. In *Insects and Ecosystem Function*; Weisser, W.W., Siemann, E., Eds.; Springer: Berlin/Heidelberg, Germany, 2008; pp. 3–24. [CrossRef]
- 55. Ollerton, J.; Winfree, R.; Tarrant, S. How many flowering plants are pollinated by animals? Oikos 2011, 120, 321–326. [CrossRef]
- 56. Yang, L.H.; Gratton, C. Insects as drivers of ecosystem processes. Curr. Opin. Insect Sci. 2014, 2, 26–32. [CrossRef] [PubMed]
- 57. Bergman, P.; Molau, U.; Holmgren, B. Micrometeorological impacts on insect activity and plant reproductive success in an alpine environment, Swedish Lapland. *Arctic Alpine Res.* **1996**, *28*, 196–202. [CrossRef]
- 58. Goodwin, E.K.; Rader, R.; Encinas-Viso, F.; Saunders, M.E. Weather Conditions Affect the Visitation Frequency, Richness and Detectability of Insect Flower Visitors in the Australian Alpine Zone. *Environ. Entomol.* **2021**, *50*, 348–358. [CrossRef] [PubMed]
- 59. Battisti, A.; Stastny, M.; Netherer, S.; Robinet, C.; Schopf, A.; Roques, A.; Larsson, S. Expansion of geographic range in the pine processionary moth caused by increased winter temperatures. *Ecol. Appl.* **2005**, *15*, 2084–2096. [CrossRef]
- 60. Halsch, C.A.; Shapiro, A.M.; Fordyce, J.A.; Nice, C.C.; Thorne, J.H.; Waetjen, D.P.; Forister, M.L. Insects and recent climate change. *Proc. Natl. Acad. Sci. USA* **2021**, *118*, e2002543117. [CrossRef]
- 61. Mangili, F.; Tampucci, D.; Caccianiga, M. Schede per una Lista Rossa della Flora vascolare e crittogamica Italiana: *Androsace brevis* (Hegetschw.) Ces. *Inf. Bot. Ital.* **2014**, *46*, 97–100.
- 62. Rafferty, N.E.; Bertelsen, C.D.; Bronstein, J.L. Later flowering is associated with a compressed flowering season and reduced reproductive output in an early season floral resource. *Oikos* **2016**, *125*, 821–828. [CrossRef]
- 63. Kudo, G.; Cooper, E.J. When spring ephemerals fail to meet pollinators: Mechanism of phenological mismatch and its impact on plant reproduction. *Proc. Royal Soc. B* **2019**, *286*, 20190573. [CrossRef]
- 64. Ettinger, A.K.; Buonaiuto, D.M.; Chamberlain, C.J.; Morales-Castilla, I.; Wolkovich, E.M. Spatial and temporal shifts in photoperiod with climate change. *New Phytol.* **2021**, 230, 462–474. [CrossRef]
- 65. European Environment Agency. Biogeographical Regions in Europe. Available online: https://www.eea.europa.eu/data-and-maps/figures/biogeographical-regions-in-europe-2 (accessed on 10 February 2021).
- 66. Kottek, M.; Grieser, J.; Beck, C.; Rudolf, B.; Rubel, F. World map of the Köppen-Geiger climate classification updated. *Meteorol. Zeitschrift* **2006**, *15*, 259–263. [CrossRef]
- 67. Gibson, R.H.; Knott, B.; Eberlein, T.; Memmott, J. Sampling method influences the structure of plant–pollinator networks. *Oikos* **2011**, *120*, 822–831. [CrossRef]
- 68. Doyle, J.J.; Doyle, J.L. A rapid DNA isolation procedure for small quantities of fresh leaf tissue. Phytochem Bull. 1987, 19, 11–15.
- 69. Bonelli, M.; Messinetti, S.; Spreafico, F. New insights on *Troglophilus* (Orthoptera Rhaphidophoridae) species distribution in the westernmost area of their main range (Northern Italy). *Bull. Insectol.* **2019**, 72, 103–114.
- R Core Team. R: A Language and Environment for Statistical Computing; R Foundation for Statistical Computing: Vienna, Austria, 2021.
- 71. Breheny, P.; Burchett, W. Visualization of regression models using visreg. R J. 2017, 9, 56–71. [CrossRef]
- 72. Lüdecke, D.; Ben-Shachar, M.S.; Patil, I.; Waggoner, P.; Makowski, D. Performance: An R package for assessment, comparison and testing of statistical models. *Int. J. Open Source Softw. Process.* **2021**, *6*, 3139. [CrossRef]
- 73. Capinera, J.L. Encyclopedia of Entomology; Springer: Berlin/Heidelberg, Germany, 2008.
- 74. Pont, A.C. Observations on anthophilous Muscidae and other Diptera (Insecta) in Abisko National Park, Sweden. *J. Natl. Hist.* **1993**, 27, 631–643. [CrossRef]
- 75. Wäckers, F.L.; Romeis, J.; van Rijn, P. Nectar and pollen feeding by insect herbivores and implications for multitrophic interactions. *Annu. Rev. Entomol.* **2007**, *52*, 301–323. [CrossRef]
- 76. Woodcock, T.S.; Larson, B.M.; Kevan, P.G.; Inouye, D.W.; Lunau, K. Flies and flowers II: Floral attractants and rewards. *J. Pollinat. Ecol.* **2014**, 12, 63–94. [CrossRef]
- 77. Inouye, D.W.; Larson, B.M.; Ssymank, A.; Kevan, P.G. Flies and flowers III: Ecology of foraging and pollination. *J. Pollinat. Ecol.* **2015**, *16*, 115–133. [CrossRef]
- 78. Strathdee, A.T.; Bale, J.S. Life on the edge: Insect ecology in arctic environments. *Annu. Rev. Entomol.* 1998, 43, 85–106. [CrossRef] [PubMed]
- 79. Roháček, J. Sphaeroceridae (Diptera) in burrows of rabbit and fox in central Bohemia (Czech Republic), with description of a new species of *Minilimosina* Roháček. *Entomol. Fenn.* **2019**, *30*, 97–113. [CrossRef]
- 80. Roháček, J.; Department of Entomology, Silesian Museum, Opava, Czech Republic. Personal communication, 2020.

Insects 2022, 13, 393 17 of 18

81. Schiestl, F.P.; Glaser, F. Specific ant-pollination in an alpine orchid and the role of floral scent in attracting pollinating ants. *Alp. Bot.* **2012**, *122*, 1–9. [CrossRef]

- 82. Lebas, C.; Galkowski, C.; Blatrix, R.; Wegnez, P. Guida alle Formiche d'Europa; Ricca Editore: Rome, Italy, 2019.
- 83. Guariento, E.; Martini, J.; Fiedler, K. Bait visitation by *Formica lemani* (Hymenoptera: Fomicidae) indicates shortage of carbohydrates in alpine grasslands. *Eur. J. Entomol.* **2018**, *115*, 217–222. [CrossRef]
- 84. Guariento, E.; Rabl, D.; Ballini, S.; Fiedler, K. Wood ants (Formicidae, Insecta) at the alpine tree–line ecotone: Negative and positive associations with other arthropods. *Gredleriana* **2018**, *18*, 103–120.
- 85. Jervis, M.A.; Kidd, N.A.C.; Fitton, M.G.; Huddleston, T.; Dawah, H.A. Flower-visiting by hymenopteran parasitoids. *J. Nat. Hist.* **1993**, 27, 67–105. [CrossRef]
- 86. Zemenick, A.T.; Kula, R.R.; Russo, L.; Tooker, J. A network approach reveals parasitoid wasps to be generalized nectar foragers. *Arthropod-Plant Interact.* **2019**, *13*, 239–251. [CrossRef]
- 87. Žikić, V.; Lazarević, M.; Milošević, D. Host range patterning of parasitoid wasps Aphidiinae (Hymenoptera: Braconidae). *Zool. Anz.* **2017**, *268*, 75–83. [CrossRef]
- 88. Gobbi, M.; Isaia, M.; De Bernardi, F. Arthropod colonisation of a debris-covered glacier. Holocene 2011, 21, 343–349. [CrossRef]
- 89. Kirk, W.D.J. Pollen-feeding in thrips (Insecta: Thysanoptera). J. Zool. 1984, 204, 107–117. [CrossRef]
- 90. Kirk, W.D. Aggregation and mating of thrips in flowers of Calystegia sepium. Ecol. Entomol. 1985, 10, 433-440. [CrossRef]
- 91. McFarlane, D.J.; Rafter, M.A.; Booth, D.T.; Walter, G.H. Behavioral responses of a tiny insect, the flower thrips *Frankliniella schultzei* Trybom (Thysanoptera, Thripidae), to atmospheric pressure change. *J. Insect. Behav.* **2015**, 28, 473–481. [CrossRef]
- 92. Vaello, T.; Pineda, A.; Marcos-García, M. Role of thrips omnivory and their aggregation pheromone on multitrophic interactions between sweet pepper plants, aphids, and hoverflies. *Front. Ecol. Evol.* **2019**, *6*, 240. [CrossRef]
- 93. Müller, H. The fertilisers of alpine flowers. *Nature* **1880**, *21*, 275. [CrossRef]
- 94. Sieber, Y.; Holderegger, R.; Waser, N.M.; Thomas, V.F.; Braun, S.; Erhardt, A.; Reyer, H.U.; Wirth, L.R. Do alpine plants facilitate each other's pollination? Experiments at a small spatial scale. *Acta Oecol.* **2011**, *37*, 369–374. [CrossRef]
- 95. McCabe, L.M.; Cobb, N.S. From Bees to Flies: Global Shift in Pollinator Communities Along Elevation Gradients. *Front. Ecol. Evol.* **2021**, *8*, 518. [CrossRef]
- 96. Bezzi, M. Studi sulla Ditterofauna nivale delle Alpi italiane. Mem. Soc. Entomol. Ital. 1918, 9, 1-164.
- 97. Orford, K.A.; Vaughan, I.P.; Memmott, J. The forgotten flies: The importance of non-syrphid Diptera as pollinators. *Proc. R. Soc. B* **2015**, 282, 20142934. [CrossRef]
- 98. Tougeron, K.; Brodeur, J.; Le Lann, C.; van Baaren, J. How climate change affects the seasonal ecology of insect parasitoids. *Ecol. Entomol.* **2020**, 45, 167–181. [CrossRef]
- 99. Scaven, V.L.; Rafferty, N.E. Physiological effects of climate warming on flowering plants and insect pollinators and potential consequences for their interactions. *Curr. Zool.* **2013**, *59*, 418–426. [CrossRef] [PubMed]
- 100. Lundberg, H. Effects of weather on foraging-flights of bumblebees (Hymenoptera, Apidae) in a subalpine/alpine area. *Ecography* **1980**, *3*, 104–110. [CrossRef]
- 101. Totland, Ø. Influence of climate, time of day and season, and flower density on insect flower visitation in alpine Norway. *Arctic Alpine Res.* **1994**, 26, 66–71. [CrossRef]
- 102. Vicens, N.; Bosch, J. Weather-dependent pollinator activity in an apple orchard, with special reference to *Osmia cornuta* and *Apis mellifera* (Hymenoptera: Megachilidae and Apidae). *Environ. Entomol.* **2000**, 29, 413–420. [CrossRef]
- 103. Wikström, L.; Milberg, P.; Bergman, K.O. Monitoring of butterflies in semi-natural grasslands: Diurnal variation and weather effects. *J. Insect Conserv.* **2009**, *13*, 203–211. [CrossRef]
- 104. Polatto, L.P.; Chaud-Netto, J.; Alves-Junior, V.V. Influence of abiotic factors and floral resource availability on daily foraging activity of bees. *J. Insect Behav.* **2014**, 27, 593–612. [CrossRef]
- 105. Hennessy, G.; Harris, C.; Pirot, L.; Lefter, A.; Goulson, D.; Ratnieks, F.L. Wind slows play: Increasing wind speed reduces flower visiting rate in honey bees. *Anim. Behav.* **2021**, *178*, 87–93. [CrossRef]
- 106. Horák, J.; Rada, P.; Lettenmaier, L.; Andreas, M.; Bogusch, P.; Jaworski, T. Importance of meteorological and land use parameters for insect diversity in agricultural landscapes. *Sci. Total Environ.* **2021**, 791, 148159. [CrossRef]
- 107. Ohashi, K.; Yahara, T. Effects of variation in flower number on pollinator visits in *Cirsium purpuratum* (Asteraceae). *Am. J. B* **1998**, 85, 219–224. [CrossRef]
- 108. Akter, A.; Biella, P.; Klecka, J. Effects of small-scale clustering of flowers on pollinator foraging behaviour and flower visitation rate. *PLoS ONE* **2017**, *12*, e0187976. [CrossRef]
- 109. Kuppler, J.; Wieland, J.; Junker, R.R.; Ayasse, M. Drought-induced reduction in flower size and abundance correlates with reduced flower visits by bumble bees. *AoB Plants* **2021**, *13*, plab001. [CrossRef]
- 110. Cherry, M.J.; Barton, B.T. Effects of wind on predator-prey interactions. Food Webs 2017, 13, 92–97. [CrossRef]
- 111. MacKay, W.P.; MacKay, E.E. Diurnal foraging patterns of *Pogonomyrmex* harvester ants (Hymenoptera: Formicidae). *Southwest. Nat.* **1989**, 34, 213–218. [CrossRef]
- 112. Herrera, C.M. Daily patterns of pollinator activity, differential pollinating effectiveness, and floral resource availability, in a summer-flowering Mediterranean shrub. *Oikos* **1990**, *58*, 277–288. [CrossRef]
- 113. Balducci, M.G.; Van der Niet, T.; Johnson, S.D. Diel scent and nectar rhythms of an African orchid in relation to bimodal activity patterns of hawkmoth pollinators. *Ann. Bot.* **2020**, *126*, 1155–1164. [CrossRef] [PubMed]

Insects **2022**, 13, 393

114. Xu, X.; Ren, Z.X.; Trunschke, J.; Kuppler, J.; Zhao, Y.H.; Knop, E.; Wang, H. Bimodal activity of diurnal flower visitation at high elevation. *Ecol. Evol.* **2021**, *11*, 13487–13500. [CrossRef]

- 115. Kehoe, R.; Frago, E.; Sanders, D. Cascading extinctions as a hidden driver of insect decline. *Ecol. Entomol.* **2021**, *46*, 743–756. [CrossRef]
- 116. Guzman, L.M.; Chamberlain, S.A.; Elle, E. Network robustness and structure depend on the phenological characteristics of plants and pollinators. *Ecol. Evol.* **2021**, *11*, 13321–13334. [CrossRef]
- 117. Kellermann, V.; van Heerwaarden, B. Terrestrial insects and climate change: Adaptive responses in key traits. *Physiol. Entomol.* **2019**, *44*, 99–115. [CrossRef]
- 118. Ye, J.; Coulouris, G.; Zaretskaya, I.; Cutcutache, I.; Rozen, S.; Madden, T.L. Primer-BLAST: A tool to design target-specific primers for polymerase chain reaction. *BMC Bioinform.* **2011**, *13*, 134. [CrossRef]
- 119. Folmer, O.; Black, M.; Hoeh, W.; Lutz, R.; Vrijenhoek, R. DNA primers for amplification of mitochondrial cytochrome coxidase subunit I from diverse metazoan invertebrates. *Mol. Marine Biol. Biotechnol.* **1994**, *3*, 294–299.
- 120. De Jong, Y.; Verbeek, M.; Michelsen, V.; de Place Bjørn, P.; Los, W.; Steeman, F.; Bailly, N.; Basire, C.; Chylarecki, P.; Stloukal, E. Fauna European animal species on the web. *Biodivers. Data J.* **2014**, 2, e4034. [CrossRef] [PubMed]