



pubs.acs.org/IECR Article

Effect of Metal Cocatalysts and Operating Conditions on the Product Distribution and the Productivity of the CO₂ Photoreduction

Francesco Conte, Alberto Villa, Laura Prati, Carlo Pirola, Simona Bennici, Gianguido Ramis,* and Ilenia Rossetti*



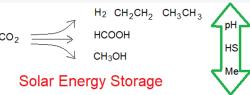
Cite This: Ind. Eng. Chem. Res. 2022, 61, 2963-2972



ACCESS |

Metrics & More

Article Recommendations



ABSTRACT: The CO₂ photoreduction is a promising way to convert one of the most abundant greenhouse gases to valuable chemicals. The photoreduction in the liquid phase is limited by the low solubility of CO₂ in water, but this point is overcome here by using an innovative photoreactor, which allows one to work up to pressures of 20 bar, improving the overall productivity. The photoreduction was performed in the presence of Na₂SO₃ and using in primis commercial titanium dioxide (P25) and a set of titania catalysts functionalized by surface deposition of either monometallic or bimetallic cocatalysts. The

gaseous products were hydrogen and traces of CO, while, in the liquid phase, formic acid/formate, formaldehyde and methanol were quantitatively detected. The pH was observed to shift the products distribution. A neutral environment led mainly to hydrogen and methanol, while, at pH 14, formate was the most abundant compound. The trend for monometallic cocatalysts showed enhanced productivity when using noble metals (i.e., gold and platinum). In order to limit the cost of the catalytic material, bimetallic cocatalysts were explored, adding titania with Au+Ag or Au+Pt. This may open to the possibility of performing the reaction with a smaller amount of the most expensive metals. In the end, we have expressed some conclusions on the cost of the photocatalysts here employed, to support the overall feasibility assessment of the process.

1. INTRODUCTION

Warnings on climate change are unequivocal, and since the 1950s, many of the observed phenomena are unprecedented over decades to millennia leading to a globally averaged warming of 0.85 °C over the period 1880-2012, as explained in the fifth assessment report of IPCC. Among the effects described there, one can mention the following: higher frequency of extreme climate events, glacier shrinkage, sealevel increase, drought with related fires, and oceans acidification. Equally unequivocal is the human contribution to the phenomenon, as a consequence of greenhouse gases emissions. In particular, the atmospheric concentration of carbon dioxide, methane, and nitrous oxide has increased to levels unprecedented in at least the last 800 000 years. CO₂ concentration has increased by 40% since preindustrial times, primarily from fossil fuel emissions and secondarily from net land use change emissions. Limiting CO₂ levels is important not only to reduce emissions by decreasing the use of fossil fuels, but also to adopt strategies to remove CO₂ using the approach of carbon capture and sequestration (CCS) from point sources.² CCS has some drawbacks,³ such as the risk of leakage, energy consumption during compression and transportation, and null direct economical return.

A smarter alternative to the storage of CO₂ is to use CO₂, either directly (e.g., as a solvent, working fluid, or heat transfer fluid) or as a reagent (to convert it to new/regenerated

products). The latter option is harder than the use of CO₂ itself, since carbon dioxide is a very stable compound and it requires harsh conditions (both high temperature and pressure) to be converted to useful chemicals, but undoubtedly better, since it converts a waste to a resource in a fully circular wav.

Unconventional strategies must be then adopted to make CO₂ conversion feasible. Several studies on CO₂ photoreduction have already been performed.4-6 They usually consist of the use of a photocatalyst that allows CO2 to react under milder conditions than those needed through thermocatalytic activation. These methods represent a valid green and sustainable alternative, especially when using sunlight as a photon source and water as a solvent, electron donor, and proton supplier. One of the most studied photocatalysts is TiO2, both in the rutile and anatase form. Titanium dioxide is a semiconductor, which has the great advantage of being resistant to photocorrosion, nontoxic, and

Received: June 29, 2021 Revised: January 15, 2022 Accepted: January 21, 2022 Published: February 18, 2022





Table 1. Catalyst Recipes for Wet Impregnation Technique^a

precursor	gold(III) chloride (purity, >99.99%)	platinum acetylacetonate (purity, >99.0%)	copper(II) acetate monohydrate (purity, >97%)	silver nitrate (purity, >97%)	
metal loading (mol %)	0.2	0.1	0.2	0.1	
mass ratio (mg/g_{TiO_2})	3.44	10.15	4.69	13.15	
heating ramp (°C/min)	5	5	5	5	
reduction temperature (°C)	700	700	500	150	
reduction time (min)	180	180	180	180	
^a Precursors provided by Sigma—Aldrich.					

inexpensive. Moreover, its production and recyclability are well-established. 8

Unfortunately, the reaction has some criticisms, which limit its applicability at the point that currently no fully feasible solution exists. ^{9,10} Some key points are listed below:

- (1) Solar light harvesting must be improved. TiO₂ has a bad gap between 3.2 eV (anatase) and 3.05 eV (rutile), which allows photons to be absorbed from the ultraviolet region, only a minor fraction of the solar spectrum.
- (2) The charge recombination ratio must be reduced. The semiconductor can effectively promote a reaction if generated electrons and holes survive enough times to reach the surface of the catalyst and react with the adsorbed reactants.
- (3) The CO₂ solubility in the working solvent must be enhanced.¹¹ Generally, water is used (inexpensive and green solvent) but limited CO₂ solubility limits the reaction rate; increasing the pressure could allow enhanced solubility and surface adsorption with consequent higher productivity.

In this work, the first two issues were addressed by deposition of metallic (Cu, Ag, Au, Pt) $^{12-14}$ cocatalysts over the TiO₂ surface, while the third one is strictly related to the reaction conditions, such as pressure and pH. Generally, metal particles form an electrical connection with TiO₂ and may trap photogenerated electrons in case of a Fermi level placed above the one of the semiconductors (Schottky barrier). The holes accumulate on the catalyst. Moreover, working in the presence of a hole scavenger (HS), either organic or inorganic, prevents the accumulation of holes, reducing the ratio of recombination and increasing the productivity. 10,16,17

The answer to issue 3 is increasing the operating pressure to improve the solubility of CO_2 in water. All the reactions were thus performed with an innovative photoreactor, $^{9,18-20}$ which allows one to work at pressures up to 20 bar. In this work, the results of CO_2 photoreduction tests with a wide range of titania-based catalysts, including monometallic and bimetallic promoted samples, are reported. The effect of the reaction parameters (i.e., pressure, HS conversion, and pH) was explored as well.

2. EXPERIMENTAL SECTION

2.1. Materials Preparation. P25 is a commercial nanometric titanium oxide supplied by Evonik.

Au 0.1, 0.2, and 0.5 wt %/P25, prepared via a deposition—precipitation (dp) technique in very dispersed form, according to a recipe reported elsewhere, ¹⁹ were tested in our preliminary investigations, demonstrating the highest activity for this reaction for 0.2–0.5 wt % (corresponding to 0.055–0.15 mol %). ¹⁹

Au 0.2 mol %/P25wi (where wi denotes= wet impregnation, to distinguish this Au-loaded samples from those prepared by dp), Cu 0.2 mol %/P25 and Pt 0.1 mol %/P25 were prepared by wet impregnation. Shortly, the desired amount of titania and metal precursor (see Table 1) is added to a round flask and covered with distilled water. A suspension is formed through stirring (2 h) and then the solvent is removed via evaporation under reduced pressure. The resulting powder is collected and dried overnight into an oven (105 °C) and then reduced to metallic form in a tubular oven under hydrogen flux at temperatures specified in Table 1 and selected after a preliminary temperature-programmed reduction (TPR) experiment. The temperature was set according to the temperature of reduction and accounted also for a partial titania reduction through formation of oxygen vacancies.

Bimetallic alloys were also used as cocatalysts. Au_xAg_y 1 wt %/P25 and Au_xPt_v 1 wt %/P25 were prepared through colloidal-immobilization synthesis. In the first case, 400 mL of distilled water AgCl (10 mg Ag/mL) (Fisher Scientific), HAuCl₄ (10 mg/mL) water solution, and 0.10 mL of a water solution of poly(vinyl alcohol) 87%-90% hydrolyzed (PVA) (1 wt %) were added to a flask under vigorous stirring. Then, 10 mL of NaBH₄ 0.1 M solution was added to the flask (NaBH₄/metal = 4 mol/mol metal). The resulting colloidal solution was maintained under vigorous stirring for 10 min to stabilize the nanoparticles formed during the reduction process. After that, P25 (0.99 g) and 0.5 mL of sulfuric acid (98%, Sigma-Aldrich) were added dropwise and stirred for 1 h to allow complete immobilization of metal nanoparticles on the solid support. The catalyst was then filtered under vacuum and washed with distilled water. The resulting powder was dried in an oven at 105 °C for 4 h. The procedure followed for AuxPt_v 1 wt %/P25 was analogous, but a NaBH₄/metal ratio of 8 is used and no sulfuric acid was added.

2.2. Materials Characterization. X-ray diffraction (XRD) analyses were performed by the Rigaku D III-MAX horizontal-scan powder diffractometer (Tokyo, Japan) using Cu K α radiation with a graphite monochromator on the diffracted beam.

 $\rm N_2$ adsorption and desorption isotherms of samples were collected with a Model ASAP2020 apparatus (Micromeritics, Norcross, GA, USA). The Brunauer–Emmett–Teller specific surface area (BET SSA) and pore volume have been calculated from $\rm N_2$ adsorption/desorption isotherms, collected at -196 °C for the samples previously outgassed at 150 °C for 4 h. Micropore volume was calculated according to the t-plot method.

Diffuse reflectance (DR) UV-vis spectra of samples were measured on a Cary 500 UV-vis NIR spectrophotometer (Varian Instruments, Santa Clara, CA, USA) in the range of 200–800 nm.

Table 2. Catalyst Properties, Obtained from N₂ Sorption Isotherms at −196 °C; XRD Diffractograms and Band Gap Calculation from DR UV-Vis Data Elaborated According to Tauc Plots

sample	P25	Au 0.2 wt % /P25 ²⁶	Au 0.2 mol %/ P25wi	Pt 0.1 mol %/ P25	Ag 0.1 mol %/ P25	Cu 0.2 mol %/ P25	Au ₈ Ag ₂ 1 wt %/ P25	Au ₂ Ag ₈ 1 wt %/ P25	Au ₆ Pt ₄ 1 wt %/ P25	Au ₂ Pt ₈ 1 wt %/ P25
phases (%)	A(78)+R(22)	A(78)+R(22)	A+R	A(87)+R(13)	A(70)+R(30)	A+R	A+R	A+R	A+R	A+R
BET surface area $(m^2 g^{-1})$	45	55	18	55	57	6	_	_	16	_
crystallite size (nm)	15	15	_	18 (A), 28 (R)	18 (A), 28 (R)	_	16 (A), 23 (R)	16 (A), 24 (R	19 (A), 29 (R)	17 (A), 25 (R)
total pore volume $(cm^3 g^{-1})$	0.11	0.27	0.11	0.024	0.36	0.05	-	-	0.20	_
t-plot micropore volume $(cm^3 g^{-1})$	0.012	0.005	0.0047	0.0038	0.0045	0.0031	-	-	0.0038	-
BJH adsorption pore width (nm)	22	31	89	10	29	9	-	_	58	-
band gap (eV)	3.41	3.17	2.87	3.11	3.07	2.71	2.88	2.96	2.85	-

Scanning electron microscopy (SEM) and energy-dispersive X-ray spectroscopy (EDS) have been performed on a Model JSM-7900F Schottky field emission scanning electron microscope (JEOL, Tokyo, Japan), by applying an accelerating potential of 20 kV.

X-ray photoelectron spectroscopy (XPS) was performed on a Model SES-2002 (VG SCIENTA) spectrometer (energy resolution of 0.4 eV).

2.3. Photoreactor and Testing Conditions. Photocatalytic activity tests were conducted using an innovative pressurized batch photoreactor, which has been described in detail elsewhere. 21,22 Briefly, it is a cylinder-shaped reactor surrounded by a jacket where water can circulate and equipped with a quartz window, which allows the introduction of a coaxial lamp. The reactor is designed to work under pressures up to 20 bar and temperatures up to 90 °C, thanks to a thermostatic system. Internal volumes of ca. 1.3 and 1.2 L of solution were used for each experiment, with ca. 0.1 L head space for gas accumulation and sampling. Catalyst dispersion is ensured by a magnetic stirrer set at 400 rpm and placed under the reactor. The photon source is a medium-pressure 125 W Hg vapor lamp made of two bulbs, which emits in the range of 254-364 nm. The measured average irradiance was 120 W/m^2 in the UVA range.

The optimal catalyst concentration and catalyst/HS ratio was found in a previous work. 16 Na₂SO₃ was used as hole scavenger and negligible CO₂ photoreduction has been observed without its addition. The catalyst and the HS have been loaded with distilled water. The solution was allowed to saturate with CO₂ at the desired pressure and room temperature for one night and the resulting pressure was taken as a reference. The reaction started when the reactor reached 80 $^{\circ}$ C (measured with a thermocouple) and the lamp was switched on. All of the reported results were collected after 24 h (if not specified otherwise) or 3–6 h irradiation, as specified, to limit gas-phase products and organics consumption in the liquid phase.

Starting composition and liquid products have been analyzed via the withdrawal of three samples of 10 mL of solution at the beginning and the end of the reaction. To analyze the liquid products, a high-performance liquid chromatography (HPLC) system (LC-4000 series, Jasco) equipped with the proper column (2000–0 BP-OA, Benson Polymeric), equipped with both UV (UV-4074, Jasco) and refractive index (RI-4030, Jasco) detectors, have been used.

Aqueous H₂SO₄ solution (1 mmol/L) was used as eluent. The gas products were collected in the headspace of the photoreactor and analyzed by a gas chromatograph (7820, Agilent, Palo Alto, CA, USA) equipped with a TCD detector with the proper set of configurations for the quantification of H₂, CH₄, and both polar and nonpolar light gases. The analyses of the liquid- and gas-phase products were revealed to be reproducible within a maximum error of 4%. Broader excursion was observed for the overall testing results, with average error of ca. 6.5%, maximum 10%. The issues for reproducibility are attributed to mixing of the catalyst, especially when very low amounts are used, and to the sampling, which induces a pressure variation in the reactor with possible loss of products and transient operation.

The hole scavenger conversion was determined by means of iodometric titration: a selected amount of sample was mixed with a precise amount of potassium iodate water solution, then potassium iodide and diluted hydrochloric acid were added in excess. This mixture led to the production of free iodine, which was then titrated with sodium thiosulfate.

3. RESULTS AND DISCUSSION

3.1. Materials Characterization. A summary of the main characterization results is reported in Table 2.

Commercial titanium dioxide (P25) and Au 0.2 wt %/P25 were widely characterized in a previous work. ¹⁶

The XRD patterns reported in Figure 1 illustrate no major changes of the phase composition due to the metal deposition and post treatment. In addition, no peaks associated with the metallic phase appeared, which is expected since the metal represents only a small fraction of the entire particle weight and is very well dispersed over the titania surface. The phase composition was calculated according to the intensity ratio between the most intense peak of both anatase and rutile. The former was the major phase and it was usually found with percentage between 70% and 87%. The crystallite size of the deposited photocatalyst was found to be slightly higher than the benchmark P25, up to 20% in the case of the anatase phase and with rutile crystals, on average, bigger than those of anatase. Similar results have been achieved in the case of bimetallic photocatalysts.

The N_2 adsorption/desorption isotherms were Type 2 with a very small hysteresis loop. Limited porosity was evident, mainly due to the agglomeration of nanoparticles. The BET

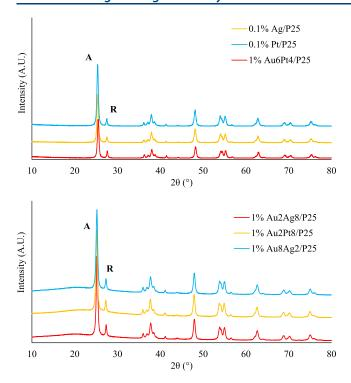


Figure 1. XRD spectra of some photocatalysts employed. "A" and "R" represent the anatase and rutile main reflections, respectively.

SSA and pore volumes were derived from the N_2 adsorption/desorption isotherms, exemplified in Figure 2. The results are

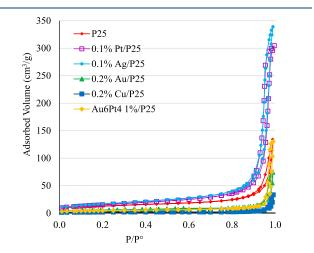


Figure 2. Nitrogen adsorption—desorption isotherms of selected metal-loaded photocatalyst, compared to the bare P25.

summarized in Table 2. Generally, catalysts obtained by wet impregnation did not show a significant reduction of the surface area, if compared to bare P25. P23 By contrast, it is likely that the relatively high temperature used for calcination have caused some sintering for Cu 0.2 mol %/P25 and Au 0.2 mol %/P25wi samples, which were characterized by a smaller surface area.

In addition, Table 2 illustrates that the porosity of the functionalized catalyst was lower than that of P25 and, once more, this may be caused by the reduction at high temperature: indeed, the Pt and Cu samples exhibited the greatest loss, in terms of pore volume.

The band-gap energy (E_g) of the catalysts was calculated according to the Tauc plot elaboration of DR-UV-vis spectra.²⁴ As we expected, band-gap calculations showed a significant reduction of the E_g for all of the metal-deposited catalyst, with respect to bare P25 ($E_g = 3.41 \text{ eV}$). The band gap of the semiconductor can be tuned for a given semiconductor by doping with cocatalysts. However, this is possible by incorporation of the heteroatom inside the crystal lattice, which is not expected under the current preparation conditions, which lead to surface deposition of the cocatalyst. The band gap in this case was mainly modified by the partial reduction of titania, occurring during activation in H2 at relatively high temperature and favored by the presence of the metal itself, which activates hydrogen more effectively, to reduce the oxide. We must stress that, in this work, E_g was not a strictly critical parameter, since the light source employed was an UV-type lamp able to excite the electrons of all the catalysts, but the future aim is to exploit directly sunlight so it may be interesting to test the materials with the lowest band gap, such as Cu 0.2 mol % ($E_{\rm g}$ = 2.71 eV). Therefore, the role of the metal was predominantly the sequestration of the photogenerated charges, rather than the modification of the optical properties.

XPS spectra were collected on some representative samples and reported in Figure 3. The spectra confirm the surface composition of the samples and the metallic oxidation state of both Pt and Au. This was true, irrespective of the deposition method.

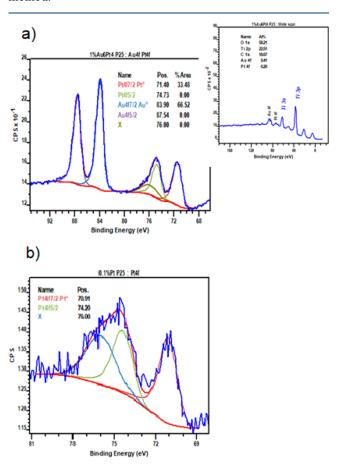


Figure 3. XPS spectra of samples (a) 0.1 mol % Pt and (b) 1 wt % (Au6Pt4).




Figure 4. (a) SEM micrograph and (b) EDS map of the 0.1 mol % Pt sample; (c) EDS map of sample 1 wt % (Au6Pt4).

The morphology of the samples was observed through SEM and the particle size of P25 (ca. 20 nm) was retained even after calcination at $700\,^{\circ}\text{C}$ (see, e.g., Figure 4a). EDS maps are reported for two representative monometallic and bimetallic samples, with similar results for the other catalysts. High surface dispersion of Pt was achieved notwithstanding the calcination at high temperature and results were similar to that obtained under milder conditions with the bimetallic Au/Pt samples (Figures 4b and 4c).

3.2. Photocatalytic Activity for the Reduction of CO₂. 3.2.1. Effect of pH. At first, a blank test was conducted in the absence of lamp irradiance. Being that the reaction is photocatalytic, we expected no products of reduction and the results confirmed the hypothesis.

The photoreduction involves multistep electron additions and various intermediates, depending on the type of photocatalysts used and reaction conditions. This complexity leads to a broad spectrum of products, e.g., CO, H₂, HCOOH, HCHO, CH₃OH, through a mechanism discussed previously.^{20,27,28}

The products distribution and the productivity has been determined at pH 7 and 14, with a catalyst concentration of 0.6 g/L and 0.85 g/L of HS over Au 0.2 wt %/P25. The results are reported in Figure 5. The overall CO_2 conversion increased at

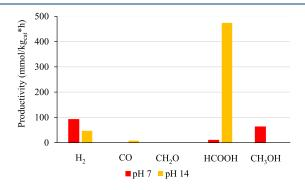


Figure 5. Effect of pH on product distribution and productivity, using Au 0.2 wt %/P25 at 18 bar, 0.6 g/L of catalyst, and 0.85 g/L of HS.

basic pH, with a shift from gaseous toward liquid products (mainly formate). A possible explanation of the enhanced productivity, independently from the type of products obtained, is that a basic solvent improves CO₂ solubility and leads to formation of CO₃²⁻ and HCO₃⁻, which may be subsequently reduced to formaldehyde or formate. Indeed, at pH 14, the main species present is carbonate, which is consecutively transformed to adsorbed CO as explained in ref 21. The following step is the formation of formaldehyde as an intermediate, as demonstrated in the same reference by the time evolution of the products. The fate of formaldehyde may

be a further reduction step to methanol or a back oxidation to formate. It was already reported that the back oxidation of HCHO to HCOOH is favored ad basic pH,²⁹ while the reduction of HCHO to methanol is easier at lower pH.30 Furthermore, the abundance of OH under basic conditions favors the formation of oxidril radicals through the use of photogenerated holes, which may improve the oxidation of formaldehyde to formate. In addition, the liquid products formed can act themselves as hole scavengers with production of CO2 and H2 when the sulfite is fully consumed, as previously described [see refs 16 and 27]. However, the hydrogen detected may also be the result of direct water splitting promoted by titania.³¹ However, this latter route proved ineffective without the initial activation of the reaction through the use of the sulfite and the accumulation of organic products in the liquid phase.

The best value of pH may be chosen looking at the value of the products formed and the energy stored into these compounds. Indeed, when working at pH 14, the energy content of the product, based on the heating value (HV), is greatly improved with respect to pH 7, since the formic acid has a lower HV than methanol, but this is counterbalanced by far by the increased productivity (Table 3). These results

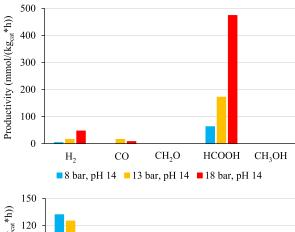
Table 3. Energy Stored into Products in the Case of Photoreaction Performed at Different pH (7 and 14)

	H_2	CH ₃ OH	НСООН	total	
LHV ^a (kJ/mol)	241.7	639.0	209.8	_	
HHV ^b (kJ/mol)	285.9	738.2	254.6	_	
energy stored (kJ/h) kg _{cat})					
pH 7 from LHV	22.2	40.3	2.1	64.6	
pH 14 from LHV	11.4	0	99.4	110.1	
pH 7 from HHV	26.3	46.5	2.5	75.3	
pH 14 from HHV	13.4	0	120.7	134.1	
^a LHV = lower heating value. ³² ^b HHV = higher heating value. ³²					

corresponded to a 0.012 and 0.022% efficiency if calculated with respect to lamp consumption for pH 7 and pH 14, respectively. Considering, instead, the measured irradiance, the efficiency increased 1 order of magnitude (0.22 or 0.40% at pH 7 and pH 14). It is clear that these results make sense only when free solar energy may be exploitable.

The economic value of the products will be analyzed deeply in section 3.2.4.

3.2.2. Effect of Pressure. Reviews on the effect of operating parameters on this reaction have highlighted the beneficial effect of temperature increase up to 80 °C and pressure higher than ambient, although very limited reports refer to significantly higher pressure. The data reported in Figure 6 were recorded at three different pressures (i.e., 8, 13, and 18



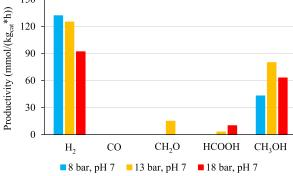


Figure 6. Effect of pressure on products distribution and productivity, using Au 0.2 wt %/P25 at 8, 13, and 18 bar at both neutral and basic pH. 0.6 g/L of catalyst and 0.85 g/L of HS.

bar; notice that, due to sampling mode, testing should be done with a pressurized reactor, P > 4 bar), with a catalyst concentration of 0.6 g/L and 0.85 g/L of HS. We found that the pressure of CO_2 mainly impacts the overall productivity when working at basic pH (14). This result is not surprising as the CO_2 solubility increases along with pressure, leading to a higher concentration of reactant in water, to a more favorable adsorption equilibrium and, therefore, to a higher availability of the reactant over the catalyst surface. The calculated molar fraction of CO_2 dissolved in water at 18 bar, 80 °C is ca. 0.3, ca. 0.21 at 13 bar, and ca. 0.11 at 8 bar. These values should be compared with ca. 0.03 under ambient conditions.

Negligible amounts of formaldehyde and methanol were detected at pH 14. By contrast, at neutral pH, we observed that the productivity overall decreased by ca. 1 order of magnitude, with respect to basic pH, with predominant productivity of methanol (vide supra). Despite the higher heating value of the latter, with respect to formic acid, the overall more limited productivity led to a lower stored energy than at pH 14.

Higher pressure has a negative effect on the productivity of products in the gas phase. Indeed, H_2 productivity decreased by ca. one-third when increasing the pressure from 8 to 18 bar. In contrast, as reported above, we observed a higher reduction to methanol, whose productivity was maximum at intermediate pressure.

In all cases, the increase of pressure significantly improved the productivity of formate and, to a lower extent, of $\rm H_2$ through consecutive photoreforming at pH 14. The competitive pathway to methanol and formaldehyde at pH 7 jeopardizes the product distribution. At low pressure, formic acid is completely converted to $\rm H_2$ and methanol, whereas higher overall productivity and some formic acid and formaldehyde are accumulated at higher pressure. The

maximum in methanol productivity at intermediate pressure has been already reported previously, e.g., in refs 33 and 35, and attributed to C–C coupling reactions at higher pressure.

Overall, operating at higher pressure allows one to increase the energy storage efficiency under basic pH conditions. Indeed, calculating the % of energy stored in the products, with respect to the average irradiance, one may calculate, at pH 14, a decreasing efficiency from 0.4 to 0.16 and 0.05% passing from 18 bar to 8 bar. At pH 7, instead, the operation at higher pressure is advantageous, but the more-complex product distribution jeopardizes the picture. The energy storage efficiency, with respect to available irradiance, was 0.24% at 18 bar, increasing at 0.3% at intermediate pressure and decreasing again at 8 bar (0.16%). The key in this case is the significant production of two high-energy products as $\rm H_2$ and $\rm CH_3OH$.

3.2.3. Effect of Cocatalysts. Cocatalysts, whose nominal composition and metallic surface state was confirmed by XPS, can exploit different actions, depending on their nature, the method of deposition, the precursor used, etc. An effective investigation on how some of these features may affect the performance for another photosynthetic process has been recently proposed³⁶ and highlights the complexity of the subject. Here, the objective is to find a material that can ensure a reasonable activity, rather than performing a detailed investigation on the effect of the cocatalysts proposed. Therefore, a phenomenological, rather than mechanistic description is proposed in the following.

Our research group found in a previous work that titania with 0.2-0.5 wt % of Au was effective for the photoreduction of CO₂. Although this compound was prepared via deposition precipitation (DP), which ensures a good control of the size of the nanoparticles, this technique, at the moment, is not suitable for producing more than few grams of catalyst. Therefore, we decided to prepare our catalysts via wet impregnation (WI), which is a rougher but more scalable method. Furthermore, we compared different metals as cocatalysts and, to do this, it was preferable to set the atomic ratio between the moles of metal and TiO2 instead of the weight percentage. The latter indeed is a better quantifier to assess the cost of the material, but different metals should be compared as for their promoting effect based on the molar ratio, with respect to the semiconductor. All the cocatalysts were confirmed with a surface composition similar to the nominal one; the metallic surface state was confirmed by XPS and uniform dispersion, irrespective of the deposition and reduction methods.

0.2 wt % Au/P25 is equal to a 0.08 mol % loading; thus, as a first attempt, it was tried to improve the performance by increasing the metal loading to 0.2 mol %. According to the graph of Figure 7, this led to a 20% increase of the hydrogen productivity (5 vs 4 mol/kg $_{\rm cat}$ h) whereas the formate production was not affected.

In order to use a metal that was less expensive, we switched to copper, which belongs to the same group as gold but is much less expensive, keeping the same molar loading. Unfortunately, the 0.2 mol % Cu/P25 showed performance similar to the unpromoted P25, if not worse when looking at the hydrogen productivity (-13%). Other noble metals were then employed such as silver and platinum. Regarding the former, an improvement of both H_2 and formate productivity was observed, with respect to P25; however, the performance was still below our benchmark 0.2 wt % Au/P25 (-16% H_2 and -32% HCOOH). Lastly, the performance of platinum was

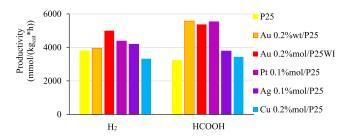


Figure 7. Effect of catalyst preparation and composition on products distribution and productivity at 8 bar, pH 14, 0.031~g/L of catalyst, and 1.67~g/L of HS.

quite comparable with the benchmark, despite a slightly lower hydrogen evolution.

The improvement given by gold can be ascribed to the strong electric fields created by the surface plasmonic resonance. This excites electron-hole pairs locally in titania and produces an extra number of photocatalytic reactions, which occurs at a rate several orders of magnitude higher than normal.³⁷ This effect is usually visible as absorption feature in the visible range (400-600 nm for Au and Ag nanoparticles), not strictly related to our experimental conditions, but strongly depends on the size and shape of the metal particles and on the dielectric constant of the medium at the interface. For instance, a blue shift is reported, decreasing the gold particle size and with a solvent.³⁸ In addition, metal deposition reduces the electron-holes recombination thanks to formation of a Schottky barrier improving the productivity. Similar considerations can be extended to platinum and silver, even if the latter has a smaller promoting effect. On the other hand, copper did not seem to add advantages, if compared to bare P25, although the Cu-promoted sample was characterized by a narrower band gap (Table 2), which may be an important parameter to promote the reaction through sunlight in perspective.

A systematic investigation on the effect of metal cocatalysts for TiO2 has been performed for a very similar application, i.e., photocatalytic water splitting.³⁶ The effect of various metals on structural, textural and optical properties has been considered. The main observed effect was the variation of the band gap, since the other properties were not significantly or systematically changed by the addition of the cocatalyst. However, the decrease of band gap observed was not in line with the scale of activity. By considering all the parameters, the authors observed that the activity trend fits correctly the work function of the metal, namely Pt (5.93 eV), Pd (5.60 eV), Cu (5.10 eV), Ru (4.71 eV), and Ag (4.26 eV). The H₂ increased with increasing metal work function due to slower rate of charge recombination. Pt was a better cocatalysts for TiO2 due to bigger work function and upward-bent band, that let the photogenerated electrons remain trapped in metal sites. Ag and Cu were less due to downward-bent band gaps that allow the electrons to move back to TiO₂ (faster charge recombination). Similar interpretation can be applied here.

As a last point, metal reduction was achieved in different ways, by chemical reduction when loading the metals by deposition precipitation or by reduction in H_2 when using impregnation. Different reduction temperatures (based on TPR analysis) have been used that may affect the properties of titania. However, the characterization did not show important structural modifications of titania. What is most important is the partial reduction of the titania, which may occur under

hydrogen atmosphere and be catalyzed by the metal itself. The different reduction method is due to the need of high dispersion at higher loading, unachievable by impregnation but only through sol colloidal deposition.

The next step was to combine the effect of different metals over the same catalyst. To do this, we selected the dp as the preparation method to guarantee intimate contact between the metals and high dispersion, adding to Au (0.2 wt %) a second metal, Pt or Ag (0.8 wt %). The results are reported in Figure 8. Looking at the performance of monometallic materials, we

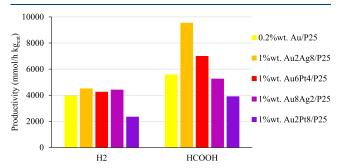


Figure 8. Effect of bimetallic catalyst on products distribution and productivity at 8 bar, pH 14, 0.031 g/L of catalyst, and 1.67 g/L of HS

expected to achieve better productivity using Au+Pt or possibly by further increasing the Au loading (0.8 wt %). In contrast, it was found that a relatively low loading of Au was enough to promote the reaction, without significant auxilium from the increase of Au loading or the addition of Pt. On the contrary, a synergistic effect between Au and Ag was achieved. Indeed, the best results were obtained with Au₂Ag₈ 1 wt %, since the formate production was doubled with respect to the benchmark, while the similar catalyst loaded with Pt instead of Ag showed a 30% reduction of the performance. All in all, while the H₂ productivity remained constant, the effect of the second cocatalyst varied remarkably the formate productivity. If the addition of a small amount of Ag (0.2%wt) did not overperform the benchmark activity, at the expenses of a considerable increase of the more expensive Au metal, the addition of Pt slightly enhanced the formate production rate.

In every case, a full conversion of the inorganic hole scavenger was achieved. Thus, HS concentration was increased in order to boost the conversion of CO_2 to formate. The test was performed with the most active photocatalyst, which is the 1% $\mathrm{Au}_2\mathrm{Ag}_8/\mathrm{P25}$, and by employing a higher amount of hole scavenger (i.e., 6 g/L). The results in terms of hydrogen production were encouraging, since a productivity of 20 000 mmol/h kg_{cat} was achieved while that of HCOOH reached 26 000 mmol/h kg_{cat}; however, we observed, once more, the full consumption of HS during the standard 24 h test, even by increasing the HS concentration.

The correlation between products distribution, reaction time, and the conversion of the HS has been already discussed in a previous work using bare ${\rm TiO_2~P25:}^{21}$ until the complete conversion of the sulfite (depending on its concentration and reaction time), only liquid-phase products have been obtained. Furthermore, a consecutive reaction pathway has been observed (depending on pH and visible only under neutral conditions) for the progressive conversion of formic acid to formaldehyde and methanol.

To further deepen this point, we have reduced the testing time with the most interesting 1% Au₂Ag₈/P25 catalyst. At pH 14 and a pressure of 18 bar, only HCOOH was obtained (9220 mmol/kg_{cat} h after 3 h of irradiation and 18 247 mmol/kg_{cat} h after 6 h), leading to 15.9% conversion of the HS after 3 h and 46.5% after 6 h, strongly overperforming all the previously reported results. The consumption of all the HS leads to the progressive conversion of the formed organic molecules, acting themselves as hole scavengers when the sulfite is no longer present.

3.2.4. Economic Considerations. Since our goal is to design a technology that is effective and sustainable, it is necessary to determine the catalyst with the best performance/price ratio, as well the optimal conditions that lead to the most valuable chemicals. Regarding the latter, it was found that it is a great undertaking to increase the HCOOH productivity by working at pH 14, since its selling value is ~0.5 €/kg for 85 wt % in water 32 (27 €/kmol) vs 0.3 €/kg for methanol 33 (>95 wt %, ca. 10 €/kmol) and 0.7 €/kg (0.7 €/kmol) for hydrogen. Indeed, the productivity of HCOOH at high pH is between 2-fold to 8-fold greater than that of methanol under neutral conditions, thus leading to a higher potential profit.

The value of the photocatalyst is important as well. Tables 4 and 5 summarize the raw costs that may be hypothesized for

Table 4. Costs of Catalysts Constituents^a

cost €/kg
230 €/kg
6.20 €/kg
560 €/kg
48 870 €/kg
29 770 €/kg
0.10 €/kWh
1.41 €/kmol
27.16 €/kmol

"Prices of metals obtained from official quotations of London Metal Exchange (updated Dec. 24, 2019). Cost of energy determined by Servizio Elettrico Nazionale S.p.A.³⁹.

each catalyst, based on its constituents price. This item is considered significant and variable, depending on the formulation, the selected metal, and its loading. The investment for the photoreactor is not computed at the moment, but it is considered equal independently of the catalyst; therefore, for comparative purposes, it is neglected. The relative revenues from selling formic acid and hydrogen, detected as only products under basic pH, were computed. No additional separation is foreseen at the moment besides the recovery of the gas and the liquid products, but again, the technology will be similar for all the different catalyst

formulations compared here. Similarly, the utilities and installation costs for compression will increase with increasing the operating pressure, except if using a CO_2 storage facility where the reactant is already compressed. Because of all these uncertainties, this aspect is not currently computed, leaving its estimation to the definition of a more precise case history.

At first, it is clearly visible that the most inexpensive functionalized catalyst is the one loaded with copper, but unfortunately it is even the less active. All the catalysts added with gold increased the productivity significantly, with respect to P25; however, the costs of the materials is almost doubled if compared with bare P25, notwithstanding the very small metal loading, and reduces the profitability of this technology. Silver and platinum seem to be a good compromise if looking only at the monometallic deposited catalyst. Anyway, the results of the calculations are that Au₂Ag₈ is the compound with the best performance/price ratio. The positive difference between revenues and costs, even though this very rough preliminary assessment, opens the way to a more-detailed design and optimization of the process.

Comparison of the economics with rival technologies is hard, both for the current state of development of photoreduction and for the very different scale envisaged. An estimation of the plant costs for the electroreduction of $\rm CO_2$ (as bicarbonate or gas) to $\rm CO$ or formate with a scale of 100 t/day of product has been recently reported. An investment of 6–14 million dollars is indicated for the construction of the electrolyzer and payback time estimated between 1 and 3 years. The main cost is, of course, that of electricity, with strong sensitivity on this item. The alternative of power-to-gas valorization of $\rm CO_2$ to produce synthetic methane has been also estimated. Currently, the cost of the electrolyzer and of power are the limiting factors, that make the cost of methane (8–43 \$/kWh) not yet competitive with that of natural gas. 36

4. CONCLUSIONS

The photoreduction of CO_2 has been studied operating under different conditions and investigating the effects of catalyst formulation. A comparison between different techniques for loading the cocatalyst (wet impregnation, deposition—precipitation) was done as well.

pH was found to play a major role in the product distribution. On one hand, neutral pH seems to favor the production of hydrogen and methanol, while basic pH enhances the conversion and the productivity of formic acid, besides hydrogen. The latter is due to the full consumption of the sulfite used as a hole scavenger. Indeed, tests with limited HS conversion overperformed the results at each pH tested, preventing the consumption of the organics formed in liquid phase and leading to negligible gas-phase products.

Table 5. Gross Profit Per Each Kilogram of Catalyst Employed for One Year of Production (24/7) in the Hypothesis of UV Light Irradiation

catalyst	catalyst raw cost (€/kg)	formate productivity (kmol/(yr kg_{cat}))	hydrogen productivity (kmol/(yr kg_{cat}))	total selling value ($\mathrm{\it \ell}/\mathrm{\it yr}$)
Au 0.2 wt %/P25	327.74	48.93	34.67	1377.81
Cu 0.2 mol %/P25	230	30.16	29.14	860.23
Au 0.2 mol %/P25	474.35	47.08	43.85	1340.56
Ag 0.1 mol %/P25	230.77	33.14	36.74	951.93
Pt 0.1% mol/P25	303.83	48.49	38.40	1382.04
Au2Ag8 1 wt %/P25	332.22	83.56	39.46	2325.18

Moreover, the productivity increases along with pressure, especially at basic pH, because of the increase of reactants concentration in the liquid phase.

Among the monometallic promoted catalysts, the ones loaded with Au and Pt gave larger improvement, in terms of productivity, with respect to bare P25, because of the efficient electron drainage, which prevents the electron—hole recombination. In contrast, Ag and Cu deposition produced smaller benefits even if Cu may be interesting for photoreduction under solar light as its band gap is only 2.71 eV and its cost is negligible in catalyst formulation.

Bimetallic catalysts led to very promising results, in particular $\mathrm{Au_2Ag_8}$ 1 wt %/P25, and may help with reducing the costs of catalyst combining valuable metals with less-expensive ones through a considerable improvement of productivity.

ASSOCIATED CONTENT

Special Issue Paper

Originally intended for the CAMURE11-ISMR10 special issue, *Ind. Eng. Chem. Res.* **2021**, Volume 60, Issue 45.

AUTHOR INFORMATION

Corresponding Authors

Gianguido Ramis — Dip. Ing. Chimica, Civile ed Ambientale, Università degli Studi di Genova and INSTM Unit Genova, 16145 Genoa, Italy; orcid.org/0000-0001-8510-4842; Email: gianguidoramis@unige.it

Ilenia Rossetti — Dip. Chimica, Università degli Studi di Milano, 20133 Milan, Italy; orcid.org/0000-0001-5882-5011; Email: ilenia.rossetti@unimi.it; Fax: +390250314300

Authors

Francesco Conte – Dip. Chimica, Università degli Studi di Milano, 20133 Milan, Italy

Alberto Villa — Dip. Chimica, Università degli Studi di Milano, 20133 Milan, Italy; orcid.org/0000-0001-8656-6256

Laura Prati – Dip. Chimica, Università degli Studi di Milano, 20133 Milan, Italy; o orcid.org/0000-0002-8227-9505

Carlo Pirola — Dip. Chimica, Università degli Studi di Milano, 20133 Milan, Italy; o orcid.org/0000-0002-7013-5424

Simona Bennici – Institut de Science des Matériaux de Mulhouse (IS2M), Université de Haute-Alsace, CNRS, IS2M UMR 7361, F-68100 Mulhouse, France; orcid.org/0000-0001-8940-6610

Complete contact information is available at: https://pubs.acs.org/10.1021/acs.iecr.1c02514

Notes

The authors declare no competing financial interest.

■ ACKNOWLEDGMENTS

I.R. gratefully acknowledges Università degli Studi di Milano for funding through the Transition Grant 2015/2017—Horizon 2020 (Linea 1A).

REFERENCES

(1) IPCC Working Group I. Contribution to the IPCC Fifth Assessment Report, Climate Change 2013: The Physical Science Basis; IPCC, 2013.

- (2) Olajire, A. A. Valorization of Greenhouse Carbon Dioxide Emissions into Value-Added Products by Catalytic Processes. *J.* CO_2 *Util.* **2013**, 3–4, 74–92.
- (3) Lee, S. Y.; Lee, J. U.; Lee, I. B.; Han, J. Design under Uncertainty of Carbon Capture and Storage Infrastructure Considering Cost, Environmental Impact, and Preference on Risk. *Appl. Energy* **2017**, *189*, 725.
- (4) Indrakanti, V. P.; Kubicki, J. D.; Schobert, H. H. Photoinduced Activation of CO₂ on Ti-Based Heterogeneous Catalysts: Current State, Chemical Physics-Based Insights and Outlook. *Energy Environ. Sci.* **2009**, 2 (7), 745–758.
- (5) Liu, L.; Li, Y. Understanding the Reaction Mechanism of Photocatalytic Reduction of CO₂ with H₂O on TiO₂-Based Photocatalysts: A Review. *Aerosol Air Qual. Res.* **2014**, *14* (2), 453–469
- (6) Schneider, J.; Matsuoka, M.; Takeuchi, M.; Zhang, J.; Horiuchi, Y.; Anpo, M.; Bahnemann, D. W. Understanding TiO₂ photocatalysis: Mechanisms and Materials. *Chem. Rev.* **2014**, *114*, 9919–9986.
- (7) Anton Wein, L.; Zhang, H.; Urushidate, K.; Miyano, M.; Izumi, Y. Optimized photoreduction of CO2 exclusively into methanol utilizing liberated reaction space in layered double hydroxides comprising zinc, copper, and gallium. *Appl. Surf. Sci.* **2018**, 447, 687–696.
- (8) Ali, I.; Suhail, M.; Alothman, Z. A.; Alwarthan, A. Recent advances in syntheses, properties and applications of TiO₂ nanostructures. RSC Advances 2018, 8, 30125.
- (9) Rossetti, I.; Villa, A.; Compagnoni, M.; Prati, L.; Ramis, G.; Pirola, C.; Bianchi, C. L.; Wang, W.; Wang, D. CO₂ Photoconversion to Fuels under High Pressure: Effect of TiO₂ Phase and of Unconventional Reaction Conditions. *Catal. Sci. Technol.* **2015**, *5*, 4481–4487.
- (10) Li, K.; An, X.; Park, K. H.; Khraisheh, M.; Tang, J. A Critical Review of CO₂ Photoconversion: Catalysts and Reactors. *Catal. Today* **2014**, 224, 3–12.
- (11) Sander, R. Compilation of Henry's Law Constants (Version 4.0) for Water as Solvent. *Atmos. Chem. Phys.* **2015**, *15* (8), 4399–4981
- (12) Chen, B. R.; Nguyen, V. H.; Wu, J. C. S.; Martin, R.; Kočí, K. Production of Renewable Fuels by the Photohydrogenation of CO₂: Effect of the Cu Species Loaded onto TiO₂ Photocatalysts. *Phys. Chem. Phys.* **2016**, *18*, 4942.
- (13) Kočí, K.; Matějů, K.; Obalová, L.; Krejčíková, S.; Lacný, Z.; Plachá, D.; Čapek, L.; Hospodková, A.; Šolcová, O. Effect of Silver Doping on the TiO₂ for Photocatalytic Reduction of CO₂. *Appl. Catal. B: Environmental* **2010**, *96*, 239–244.
- (14) Kumar, S. G.; Devi, L. G. Review on Modified TiO₂ Photocatalysis under UV/Visible Light: Selected Results and Related Mechanisms on Interfacial Charge Carrier Transfer Dynamics. *J. Phys. Chem. A* **2011**, *115*, 13211.
- (15) Ola, O.; Maroto-Valer, M. M. Review of Material Design and Reactor Engineering on TiO₂ Photocatalysis for CO₂ Reduction. *J. Photochem. Photobiol. C Photochem. Rev.* **2015**, 24, 16–42.
- (16) Bahadori, E.; Tripodi, A.; Villa, A.; Pirola, C.; Prati, L.; Ramis, G.; Rossetti, I. High Pressure Photoreduction of CO₂: Effect of Catalyst Formulation, Hole Scavenger Addition and Operating Conditions. *Catalysts* **2018**, *8* (10), 430.
- (17) Habisreutinger, S. N.; Schmidt-Mende, L.; Stolarczyk, J. K. Photocatalytic Reduction of CO_2 on TiO_2 and Other Semiconductors. *Angew. Chem.—Int. Ed.* **2013**, 52, 7372–7408.
- (18) Rossetti, I.; Villa, A.; Pirola, C.; Prati, L.; Ramis, G. A Novel High-Pressure Photoreactor for ${\rm CO_2}$ Photoconversion to Fuels. *RSC Adv.* **2014**, 4 (55), 28883–28885.
- (19) Bahadori, E.; Tripodi, A.; Villa, A.; Pirola, C.; Prati, L.; Ramis, G.; Dimitratos, N.; Wang, D.; Rossetti, I. High Pressure CO₂ Photoreduction Using Au/TiO₂: Unravelling the Effect of Co-Catalysts and of Titania Polymorphs. *Catal. Sci. Technol.* **2019**, 9 (9), 2253–2265.

- (20) Rossetti, I.; Bahadori, E.; Tripodi, A.; Villa, A.; Prati, L.; Ramis, G. Conceptual Design and Feasibility Assessment of Photoreactors for Solar Energy Storage. *Sol. Energy* **2018**, *172*, 225–231.
- (21) Galli, F.; Compagnoni, M.; Vitali, D.; Pirola, C.; Bianchi, C. L.; Villa, A.; Prati, L.; Rossetti, I. CO₂ Photoreduction at High Pressure to Both Gas and Liquid Products over Titanium Dioxide. *Appl. Catal. B, Environ.* **2017**, 200, 386–391.
- (22) Compagnoni, M.; Ramis, G.; Freyria, F. S.; Armandi, M.; Bonelli, B.; Rossetti, I. Innovative Photoreactors for Unconventional Photocatalytic Processes: The Photoreduction of CO₂ and the Photo-Oxidation of Ammonia. *Rend. Lincei* **2017**, *28*, 151–158.
- (23) Tantis, I.; Dozzi, M. V.; Bettini, L. G.; Chiarello, G. L.; Dracopoulos, V.; Selli, E.; Lianos, P. Highly Functional Titania Nanoparticles Produced by Flame Spray Pyrolysis. Photoelectrochemical and Solar Cell Applications. *Appl. Catal. B Environ.* **2016**, *182*, 369.
- (24) Tauc, J. Optical Properties and Electronic Structure of Amorphous Ge and Si. *Mater. Res. Bull.* **1968**, *3*, 37.
- (25) Tan, S. T.; Chen, B. J.; Sun, X. W.; Fan, W. J.; Kwok, H. S.; Zhang, X. H.; Chua, S. J. Blueshift of Optical Band Gap in ZnO Thin Films Grown by Metal-Organic Chemical-Vapor Deposition. *J. Appl. Phys.* 2005, 98, 013505.
- (26) Compagnoni, M.; Villa, A.; Bahdori, E.; Morgan, D.; Prati, L.; Dimitratos, N.; Rossetti, I.; Ramis, G. Surface Probing by Spectroscopy on Titania-Supported Gold Nanoparticles for a Photo-Reductive Application. *Catalysts* **2018**, *8*, 623.
- (27) Olivo, A.; Ghedini, E.; Signoretto, M.; Compagnoni, M.; Rossetti, I. Liquid vs. Gas Phase CO2 Photoreduction Process: Which Is the Effect of the Reaction Medium? *Energies* **2017**, *10* (9), 1394.
- (28) Pomilla, F. R.; Brunetti, A.; Marcì, G.; García-López, E. I.; Fontananova, E.; Palmisano, L.; Barbieri, G. CO2 to Liquid Fuels: Photocatalytic Conversion in a Continuous Membrane Reactor. ACS Sustain. Chem. Eng. 2018, 6 (7), 8743–8753.
- (29) Shen, J.; Kortlever, R.; Kas, R.; Birdja, Y. Y.; Diaz-morales, O.; Kwon, Y.; Ledezma-yanez, I.; Schouten, K. J. P.; Mul, G.; Koper, M. T. M. Electrocatalytic Reduction of Carbon Dioxide to Carbon Monoxide and Methane at an Immobilized Cobalt. *Nat. Commun.* 2015, 6, 1–8.
- (30) Russell, P. G.; Kovac, N.; Srinivasan, S.; Steinberg, M. The Electrochemical Reduction of Carbon Dioxide, Formic Acid, and Formaldehyde. *J. Electrochem. Soc.* 1977, 124, 1329.
- (31) Liao, C. H.; Huang, C. W.; Wu, J. C. S. Hydrogen Production from Semiconductor-Based Photocatalysis via Water Splitting. *Catalysts.* **2012**, *2*, 490.
- (32) Fuels—Higher and Lower Calorific Values. Available via the Internet at: https://www.engineeringtoolbox.com/fuels-higher-calorific-values-d 169.html.
- (33) Variar, A. G.; M. S, R.; Ail, V. U.; S, S. P.; K, S.; Tahir, M. Influence of Various Operational Parameters in Enhancing Photocatalytic Reduction Efficiency of Carbon Dioxide in a Photoreactor: A Review. *J. Ind. Eng. Chem.* **2021**, *99*, 19–47.
- (34) Ola, O.; Maroto-Valer, M. M. Review of Material Design and Reactor Engineering on TiO2 Photocatalysis for CO₂ Reduction. *J. Photochem. Photobiol. C Photochem. Rev.* **2015**, 24, 16–42.
- (35) Mizuno, T.; Adachi, K.; Ohta, K.; Saji, A. Effect of CO₂ Pressure on Photocatalytic Reduction of CO₂ Using TiO₂ in Aqueous Solutions. *J. Photochem. Photobiol. A Chem.* **1996**, 98 (1–2), 87–90.
- (36) Yue, P.; Kang, Z.; Fu, Q.; Li, J.; Zhang, L.; Zhu, X.; Liao, Q. Life Cycle and Economic Analysis of Chemicals Production via Electrolytic (Bi)Carbonate and Gaseous CO₂ Conversion. *Appl. Energy* **2021**, *304*, 117768.
- (37) Yu, J.; Low, J.; Xiao, W.; Zhou, P.; Jaroniec, M. Enhanced Photocatalytic CO₂-Reduction Activity of Anatase TiO₂ by Coexposed {001} and {101} Facets. *J. Am. Chem. Soc.* **2014**, *136*, 8839.
- (38) Kuiri, P. K. Control of Ultraviolet Surface Plasmon Absorption of Al Nanoparticles by Changing Particle Size, Shape, Interaction, and Medium Dielectric Constant. *Plasmonics* **2020**, *15* (4), 933–940.
- (39) Servizio Elettrico Nazionale. Economic Conditions. Available at: https://www.servizioelettriconazionale.it/it-IT/tariffe.

