## **Gaussian Conversion Protocols for Cubic Phase State Generation**

Yu Zheng<sup>1</sup>,<sup>1</sup> Oliver Hahn<sup>1</sup>,<sup>\*</sup> Pascal Stadler,<sup>1</sup> Patric Holmvall<sup>1</sup>,<sup>1</sup> Fernando Quijandría<sup>1</sup>,<sup>1</sup> Alessandro Ferraro<sup>1</sup>,<sup>2</sup> and Giulia Ferrini<sup>1</sup>

<sup>1</sup>Department of Microtechnology and Nanoscience, Wallenberg Centre for Quantum Technology, Chalmers University of Technology, Sweden

<sup>2</sup> Centre for Theoretical Atomic, Molecular and Optical Physics, Queen's University Belfast, Belfast BT7 1NN, United Kingdom

(Received 9 July 2020; revised 4 January 2021; accepted 27 January 2021; published 19 February 2021)

Universal quantum computing with continuous variables requires non-Gaussian resources, in addition to a Gaussian set of operations. A known resource enabling universal quantum computation is the cubic phase state, a non-Gaussian state whose experimental implementation has so far remained elusive. In this paper, we introduce two Gaussian conversion protocols that allow for the conversion of a non-Gaussian state that has been achieved experimentally, namely the trisqueezed state [Chang *et al.*, Phys. Rev. X 10, 011011 (2020)], to a cubic phase state. The first protocol is deterministic and it involves active (inline) squeezing, achieving large fidelities that saturate the bound for deterministic Gaussian protocols. The second protocol is probabilistic and it involves an auxiliary squeezed state, thus removing the necessity of inline squeezing but still maintaining significant success probabilities and fidelities even larger than for the deterministic case. The success of these protocols provides strong evidence for using trisqueezed states as resources for universal quantum computation.

DOI: 10.1103/PRXQuantum.2.010327

## I. INTRODUCTION

Continuous-variable (CV) systems [1] are promising candidates to implement quantum computation in a variety of physical settings where quantum systems cannot be described within a finite-dimensional Hilbert space, including optical [2] and microwave radiation [3-5]. trapped ions [6,7], optomechanical systems [8–10], atomic ensembles [11–14], and hybrid systems [15]. A major feature of CV systems is their potential in terms of scalability and noise resilience. In the optical domain, dual-rail cluster states composed of up to one million modes have been implemented [16], as well as large bidimensional cluster states [17,18], with the potential of on-chip integrability [19]. In the microwave regime, the use of bosonic codes in superconducting cavities has allowed for extending the lifetime of quantum information with respect to the constituents of the system [20], and recent architectures allow for a lifetime of photons in three-dimensional cavities of up to 2 s [21]. Furthermore, bosonic codes that render

CV quantum computation fault-tolerant against arbitrary errors, namely Gottesman-Kitaev-Preskill (GKP) codes [22,23], have also been recently experimentally achieved [24].

In CV quantum computation, Gaussian operations play a central role [25–27], given that in general they are relatively easy to implement regardless the chosen experimental platform. However, Gaussian operations alone cannot achieve computational universality [22,28], and genuine quantum non-Gaussianity is required as a resource [29,30]. In particular, two main routes have been identified in order to promote Gaussian operations to universality by means of resourceful states. The first route relies upon the states that embody the specific codewords of the already mentioned GKP code [22,31,32]. The second route is instead based on the so-called cubic phase state [22] that, by enabling the implementation of a nonlinear gate [33], can in principle unlock universality regardless of the use of a specific encoding [28]-including, for example, the generation of GKP states via the probabilistic protocol introduced in Ref. [34].

Whereas GKP codeword states have recently been produced experimentally [24,35], the generation of a cubic phase state has proven elusive thus far, despite the considerable theoretical [22,36–40] as well as experimental [41] effort. In this work, we provide viable solutions for the generation of a cubic phase state, exploiting a family

<sup>\*</sup>hahno@chalmers.se

Published by the American Physical Society under the terms of the Creative Commons Attribution 4.0 International license. Further distribution of this work must maintain attribution to the author(s) and the published article's title, journal citation, and DOI.

of non-Gaussian Wigner-negative states that have recently been generated experimentally.

A number of experiments have demonstrated the generation of non-Gaussian states, both in the optical domain-typically using photon subtraction and addition operations [42-44]—and in the microwave domain—using controlled qubit-mediated operations [24,45,46] or other forms of nonlinearities [47–52]. However, it is not known currently which non-Gaussian states can be converted into resource states for quantum computation, such as the cubic phase state, by means of resourceless (Gaussian) protocols. In Ref. [29], a bound on the number of copies needed for the conversion, based on the ratio of the negativities of the Wigner function of the input and target states, has been derived. However, this bound is nonconstructive, in the sense that, even if the bound is satisfied, it is not guaranteed that a conversion protocol saturating the bound exists. In general, conversion protocols that yield as an output state a resource state starting from experimentally accessible states have not been studied thoroughly vet.

In this work we focus on the cubic phase state as a resource state, and we provide explicit protocols to convert a non-Gaussian state that has recently been generated within microwave circuits—namely the trisqueezed state [51]—into a cubic phase state, with simple Gaussian operations that are readily available in the laboratory, in both the optical and the microwave regimes.

More specifically, we introduce two conversion protocols. The first protocol is based on squeezing and displacement transformations, and it belongs to the family of deterministic Gaussian maps. We first provide a bound on the fidelity to the target cubic phase state that can be achieved with the most general deterministic Gaussian map, and we subsequently show that our protocol saturates this bound. We then introduce a second protocol that includes conditional measurements on ancillary states. Belonging to the larger set of nondeterministic Gaussian maps, we are able to show that this second probabilistic protocol achieves higher fidelities with respect to the deterministic bound-yet retaining success probabilities that are high compared to existing protocols [39]. For both protocols, we rely on numerical optimization in order to determine the best parameters to be used.

With our work, we therefore establish that it is possible to convert a trisqueezed state onto a cubic phase state by means of Gaussian operations alone. As noted above, since the availability of cubic phase states and Gaussian operations enables universal quantum computation over CV systems, this corroborates the use of trisqueezed states as a resource for CV quantum computation. In fact, once our protocols have established the Gaussian equivalence of the trisqueezed state and the cubic phase state, one can make direct use of the former to implement universal non-Gaussian gates. Specifically, in Appendix A we derive the teleportation gadget needed to implement a cubic phase gate directly from a trisqueezed state.

The paper is structured as follows. In Sec. II we define the input and target states for our conversion protocols, and we motivate their study. In Sec. III A we calculate the upper bound on the fidelity of the state conversion-i.e., the fidelity to the desired target state-obtainable with deterministic Gaussian maps. In Sec. III B we define our deterministic Gaussian conversion protocol, and we show that it corresponds to a simple squeezing and displacement operation on the input mode, achieving high fidelity of conversion-for example, a fidelity of 0.971 for a target cubic nonlinearity of approximately 0.156. In Sec. IV, we introduce our probabilistic Gaussian conversion protocol, thoroughly analyze its properties, and show that it vields higher fidelities compared to the deterministic protocol (for example, up to 0.997 for the same target) for success probabilities as high as 5%. In Sec. V A we discuss the experimental implementability of our protocols in both microwave and optical systems, before presenting conclusive remarks in Sec. VI. In Appendix B we provide an extensive discussion of the numerical methods used for our optimizations, while other technical details are provided in the remaining appendixes.

## II. PURPOSE OF OUR CONVERSION PROTOCOLS

Before starting, it is useful to recall some standard definitions and notation for CV systems that we are going to use extensively in this paper, as well as the definitions of the input and target states. We indicate the vector of quadrature operators for N bosonic modes as  $\hat{r} = (\hat{q}_1, \hat{p}_1, \dots, \hat{q}_N, \hat{p}_N)^T$ , and for each mode, we use the following convention for the relation between the quadrature operators and the creation and annihilation operators:  $\hat{q} = (\hat{a} + \hat{a}^{\dagger})/2$  and  $\hat{p} = (\hat{a} - \hat{a}^{\dagger})/(2i)$ , corresponding to setting  $\hbar = \frac{1}{2}$ . The squeezing  $\hat{S}(\xi)$ , displacement  $\hat{D}(\beta)$ , and phase rotation  $\hat{U}_p(\gamma)$  operators are respectively defined as

$$\hat{S}(\xi) = e^{\xi^* \hat{a}^2 / 2 - \xi \hat{a}^{\dagger 2} / 2},\tag{1}$$

$$\hat{D}(\beta) = e^{\beta \hat{a}^{\dagger} - \beta^* \hat{a}},\tag{2}$$

$$\hat{U}_p(\gamma) = e^{-i\gamma\hat{n}},\tag{3}$$

with  $\hat{n} = \hat{a}^{\dagger}\hat{a}$  the number operator,  $\gamma \in \mathbb{R}$ ,  $\beta \in \mathbb{C}$ ,  $\xi \in \mathbb{C}$ , and  $\xi = |\xi|e^{i\phi}$  with  $\phi \in [0, 2\pi]$ . The successive application of a squeezing and displacement operator onto the vacuum state yields a displaced squeezed state

$$|\Psi_{\xi,\beta}\rangle = \hat{D}(\beta)\hat{S}(\xi)|0\rangle. \tag{4}$$

In the following, we address conversion protocols from an experimental available state to a state that, as mentioned,

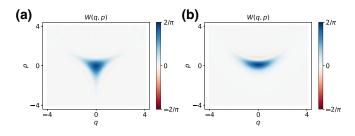


FIG. 1. Wigner functions of the input state (trisqueezed state) and of the target state (cubic phase state) of our protocols. The parameter defining the strength of the triple-photon interaction, i.e., the triplicity, is set to t = 0.1, while the corresponding parameter characterizing the cubic phase state, the cubicity, is set to r = 0.1558, with 5 dB squeezing. (a) Trisqueezed state  $|\Psi_{in}\rangle$ . (b) Cubic phase state  $|\Psi_{target}\rangle$ .

is known to be pivotal for quantum computation. The input state discussed in this paper is the trisqueezed state defined as [53,54]

$$|\Psi_{\rm in}\rangle = e^{i(t^*\hat{a}^3 + i\hat{a}^{\dagger 3})} |0\rangle \,. \tag{5}$$

In what follows, we refer to the complex parameter *t* that characterizes the strength of the triphoton interaction in Eq. (5) as the *triplicity*. In Fig. 1(a) we show the Wigner function of the trisqueezed state with triplicity t = 0.1 as an example. As can be seen, this state is symmetric with respect to the momentum axis q = 0, and it also possess a  $2\pi/3$ -rotational symmetry. The rotational symmetry is a direct consequence of the Hamiltonian generating the state in Eq. (5), and is equivalently also reflected in the Fock expansion of the trisqueezed state, where only Fock states with photon numbers that are multiple of 3 are present [55].

Our target state, the cubic phase state, is defined as [33]

$$|\Psi_{\text{target}}\rangle = e^{ir\hat{q}^{2}}\hat{S}(\xi_{\text{target}})|0\rangle, \qquad (6)$$

where the subscript "target" is used in order to distinguish this squeezing parameter from those of other squeezed states that will be introduced later. In what follows, we refer to the parameter that characterizes the strength *r* of the cubic interaction in Eq. (6) as the *cubicity*. In Fig. 1(b) we show the Wigner function of the cubic phase state with cubicity r = 0.0551 [56]. This state is also symmetric with respect to the momentum axis q = 0. For convenience, we fix the squeezing strength of the target state Eq. (6) as 5 dB, which implies that  $\xi_{target} = -\log 10^{5} \frac{dB/20}{2}$  [57]. The properties of the Wigner function for trisqueezed states and cubic phase states have been considered before in Refs. [54,58] and [36,38,59], respectively.

In order to fix, for a given input state triplicity, the target state cubicity, we use considerations from quantum resource theory. As mentioned, it has been proved that operations or initial states characterized by negative Wigner functions are necessary for quantum speedup [60]. Wigner negativity is thereby regarded as a resource for computational advantage. A convenient measure of the negativity content of the Wigner function is the Wigner logarithmic negativity or mana  $M(\rho) = \log[\int d\vec{r} |W_{\rho}(\vec{r})|],$ where  $W_{\rho}(\vec{r})$  is the Wigner function of the state  $\rho$  and where the integral runs over the whole phase space. The concept of mana was originally introduced for discretevariable Wigner functions [61], and later extended to continuous variables [29,30]. The main features of the CV mana is that it is invariant under Gaussian unitary operations (namely, unitary operations that are generated by Hamiltonians at most quadratic in the canonical bosonic operators), and more generally under deterministic Gaussian protocols. In addition, it does not increase on average under probabilistic Gaussian protocols [29]; namely, one has

$$M(\rho_{\rm in}) \ge pM(\rho_{\rm target}),$$
 (7)

where  $M(\rho_{\rm in})$  and  $M(\rho_{\rm target})$  are the mana of the input and target states, respectively, and p is the probability of success of the conversion protocol. Therefore, given that we want to assess both deterministic and probabilistic Gaussian conversion protocols for a given pair of input and target states, it is reasonable to choose the latter states in such a way that they possess the same amount of mana. Given a certain input triplicity, a corresponding cubicity can be estimated numerically by the requirement to keep the mana invariant. Limited only by numerical accuracy, we choose to start from trisqueezed states with triplicities 0.1, 0.125, and 0.15, while targeting corresponding cubic phase states with the same mana. As a side remark, note that the trisqueezed state, Eq. (5), has higher mana than the cubic phase state, Eq. (6), for the same average photon number.

Note that the choice of target cubicity is not crucial in terms of computational universality, and it is taken here only to ease the quantitative comparison of different protocols. In fact, a cubic phase state of any given cubicity r can be used to generate a unitary operation of the form  $\exp[ir\hat{q}^3]$ , via Gaussian deterministic gate teleportation [33]. The latter is usually denoted a cubic phase gate and, equipped with arbitrary Gaussian unitaries, unlocks universality for any value of r [26]. In fact, it is easy to show that  $\hat{S}(s)^{\dagger} \exp[ir\hat{q}^3]\hat{S}(s) = \exp[ire^{3s}\hat{q}^3]$ , where s is the strength of a squeezing gate. In other words, under the assumption of having at our disposal arbitrary squeezing, the nonlinearity can be enhanced or reduced by changing the strength of a supplementary squeezing gate.

In order to characterize conversion protocols that map the trisqueezed state onto the cubic phase state or aim at approximating the latter as well as possible, we need to define a measure of the distance between the target state and the transformed input state. For this, we choose the fidelity [62]

$$\mathcal{F}(\rho_1, \rho_2) = \left( \operatorname{Tr} \left\{ \sqrt{\sqrt{\rho_1} \rho_2 \sqrt{\rho_1}} \right\} \right)^2.$$
(8)

As our target state is a pure state, this expression can be simplified to

$$\mathcal{F}(\rho, \Psi_{\text{target}}) = \langle \Psi_{\text{target}} | \rho | \Psi_{\text{target}} \rangle. \tag{9}$$

In what follows, we detail two Gaussian protocols enabling the approximate conversion of a trisqueezed state onto a cubic phase state, and we characterize their performances.

## III. DETERMINISTIC GAUSSIAN CONVERSION PROTOCOL

In this section we introduce our deterministic Gaussian conversion protocol. Before doing so, we numerically provide an upper bound to the fidelity of conversion that can be achieved by the class of trace-preserving Gaussian completely positive maps, and we show that our deterministic protocol saturates this bound. In other words, the optimal maps are symplectic maps with displacement, and we show that the dominant contribution consists of squeezing.

#### A. Fidelity bound with general Gaussian maps

Completely positive trace-preserving (CPTP) maps are called Gaussian if they map Gaussian states into Gaussian states. Note that the target Gaussian state does not have to be necessarily a pure state. These maps are characterized by their action onto the symmetrically ordered characteristic function [25], i.e.,

$$\chi_{\rho}(\vec{r}) = \operatorname{Tr}\{\hat{D}(-\vec{r})\rho\}$$
(10)

with the arbitrary displacement operator being

$$\hat{D}(-\vec{r}) = e^{-i(\vec{r}^T \Omega \hat{\vec{r}})} \tag{11}$$

with  $\vec{r} \in \mathbb{R}^{2N}$  and

$$\Omega = \bigoplus_{j=1}^{N} \begin{pmatrix} 0 & 1\\ -1 & 0 \end{pmatrix}$$

being the symplectic form for N modes. Beyond unitary deterministic processes, these Gaussian maps may also include nonunitary maps representing noise or processes where ancillary modes are measured. In the latter case, however, feed forward is then assumed to take place, to restore determinism.

The action of any Gaussian CPTP map  $\Phi$  on the characteristic function can then be written as [63]

$$\chi_{\rho}(\vec{r}) \to \chi_{\Phi(\rho)}(\vec{r}) = e^{-\vec{r}^T \Omega^T Y \Omega \vec{r}/4 + i \vec{l}^T \Omega \vec{r}} \chi_{\rho}(\Omega^T X^T \Omega \vec{r})$$
(12)

with X, Y being  $2N \times 2N$  real matrices,  $\vec{l}$  being a 2N real vector, Y being symmetric, and fulfilling the following positive semidefinite matrix constraint:

$$Y \pm i(\Omega - X\Omega X^T) \ge 0. \tag{13}$$

Note that Eq. (13) in turn implies that Y has to be a positive semidefinite matrix. The requirement for positive semidefiniteness needs to hold for both signs, since transposition does not affect the positive (semi)definiteness of a matrix. It has to be noted that Eq. (12) characterizes general trace-preserving open Gaussian dynamics, where  $\vec{l}$  is the displacement on the state and Y denotes additive Gaussian noise.

Since the conversion protocol we are investigating has one mode only at both the input and the output, we set N = 1 in the following paragraphs. In order to numerically determine the matrices X, Y and the vector  $\vec{l}$  that map the trisqueezed state onto the cubic phase state (for a given pair of cubicity and triplicity parameters), or approximate it as good as possible, we reexpress the fidelity defined in Eq. (9) in terms of the characteristic functions of the input and target states:

$$\mathcal{F}(\rho, \rho_{\text{target}}) = \langle \Psi_{\text{target}} | \hat{\rho} | \Psi_{\text{target}} \rangle$$
$$= \frac{1}{4\pi} \int d\vec{r} \chi_{\rho}(\vec{r}) \chi_{\rho_{\text{target}}}(-\vec{r}). \quad (14)$$

Here  $\rho_{\text{target}} = |\Psi_{\text{target}}\rangle \langle \Psi_{\text{target}}|$ . We numerically calculate the characteristic functions for both the input and target states given by Eqs. (5) and (6), respectively, and then transform the input characteristic function given the Gaussian CPTP map in Eq. (12). We then maximize the fidelity between the transformed state and the target state by optimizing X, Y, and  $\vec{l}$ , while still fulfilling Eq. (13). Since this optimization involves a number of potential evaluations of the characteristic functions, using the analytical expressions for the matrix elements of the displacement operator [see Eqs. (C2) and (C3)] significantly speeds up the computation, compared to direct matrix exponentiation. More details regarding the numerical calculations are provided in Appendix B.

The results of this fidelity optimization are shown in Table I for various values of the triplicity of the input trisqueezed state. For triplicity t = 0.1, we obtain a conversion fidelity of 0.9708. The fidelity of conversion decreases at increasing triplicity. The parameters in terms of the matrices X, Y, and  $\vec{l}$  that optimize the conversion are given in Table V in Appendix C.

TABLE I. Maximized fidelities for Gaussian CPTP maps (third column) and purely symplectic maps (fourth column) for different input-target pairs (first and second columns). The squeezing of the target cubic phase state is fixed to be 5 dB. The optimized parameters are given in Appendix C.

Triplicity	Cubicity (5 dB)	Gaussian CPTP map	Symplectic
0.1	0.1558	0.9708	0.9335
0.125	0.2757	0.9273	0.8810
0.15	0.4946	0.8557	0.8113

By looking at the optimized parameters, a few considerations can be made. The matrix Y is essentially a null matrix, implying that the conversion can be done unitarily. Furthermore, X is nearly diagonal with reciprocal entries, i.e., it corresponds to squeezing. The vector  $\vec{l} = \begin{pmatrix} l_q \\ l_p \end{pmatrix}$  has a nontrivial contribution for the displacement  $l_p$ , the displacement along the momentum axis q = 0, so we expect that a purely symplectic conversion will not saturate the bound given by the trace-preserving Gaussian completely positive maps. This result can be understood at an intuitive level: Y should be close to 0, so we do not add any noise to the conversion; the displacement along the position axis p = 0 should be 0 to conserve the symmetry between both Wigner functions, and positive along the momentum axis q = 0, to match the maxima of their respective Wigner functions. Finally, as we show in the next subsection, an exact conversion can be done asymptotically with only squeezing.

#### **B.** Unitary protocols

We now specialize to the case of symplectic transformations, which allows us to design a specific deterministic conversion protocol. Symplectic transformations are special cases of the protocols introduced in Sec. III A and correspond to a class of unitary operations for which the noise matrix Y and the displacement vector  $\vec{l}$  are set to zero, whereas  $X \in \text{Sp}_{2,\mathbb{R}}$  is a symplectic matrix [1].

We denote the unitary operation associated to X as  $\hat{U}_X$ , acting as follows on the trisqueezed state:

$$\hat{U}_X e^{it(\hat{a}^3 + \hat{a}^{\dagger 3})} |0\rangle = \hat{U}_X e^{it(\hat{a}^3 + \hat{a}^{\dagger 3})} \hat{U}_X^{\dagger} \hat{U}_X |0\rangle.$$
(15)

For exact state conversion, the following relation needs to hold:

$$\hat{U}_X e^{it(\hat{a}^3 + \hat{a}^{\dagger 3})} \hat{U}_X^{\dagger} \to e^{ir\hat{q}^3}.$$
(16)

This can be achieved asymptotically in the infinite squeezing limit. Squeezing implements a Bogoliubov transformation

$$\hat{a} \to \hat{S}(\xi)\hat{a}\hat{S}^{\dagger}(\xi) = u\hat{a} + v\hat{a}^{\dagger}, \qquad (17)$$

$$\hat{a}^{\dagger} \to \hat{S}(\xi)\hat{a}^{\dagger}\hat{S}^{\dagger}(\xi) = u^*\hat{a}^{\dagger} + v^*\hat{a},$$
 (18)

with  $u = \cosh(|\xi|)$  and  $v = \sinh(|\xi|)e^{-i\phi}$  [see Eq. (1)]. In the case in which u = v and  $u^* = v^*$ , this transformation gives us the required form, because  $\hat{q} \propto \hat{a} + \hat{a}^{\dagger}$ . This means that a conversion with asymptotically unit fidelity is possible for  $|\xi| \to \infty$  and  $\phi = 0$ . In other words, in the high squeezing limit negligible contributions of displacements are expected, since first, exact conversion is asymptotically possible and, second, displacements on the input state add lower orders of  $\hat{p}/\hat{q}$  to the exponent in Eq. (5) while the target is only cubic in  $\hat{q}$  in the exponent.

Since the squeezing parameter  $\xi_{\text{target}}$  associated with the target cubic phase state, Eq. (6), is finite, one expects that the optimal squeezing operation will be a trade-off between matching the target state squeezing and transforming the trisqueezed state. Moreover, in the regime of finite squeezing we expect that the contributions to the Gaussian map coming from the displacements cannot be neglected. Note that in view of the above discussion, we expect the fidelity of our protocol to increase at increasing squeezing in the target state.

Similarly to Sec. III A, we determine the maximum fidelity between the input and target states that is achievable with symplectic transformations by transforming the input characteristic function. The advantage with respect to the general Gaussian maps of Sec. III A is that here, since we know that  $X \in \text{Sp}_{2,\mathbb{R}}$ , we can parameterize the transformation as [64]

$$X = \begin{pmatrix} g & ge \\ cg & g^{-1} + cge \end{pmatrix}$$
(19)

for  $g, e, c \in \mathbb{R}$  and nonzero g. In other words, we are using three real parameters to parameterize a real symplectic transformation, which is precisely the dimension of the real symplectic group  $\text{Sp}_{2,\mathbb{R}}$ .

In Fig. 2(b) we show the Wigner function of the output state corresponding to the optimization of the symplectic transformation in Eq. (19). It can be seen that the Wigner function of the output state and that of the target state in Fig. 1(b) are qualitatively similar, which is expected as the fidelity is equivalent to the Wigner overlap [65]. The results of the optimizations are shown in Table I. Squeezing is the dominant contribution of the symplectic transformation, with the off-diagonal elements in the symplectic matrix being negligibly small, as can be seen in Appendix C.

Interestingly, from Table I we see that the obtained values for the fidelity of conversion are, for all values of triplicitly, below those from the Gaussian maps. This is to be expected, since the optimal Gaussian maps had a nonvanishing contribution of displacement. The effectiveness of squeezing on the input state towards reaching a cubic phase state can also be intuitively understood from Fig. 2.

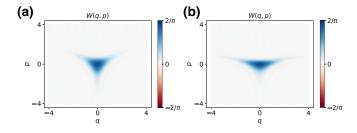


FIG. 2. (b) Wigner function of the output state obtained via our deterministic symplectic Gaussian conversion protocol  $|\Psi_{out}\rangle$ , i.e., excluding the final displacement. In order to ease the comparison, we reproduce in panel (a) the Wigner function of the input trisqueezed state  $|\Psi_{in}\rangle$  with triplicity t = 0.1, already plotted in Fig. 1(a). The full list of parameters characterizing the optimization protocol is given in Table II.

As we have seen, given only symplectic single-mode transformations, squeezing is the relevant contribution. An intuitive extension to the investigated purely symplectic transformations, motivated by the results obtained from the trace-preserving Gaussian completely positive maps, are displacements. The characteristic function transforms under displacements as

$$\chi_{\rho}(\vec{r}) \to \chi_{\hat{D}(\vec{l})\rho\hat{D}(\vec{l})^{\dagger}}(\vec{r}) = e^{i\vec{l}^{T}\Omega\vec{r}}\chi(\vec{r}).$$
(20)

Since the off-diagonal terms in the symplectic case are trivial, we focus on squeezing and displacement only. The resulting conversion scheme is depicted in Fig. 3.

The optimized fidelities for this approach are shown in Table II as well as the parameters for the optimized protocol. The maximum achieved fidelity is improved further with displacements along the momentum axis q = 0, saturating the bounds given by the Gaussian CPTP maps and achieving, for example, the value of 0.971 for triplicity t = 0.1.

Note that in the present case, the achieved output state has by construction the same mana as the input state, because unitary Gaussian operations conserve the Wigner negativity [29].

$$|\Psi_{\rm in}\rangle$$
  $(\hat{S}(\xi))$   $\hat{D}(\vec{l})$   $|\Psi_{\rm out}\rangle$ 

FIG. 3. Sketch of our deterministic Gaussian conversion protocol. We apply a squeezing operator and a displacement on a trisqueezed state. Here  $|\Psi_{out}\rangle$  is the output state after optimizing the parameters in the circuit.

#### IV. PROBABILISTIC GAUSSIAN CONVERSION PROTOCOL

The deterministic conversion protocol introduced in Sec. III belongs to the class of trace-preserving Gaussian maps [63]. In this section, we relax the requirement for a deterministic protocol, and we introduce instead a probabilistic conversion protocol that belongs to the larger class of CP Gaussian maps [29]. While becoming associated with a success probability, the conversion fidelity that can be reached with probabilistic protocols can in principle be higher. As we show, the mana of the output state can be larger than that of the input state, since the protocol is solely constrained by Eq. (7).

Let us mention in advance that the probabilistic protocol will achieve squeezing by means of an ancillary squeezed state, rather than of a squeezing operator acting directly on the input state. The former is usually referred to as offline squeezing, in contrast to the latter that is known as inline squeezing. The possibility to substitute inline with offline squeezing is a well-known result [66], which has proven to be of practical relevance especially in quantum optical setups [67]. However, as we show below, our probabilistic protocol is not merely an offline-squeezing version of the deterministic protocol. Rather, as mentioned, it belongs to a larger class of protocols and can therefore achieve better conversion performances.

The conversion protocol that we consider is sketched in Fig. 4. It takes as inputs a trisqueezed state, Eq. (5), in the upper rail and a displaced squeezed state, Eq. (4), in the lower rail. These are fed into a beam splitter corresponding to the symplectic transformation  $U_{BS}^{R}(2\theta)$ , where

$$U_{\rm BS}^{\rm R}(2\theta) = \begin{pmatrix} \cos\theta & \sin\theta \\ -\sin\theta & \cos\theta \end{pmatrix}.$$
 (21)

TABLE II. Maximized fidelities and optimized parameters for the deterministic Gaussian conversion protocol including squeezing and displacement, as depicted in Fig. 3, for different input-targets pairs. The squeezing of the target cubic phase state is fixed to be 5 dB. Note that the squeezing values that are given in absolute numbers correspond to the first diagonal element of the symplectic matrix X, while the values in parentheses correspond to the squeezing parameter of Eq. (1). The two values are related by  $|\xi| = -\log(X_{00})$ . The last column is the mana of the transformed state.

Triplicity	Cubicity	ubicity Fidelity Squeezing		Displacement $l_p$	Displacement $l_q$	Mana <sub>out</sub>
0.1	0.1558	0.9708	0.6741 (3.4 dB)	0.1547	$2 \times 10^{-9}$	0.1658
0.125	0.2757	0.9273	0.7816 (2.1 dB)	0.2268	$-10^{-8}$	0.3338
0.15	0.4946	0.8557	0.9463 (0.5 dB)	0.3029	$-5 \times 10^{-8}$	0.5450

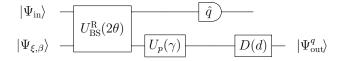


FIG. 4. Sketch of our probabilistic Gaussian conversion protocol. We apply a beam splitter  $U_{BS}^{R}(2\theta)$  on a trisqueezed state and an ancillary displaced squeezed state. After a rotation  $U_{p}(\gamma)$ , we postselect the homodyne measurement on the first mode to value q = 0 and displace the second mode with D(d). The output state is denoted as  $|\Psi_{out}^{q}\rangle$ .

Note that the 2 × 2 matrix in Eq. (21) refers to two modes, i.e., is meant to act on the annihilation operators  $\hat{a}_1, \hat{a}_2$ , in contrast to the 2 × 2 matrices of the previous sections and in particular of Eq. (19), acting on the annihilation and creation operators of a single bosonic mode. Next, a phase rotation, Eq. (3), is performed on the lower rail and a homodyne measurement is performed on the upper rail. Upon postselection on the measurement result q = 0 on the upper rail, a displacement is performed on the state on the lower rail.

Note that the deterministic protocol analyzed in Sec. III B, which makes use of active inline squeezing, could be converted to a (deterministic) protocol that uses only offline squeezing. Ideally, this could be accomplished via a gate-teleportation gadget [26,68–70] composed of a control-phase gate whose two input modes are fed by the trisqueezed input state and an auxiliary infinitely squeezed state; an additional phase-space rotation and a final displacement of the latter mode using feed forward (i.e., depending on the outcome of the homodyne measurement on the first mode) would implement the required transformation. Such measurement-based squeezers have been proposed theoretically in Ref. [66] and implemented experimentally in Ref. [71]. Here we generalize this strategy by using a displaced squeezed input state, a beamsplitter operation with variable amplitude, a nonconditional displacement, and we postselect on the measurement outcome. As already mentioned, this has the advantage that the map implemented does not belong to the set of CPTP Gaussian maps analyzed in Sec. III, and hence it allows in principle for achieving higher fidelities, at the price of introducing a success probability. We also note that, in comparison to the protocol of Ref. [66] where the output state is a mixed state due to the finite squeezing in the ancillary squeezed state, in our probabilistic protocol the purity of the output state is preserved [72], the only source of impurity stemming—as we will see—from the finitely resolved homodyne detector.

As an additional remark, it is interesting to compare our conversion protocol to the probabilistic synthesis protocols in Ref. [39], aiming at generating a cubic phase state starting by means of tunable optical circuits with optimized parameters, and the deterministic protocol in Ref. [40]. In these protocols, the non-Gaussian element is respectively

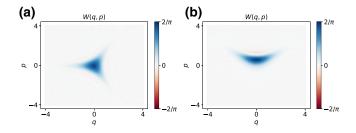


FIG. 5. Wigner functions of the rotated input state [corresponding to a trisqueezed state with triplicity  $t = 0.1 \exp(i\pi/2)$ ] and of the output state  $|\Psi_{out}^q\rangle$  of the probabilistic Gaussian conversion protocol. The corresponding parameters of the circuit are shown in the first row of Table III. (a) Rotated trisqueezed state. (b) Output state.

provided by the measurement (photon-number resolving detector) and by the nonlinear medium (self-Kerr effect). In our scheme, instead, both evolution and measurement are described by Gaussian processes and are hence resource-less, but the input state is non-Gaussian.

As will become clear later, in this section we consider an input trisqueezed state with triplicity  $\arg(t) = \pi/2$  [see Fig. 5(a)]. This is done in order to exploit the symmetries of input and target states and ease the numerical optimization of the circuit parameters.

We now explicitly calculate the output state of the circuit sketched in Fig. 4. To simplify the calculation, we consider the output state before the displacement on the lower mode. For the purpose of calculating the fidelity or the overlap between output and target states, this is equivalent to displacing the target in the opposite direction. In other words, the fidelity is the same whether we displace the output state, or the target state by the opposite displacement.

Note that the quadrature operator  $\hat{q}$ , associated with ideal homodyne detection, has eigenvalues q on the real axis. Then, the probability to measure a particular eigenvalue is infinitely small. In order to overcome this limitation, and properly model a finite-resolution homodyne detector, the real axis can be discretized into bins of width  $2\delta$  around the real values  $q_n$ , where  $n \in \mathbb{Z}$  is the integer labeling the *n*th bin. The probability associated with  $q_n$  corresponds to the probability that a measurement outcome belongs to the *n*th bin. In particular, the probability of out protocol.

As shown in Appendix D, the output state that corresponds to a general measurement outcome q associated to an infinitely resolved homodyne detector can be written as

$$\begin{aligned} |\Psi_{\text{out}}^{q}(\xi,\beta,\theta,\gamma)\rangle \\ &= \frac{1}{\pi} \int dq_{2} d\alpha \Psi_{\text{in}}(q\cos\theta + q_{2}\sin\theta) \\ &\times \Psi_{\xi,\beta}(-q\sin\theta + q_{2}\cos\theta) \langle \alpha | q_{2} \rangle |\alpha e^{-i\gamma} \rangle, \end{aligned}$$
(22)

where the displaced squeezed state parameters  $\xi$  and  $\beta \equiv q_{\beta} + ip_{\beta}$  are complex numbers, while the angle  $\theta$  parameterizing the beam splitter and the phase rotation  $\gamma$  are real numbers. A consequence of binning is that the conditional output state of our protocol is a mixed state,

$$\hat{\rho}_{n,\text{cond}} = \frac{1}{\text{Prob}[q_n]} \int_{q_n-\delta}^{q_n+\delta} dq |\Psi_{\text{out}}^q\rangle \langle \Psi_{\text{out}}^q |, \qquad (23)$$

where  $|\Psi_{out}^q\rangle$  is given in Eq. (22) and Prob $[q_n]$  is the probability of obtaining the outcome  $q_n$ , explicitly calculated in Appendix D [see, in particular, Eq. (D14)].

The fidelity defined in Eq. (8) between the target state and the output conditional density matrix in Eq. (23) is then expressed as

$$F_{q_n} = \langle \Psi_{\text{target}} | \hat{\rho}_{n,\text{cond}} | \Psi_{\text{target}} \rangle$$
  
=  $\frac{1}{\text{Prob}[q_n]} \int_{q_n-\delta}^{q_n+\delta} dq | \langle \Psi_{\text{target}} | \Psi_{\text{out}}^q \rangle |^2.$  (24)

As already stated, we focus in particular on  $q_n = 0$ .

There are seven parameters that can be optimized for maximizing the fidelity in Eq. (24), including the displacement parameter d after the measurement. The numerical optimization of the fidelity is hence a challenging task. It involves three computationally expensive numerical integrations, and the total necessary time grows exponentially with the dimension of the space to be explored. However, we empirically find that, as a consequence of the symmetries of the input and target states, some of the parameters can be fixed. As shown in Fig. 5(a), we consider a trisqueezed state with Wigner function symmetric with respect to the position axis p = 0, while the target state is symmetric with respect to the momentum axis q = 0 [Fig. 1(b)]. We fix the phase of the ancillary displaced squeezed state so as to yield a position-squeezed state, i.e.,  $\xi$  real and positive, and we consider a real displacement for the ancillary squeezed state; hence,  $p_{\beta} = 0$ . With these choices, the full two-mode input state is symmetric with respect to the position axis p = 0. Then, we set the phase rotation to  $\gamma = -\pi/2$  so that our output state upon postselection over  $q_n = 0$  has the same symmetry as the target state, i.e., it is symmetric with respect to the momentum axis q = 0. Hence, we are left with tuning the magnitudes of the squeezing and displacement parameters of the ancillary state, the real beam-splitter parameter, and the final momentum displacement, in order to achieve the maximal fidelity to our target state. In Appendix E we provide an analysis of how the various tunable parameters in our protocol affect the properties of the output states.

We carry out the numerical optimizations by running three independent codes, namely a PYTHON code running on a personal computer, a C++ code running in serial on central processing units (CPUs) in a cluster environment,

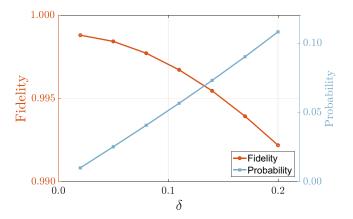


FIG. 6. Fidelity and success probability as a function of the width of the acceptance region  $\delta$ . The parameters in the circuit, including input and target mana, correspond to the first row of Table III.

and finally a CUDA [73] code running in parallel on graphics processing units (GPUs) [74] in a cluster environment. We provide the relevant details on these approaches in Appendix B.

Finally, in Fig. 6, we analyze the effect of the width  $\delta$  of the acceptance region on the success probability, as well as on the fidelity of our protocol. As expected, for larger values of  $\delta$ , the fidelity decreases due to the lower purity of the output state, Eq. (23), while the success probability increases. In Appendix H we study the case of inefficient homodyne detection. For realistic efficiency values, our probabilistic conversion protocol still achieves high fidelities.

## A. Conversion protocol performance at fixed input mana

In order to compare our results with those obtained in Sec. III, we first consider the case where the target state has the same mana as the input trisqueezed state, which is always the case for the deterministic maps. The mana in the target state is determined by the parameters r and  $\xi_{target}$ . However, we only come as close as possible to this state with our probabilistic protocol. Therefore, we expect that the output mana will not be the same as that of the input state. We anticipate that the deviations may be significant because the mana is an extremely sensitive quantity that can vary significatively even if the overlap (quantified by the fidelity) of two states is very high.

As can be seen in Fig. 5(b), the Wigner function of the output state is qualitatively similar to that of the target state [Fig. 1(b)]. This can be observed more precisely in Fig. 7 where we plot the cross sections of the Wigner functions of the target cubic phase state and the output states generated by the probabilistic and the deterministic protocols corresponding to q = 0, p = 0, p = 1, and p = 1.5. In general, the probabilistic protocol gives a very good

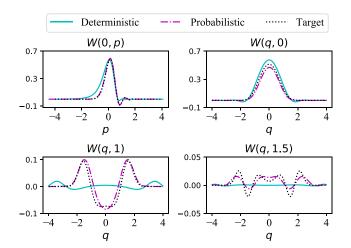


FIG. 7. Slices of Wigner functions to compare the output states of the deterministic and probabilistic protocols with the target cubic phase states for cubicity r = 0.1558. The value of the target squeezing is fixed at 5 dB.

approximation to the target state. This in contrast to the deterministic protocol that fails to reproduce some of the features of the target state Wigner function. In Table III we present the results for the achieved fidelity of conversion after optimizing the tunable parameters in our probabilistic protocol. We can see that a fidelity as high as 0.997 can be obtained with a success probability of 5% when the triplicity of the input state is moderate. As can be observed from Table III, and as expected, the mana obtained for the output state of our protocol can be sensibly different to that of the target state, regardless of the high fidelity.

## B. Conversion protocol performance at varying input mana

We now relax the requirement that the target state must possess the same mana as the input state. Equation (7) implies that the mana will still be conserved on average, even when we target a state with higher mana than at the input state, which will succeed with a certain probability. So, what is the performance of our protocol when we start from an input state with lower, or higher, mana with respect

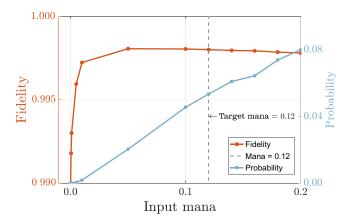


FIG. 8. Fidelity and success probability of the probabilistic conversion protocol as a function of the mana of the input state, considered to be a perfect trisqueezed state. The mana of the target state here is fixed at 0.12, corresponding to a cubicity of r = 0.133. We set  $\delta = 0.1$ .

to the target state? In Fig. 8 we show the fidelity and success probability of our protocol, as a function of the mana of the input state for fixed target state mana. The dashed line in Fig. 8 corresponds to the (fixed) mana of the target state. On the left of this line, i.e., when the mana of the input state is smaller than that of the target state, the obtained high fidelity hence corresponds to a probabilistic concentration protocol. We observe that this is possible to achieve with success probabilities up to roughly 5%. On the right of the dashed line we observe that the fidelity does not increase with higher input state mana. However, there is a positive correlation between the success probability and the input mana. A possible explanation of this fact is provided by Eq. (7). The latter sets an upper bound on the success probability given as the ratio of the input and target states mana. For a fixed target state mana, by increasing that of the input state we also increase the upper bound on the success probability. Moreover, the fidelity is robust against a decrease in the input mana up to a value of roughly 0.01 where it drops very quickly. At each point of the figure, the bound of Eq. (7) is satisfied, as can be verified by multiplying the mana of the output state with the success probability.

TABLE III. Fidelity, success probability, and optimal circuit parameters when targeting an output state with the same mana as that of the corresponding input state within the probabilistic Gaussian conversion protocol. The squeezing of the target cubic phase state is fixed to be 5 dB. Here  $\theta$  is the beam-splitter parameter,  $\xi$  is the squeezing strength,  $q_{\beta}$  is the position displacement of the ancillary displaced squeezed state, and *d* is the displacement of the output state along the *p* direction.

Triplicity	Mana <sub>in</sub>	Fidelity	Probability	θ	$q_{eta}$	ξ	d	Mana <sub>out</sub>
0.1	0.1576	0.9971	0.0513	1.0133	0.8304	0.3257 (2.83 dB)	-0.9525	0.1103
0.125	0.3350	0.9866	0.0434	0.7992	1.2153	0.001 (0.01 dB)	-1.1104	0.1945
0.15	0.5737	0.9284	0.0508	0.6378	0.001	1.4184 (12.3 dB)	-1.3639	0.2197

## V. EXPERIMENTAL IMPLEMENTABILITY OF THE PROTOCOLS

In this section, we discuss the feasibility of our protocols in state-of the art experiments, based either on microwave circuits or on optical systems.

#### A. Microwave circuits

In superconducting microwave circuits, the field commonly referred to as circuit QED, nonlinear interactions between microwave photons are mediated by Josephson junctions or Josephson junction-based devices such as the superconducting quantum interference device (SQUID) [75,76]. Arranging Josephson junctions in loops allows for magnetic flux biasing. This, in turn, gives the possibility to drive different parametric processes when these devices interact with superconducting resonators or propagating microwaves. For our purposes, here we are going to restrict to the case of interacting resonant modes.

It is well established that in the linear regime of the SQUID, parametrically mediated interactions between microwave modes permit the engineering of Gaussian operations such as the squeezing and beam splitting required for this proposal [77–79]. The full set of linear operations follows trivially with the addition of monochromatic microwave tones that implement linear displacements. Finally, homodyne detection can be implemented via phase-sensitive parametric amplification [80]. The highest quantum efficiency reported today for microwave homodyne detection is about 0.7 [81]. For the particular case of our deterministic protocol, the resonator field would need to be released into a waveguide (in a controlled fashion) in order to subject it to the homodyne detection. This can be done, for instance, following Ref. [82].

In a similar way, higher-order processes can be exploited from the SQUID nonlinearity. Recently, the three-photon drive Hamiltonian giving rise to the trisqueezed state studied in this work, Eq. (5), has been realized experimentally [48,51]. The experiments by Chang et al. [51] have established the possibility to engineer strong degenerate as well as nondegenerate three-photon interactions in the microwave regime. Whereas their results correspond to the stationary state emerging in the continuous driving regime, their Hamiltonian engineering is by no means restricted to the latter. Therefore, it is possible to operate these devices in a gate-based regime, in which the degenerate three-photon interactions will give rise to the trisqueezed state as defined by Banaszek and Knight [54]. Evolving an initial vacuum state for a time  $\tau$  with the Hamiltonian  $g_3(\hat{a}^3 + \hat{a}^{\dagger 3})$  results in a trisqueezed state with triplicity  $t = g_3 \tau$ . Considering typical parameters corresponding to planar microwave architectures, we have estimated a threephoton strength  $g_3$  of a few megahertz. The corresponding resonator lifetimes imply operation times  $\tau$  of a few hundred nanoseconds in order to avoid dissipation effects.

Following this analysis, a figure of merit for the triplicity corresponds to  $t \sim 0.1$ , which we use throughout this paper.

Finally, a residual Kerr interaction that might be detrimental for the protocols presented here is unavoidable in these implementations. In what follows, we analyze the effect of the residual Kerr term on our probabilistic conversion protocol, namely, how the fidelity between the output and target states decreases with an increasing residual Kerr nonlinearity strength. Later, we interpret these fidelities in operational terms. For this, the output state is used in a gate teleportation gadget in order to exert a non-Gaussian gate on an input state. We assess whether the presence of nonidealities has a detrimental effect on the gate fidelity.

#### 1. Fidelity in the presence of residual Kerr interactions

In order to assess the robustness of our probabilistic conversion protocol (outlined in Sec. IV) against imperfections in the input state due to the residual Kerr interaction  $K\hat{a}^{\dagger 2}\hat{a}^2$ , we repeat the fidelity optimization over the circuit parameters when we introduce a Kerr deformation in the input state for different Kerr strengths *K*. We perform this analysis for the probabilistic protocol because it is the one yielding the highest conversion fidelity. The results are shown in Fig. 9. We plot the output fidelities as a function of the input fidelity when the input state is a trisqueezed state generated in the presence of residual Kerr nonlinearities. The input fidelity refers to the fidelity of a perfect trisqueezed state. In order to compare with the result in

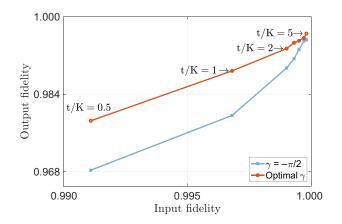


FIG. 9. Output fidelity as a function of the input fidelity when the input state is a trisqueezed state generated in the presence of residual Kerr interaction. After relaxing the condition of fixed  $\gamma$ , higher output fidelities can be achieved. This implies that the main effect of the Kerr effect is an undesired rotation. The plot also shows that, for a relevant ratio of the triplicity and Kerr strengths that is accessible experimentally, namely t/K = 2, the fidelity of conversion is still very high, up to 0.993. Success probabilities vary between 5% and 13%.

the first row of Table III, we fix the triplicity t to 0.1 here. Since the Kerr term introduces not only a deformation, but also a rotation of the trisqueezed state, for this analysis, we also optimize on the parameter  $\gamma$  entering the probabilistic protocol, which we had previously fixed due to symmetry considerations.

From Fig. 9 we see that high fidelities can still be obtained for t/K > 1, i.e., when the Kerr interaction is weak compared to the triplicity, and, in particular, when the ratio  $t/K \simeq 2$ , which is a relevant value for the experiments in Ref. [51]. We conclude that our results still hold in the case where an unwanted Kerr nonlinearity introduced by the SQUID affects the generation of the trisqueezed state [51].

## 2. Operational interpretation of the achieved fidelities

One natural question stemming at this point is: how does the nonunity fidelity of the generated cubic phase state affect a quantum computation? In this section, we analyze how the output fidelity translates into a gate error when the cubic phase state generated with our protocol is used to implement a cubic phase gate onto an arbitrary state via gate teleportation.

Consider the gate-teleportation gadget in Fig. 10. We define the gate error  $\epsilon$  as the infidelity 1 - F between (i) the output state of the gate-teleportation gadget when we use as ancillary state the target (perfect) cubic phase state of our protocol, or (ii) the output state of the gate-teleportation gadget when we use as ancillary state the actual output state of our conversion protocol (see Appendix G for a formal definition and calculation). In this way, the infidelity between our target and output states is interpreted in an operational way. Since a similar analysis has shown to yield deceivingly small gate errors when the state onto which the gate is applied is a coherent state or a displaced squeezed state, following Ref. [40] we use instead a hard instance of an arbitrary state, namely a GKP state in the encoded  $|+\rangle$  state, which is expressed in the




FIG. 10. Sketch of the simplified gate-teleportation gadget to implement a cubic gate on an input GKP state  $|+_L\rangle$  using an ancillary state  $|\psi_c\rangle$ . The ancillary state  $|\psi_c\rangle$  can be either the cubic phase state that is the target of our conversion protocols,  $|\psi_c\rangle = e^{i\hat{r}\hat{q}^3}\hat{S}(\xi_{\text{target}})|0\rangle$ , or the actual output mixed state of our Gaussian conversion protocol  $\rho_{\text{cond}}$ , given in Eq. (23), for n = 0. In the former case the corresponding output state is denoted by  $|\tilde{\Psi}\rangle$ , while in the latter case the output state is a mixed state  $\tilde{\rho}$ . We consider postselection onto p = 0.

momentum representation as

$$|+_{L}\rangle = \frac{1}{N} \int dp \sum_{s=-\infty}^{\infty} e^{-\Delta^{2}(2s)^{2}\pi/2} e^{-(p-2s\sqrt{\pi})^{2}/2\Delta^{2}} |p\rangle$$
(25)

with  $\Delta$  the variance of the individual peaks in the GKP code [22] and N a normalization constant.

A numerical plot of the gate error as a function of the infidelity of the ancillary cubic phase state is provided in Fig. 11. The latter infidelity is accounted for by the residual Kerr interactions studied in Sec. V A 1. From the plot, we observe that the gate error does not increase significatively with decreasing ratio t/K, i.e., with an increasing infidelity due to the Kerr effect in the initial trisqueezed state.

We also observe that the gate error decreases when the squeezing of the GKP state on which we applied the gate upon increases or, equivalently, the variance  $\Delta$  decreases.

Note that a recent preprint shows that implementing a T gate on encoded GKP qubits via the use of a cubic phase state is unsuitable for reasonably squeezed GKP states [83]. However, the purpose of our analysis here is to show that using the state that is generated from our protocol for gate teleportation does not introduce a significant discrepancy with respect to the use of a cubic phase state. Cubic phase gates through gate teleportation are still relevant in the context of nonencoded quantum computing with continuous variables, e.g., within a CV noisy intermediate-scale quantum approach [5], to implement quantum gates beyond the regime of simulatable quantum computation.

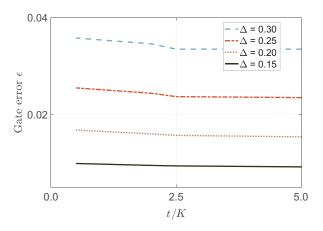


FIG. 11. Gate error as a function of t/K. As the Kerr effect is stronger, namely the ratio of the triplicity and Kerr strength t/K decreases, the error associated with using the cubic phase state at the output of our probabilistic conversion protocol in a teleportation gadget such as that of Fig. 10, instead of a perfect cubic phase state, increases.

#### **B.** Optical systems

In quantum optics, availability of ancillary squeezed states characterized by squeezing parameters ranging from a few to 15 dB [84,85], beam splitters, and homodyne detection, i.e., the elements composing our probabilistic conversion protocol introduced in Sec. IV, is well established. Hence, our probabilistic conversion protocol can be implemented with technology that is readily available in quantum optics labs. Inline squeezing, i.e., the application of a squeezing operation on a state different from the vacuum, as it is required by our first protocol, has been demonstrated [67], but is generally regarded as more challenging. In this sense, the probabilistic protocol presented in this paper appears to be easier to implement than the deterministic protocol when it comes to optical setups. Also, note that implementability of the present protocols in optical devices holds in contrast to the proposal of Hillmann et al. [5], who discussed the deterministic (gatebased) generation of a cubic phase state in the context of a specific microwave architecture.

Entanglement properties of triple-photon states—a three-mode version of our trisqueezed states, corresponding to the Hamiltonian  $a_1^{\dagger}a_2^{\dagger}a_3^{\dagger}$  + H.c.—have been studied theoretically in Ref. [86,87], while preliminary experimental results on the optical trisqueezed state have been reported in Ref. [58]. Third- and higher-order processes in spontaneous parametric down-conversion and other non-linear parametric interactions have also been analyzed theoretically in Refs. [88,89].

#### VI. CONCLUSIONS AND PERSPECTIVE VIEWS

In this paper, we have studied two Gaussian conversion protocols that allow for the conversion of an experimentally available non-Gaussian state, namely the trisqueezed state, into a known resource state for universal quantum computation over continuous variables, the cubic phase state.

Depending on the experimental setup and on the needs, one or the other conversion method might be preferable. Our first protocol presents the advantage of being deterministic, while requiring inline squeezing—possible in microwave setups, while challenging in quantum optical setups. On the other hand, our second protocol is probabilistic, but achieves higher fidelities and could be implemented using offline squeezing—therefore, feasible in various platforms, in particular, within both optical and microwave setups. The squeezing required in the two protocols, relative to the conversion with highest fidelity, are of the orders of 3.4 and 2.8 dB, respectively, both achievable in either microwave or optical devices.

In Sec. VA2 we have seen that it is possible to interpret operationally the infidelity of the generated state in terms of a gate error induced when using the generated state as an ancillary state to implement a non-Gaussian gate. However, in order to conclude unequivocally that the trisqueezed state is a universal resource, one needs to address the question as to whether in turn the resulting non-Gaussian gate, combined with Gaussian operations, allows one to implement fault-tolerant, universal quantum computation [22]. This can be assessed using the framework of Ref. [34], where the cubic phase gate is used in combination to Gaussian resources in order to implement approximate GKP states in a self-consistent way. In this way, the use of qubit error-correction codes concatenated to the GKP code allows one to determine a target fidelity for the generated GKP states. This target fidelity, in turn, is translated into a requirement for the fidelity of the required cubic phase gates. We leave this analysis for future work.

Finally, note that the approach that we have developed for the study of our probabilistic protocol, namely the calculation of the output fidelity provided in Appendix D, Eq. (D21), combined with the numerical optimization tools detailed in Appendix B, are valid for arbitrary input state, ancillary state and target state. Therefore, our approach can be readily employed, upon replacement of the input and target wave functions, for the study of further arbitrary conversion protocols. The study of these extensions is an interesting perspective stemming from our work. Ultimately, Gaussian conversion protocols can shed light on the resourcefulness of generic non-Gaussian states for universal quantum computation.

### ACKNOWLEDGMENTS

O.H. and Y.Z. contributed equally to this work. We thank Chris Wilson, Timo Hillmann, Laura García-Álvarez, and Simone Gasparinetti for fruitful discussions. G.F. acknowledges support from the Swedish Research Council (Vetenskapsrådet) through the project grant QuACVA. F.Q., Y.Z., G.F., and O.H. acknowledge support from the Knut and Alice Wallenberg Foundation through the Wallenberg Center for Quantum Technology (WACQT). The numerical computations were performed on resources at Chalmers Centre for Computational Science and Engineering provided by the Swedish National Infrastructure for Computing.

## **APPENDIX A: GATE TELEPORTATION**

In this appendix we derive how the Gaussian feedforward operations, necessary in order to implement a deterministic cubic phase gate via gate teleportation, are effected by the use of an ancillary trisqueezed state, instead of a cubic phase state. In order to derive these corrections, we use our deterministic conversion protocol developed in Sec. III B.

The gadget used for gate teleportation can be seen in Fig. 12. When one wants to use the trisqueezed state as a resource for implementing a cubic phase gate, according to our symplectic conversion protocol, a gadget such as that

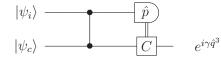


FIG. 12. Sketch of the standard gate-teleportation gadget to implement the cubic phase gate on an input state  $|\psi_i\rangle$  with the cubic phase state  $|\psi_c\rangle = e^{ir\hat{q}^3}\hat{S}(\xi_{\text{target}})|0\rangle$ .

shown in Fig. 13 can be used. However, it is also possible to commute the squeezing and displacement operators appearing in the top circuit through the  $\hat{C}_Z$  gate. Since these operators do not commute, this yields modified Gaussian corrections that can be obtained by computing the commutators between  $\hat{C}_Z$  and  $\hat{S}$ , and  $\hat{C}_Z$  and  $\hat{D}$ . The operations are defined as

$$\begin{split} \hat{C}_Z &= e^{i\hat{q}\otimes\hat{q}},\\ \hat{S} &= \mathbbm{1} \otimes e^{-is(\hat{q}\hat{p}+\hat{p}\hat{q})/2}\\ \hat{D} &= \mathbbm{1} \otimes e^{-i(q\hat{p}-p\hat{q})}. \end{split}$$

By representing the operators as a series, it is easy to see that we only need to calculate the action of

$$e^{-i\hat{q}\otimes\hat{q}}(\mathbbm{1}\otimes\hat{p})e^{i\hat{q}\otimes\hat{q}} = \mathbbm{1}\otimes\hat{p} + [-i\hat{q}\otimes\hat{q},\mathbbm{1}\otimes\hat{p}]$$
$$= \mathbbm{1}\otimes\hat{p} + \mathbbm{1}\otimes\mathbbm{1}.$$

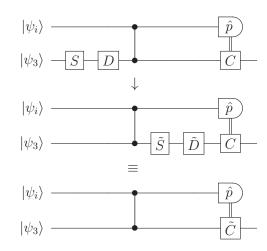


FIG. 13. Sketch of the modified teleportation gadget to implement the cubic phase gate using the trisqueezed state  $|\psi_3\rangle = e^{i(t^*\hat{a}^3 + i\hat{a}^{\dagger 3})} |0\rangle$ . The top circuit shows the gates needed to approximate the cubic phase state with a triple squeezed state. The last two depict the changes needed in the feed forward, with respect to the teleportation gadget of Fig. 12, if one wants to use the trisqueezed state directly.

Then we obtain

$$\begin{split} \tilde{D} &= \hat{C}_Z^{\dagger} \hat{D} \hat{C}_Z \\ &= \mathbb{1} \otimes e^{-i[q(\hat{p} + \mathbb{1}) - p\hat{q}]} \\ &= \mathbb{1} \otimes e^{-i(q\hat{p} - p\hat{q})} e^{-iq} \end{split}$$

and

$$\begin{split} \tilde{S} &= \hat{C}_{Z}^{\dagger} \hat{S} \hat{C}_{Z} \\ &= \mathbb{1} \otimes e^{-is[\hat{q}(\hat{p}+1)+(\hat{p}+1)\hat{q}]/2} \\ &= \mathbb{1} \otimes e^{-is(\hat{q}\hat{p}+\hat{p}\hat{q}+2\hat{q})/2} \\ &= (\mathbb{1} \otimes e^{-is(\hat{q}\hat{p}+\hat{p}\hat{q})/2})(\mathbb{1} \otimes e^{-is\hat{q}})(\mathbb{1} \otimes e^{-(1/2)[\cdot,\cdot]}) \\ &= (\mathbb{1} \otimes e^{-is(\hat{q}\hat{p}+\hat{p}\hat{q})/2})(\mathbb{1} \otimes e^{-i(s-s^{2}/2)\hat{q}}). \end{split}$$

These operations can be merged into the Gaussian feed-forward operations needed in the standard gate-teleportation gadget, resulting in a modified Gaussian feed-forward operation.

## APPENDIX B: DETAILS ON THE NUMERICAL OPTIMIZATION

In both the probabilistic and deterministic protocols, the fidelity is a relatively expensive function to evaluate numerically, making the numeric optimization challenging. To tackle this challenge, we turn to highperformance computing, and try different numerical optimization strategies. Furthermore, for each protocol, we develop three independent implementations that are benchmarked against each other, and against analytic calculations, to ensure numeric consistency. The first two codes are implemented in PYTHON and C++ to run in serial on CPUs, and the third code in CUDA [73,90] for highperformance computing and massive parallelization on NVIDIA Tesla V100 GPUs. The PYTHON code is run on personal computers (both laptop and desktop machines), while the C++ and CUDA codes are run both on personal computers and on a computer cluster.

For the probabilistic protocol, the PYTHON code used the library GPyOpt [91] and Bayesian optimization [92,93], while the C++ and CUDA codes used the library Thrust [94–96] and particle swarm optimization [97,98]. For the deterministic protocol, the PYTHON code used the library QuTiP [99,100] with Broyden–Fletcher–Goldfarb–Shanno (BFGS) optimization [101–104], while the C++ and CUDA codes used the libraries Thrust, Armadillo [105,106], and OptimLib [107] with both particle-swarm optimization and differential evolution optimization [108]. Both particle-swarm optimization are inspired by natural evolution, and are chosen

TABLE IV. The bounds for optimizing parameters.

$\overline{\theta}$	$q_{eta}$	ξ	d
$[0, \pi/2]$	[0, 1.5]	[0, 1.5]	[-3,0]

because they are versatile methods with good performance in higher dimensions, and are easy to parallelize efficiently. In contrast to many quasi-Newton methods, they do not rely on the gradient of the objective function (the function to be minimized, i.e., one minus the fidelity), and can get out of local minima. Similarly, Bayesian optimization does not rely on the gradient, and is chosen as it is a powerful and popular method for global optimization. BFGS, which is a quasi-Newton method, is chosen for comparison. Some of these methods are described in greater detail below.

In the end, all implementations give the same results for the same choice of input parameters, and all the optimization methods eventually find the same maxima in the fidelity. The CUDA implementation manages to properly harness the performance of the GPUs [74], and is therefore more than an order of magnitude faster than the C++ implementation (measured in the number of fidelities evaluated per second), which in turn is more than an order of magnitude faster than the PYTHON implementation.

Since the integrands in Eqs. (14) and (24) behave smoothly as a function of the integration parameters, the triple integrals in the deterministic and probabilistic Gaussian conversion protocols can be calculated using standard numeric integration. In both optimization algorithms, we limit the range of the optimization parameters according to Table IV. The bounds for the displacement are limited by the probability, which decreases exponentially with the displacement of the input state.

In both optimization algorithms, we limit the range of the optimization parameters according to the following arguments. We adjust  $\theta$  between  $[0, \pi/2]$  as the sign of  $\cos \theta$  and  $\sin \theta$  does not play a role in the fidelity and probability. Considering that the position range of our target states is around [-2, 2], we choose [0, 1.5] as the displacement range of the ancillary displaced squeezed state  $q_{\beta}$  and [-3, 0] as the range for the displacement operator *d*. Since the value of the current record for squeezing is 15 dB in quantum optics, we set 1.5 as the bound of the squeezing strength in the ancillary squeezed state  $\xi$ , which corresponds to 13 dB.

We now explain the Bayesian and particle-swarm optimization strategies in greater detail.

#### 1. Bayesian optimization

Bayesian optimization [92,93] (BO) is a global optimization algorithm that is applied for the search of optimal parameters in computationally expensive functions. The general BO algorithm iterates between function evaluations and predictions about optimal parameters, and terminates when a certain number of iterations has been executed. Writing the optimization parameters at iteration step *i* in a vector  $\mathbf{x}_i$ , BO tries to minimize the number of function evaluations by carefully selecting the next point  $\mathbf{x}_{i+1}$  where to compute the objective function. In each iteration step, BO considers the complete history of so-far collected points  $\mathbf{x}_i$  and function evaluations.

The two main components of BO are (i) a prior probabilistic belief of an objective function and (ii) an acquisition function [109]. The prior probabilistic belief of the objective function is in general sampled from a Gaussian process. The obtained value of the objective function is then used in the acquisition function, which determines the optimization parameters for the next position  $\mathbf{x}_{i+1}$ . In our approach, we apply the square exponential kernel as a model of similarity in a Gaussian process, and the expected improvement criterion as an acquisition function. The maximal number of iterations is obtained empirically by running the algorithm several times and benchmarking with the optimal values predicted by particle swarm optimization. Our implementation uses the library GPyOpt [91] for BO.

### 2. Particle swarm optimization

Particle-swarm optimization (PSO) attempts to find the global maximum to an objective function by adjusting the trajectories of  $N_{PSO}$  individual particles. Each particle is described by a position vector  $\mathbf{x}_i$  whose components correspond to each of the optimization parameters  $\theta$ ,  $q_\beta$ ,  $\xi$ , and d. The particles are either distributed randomly or initialized on a grid in the landscape of optimization parameters. Additionally to the position vector, each particle is attributed with a velocity vector  $\mathbf{v}_i$  that iteratively updates the particle's position.

In standard PSO, the movement of particles depends on a stochastic and a deterministic component reflecting the trade-off between exploration and exploitation. To move from a current position at iteration step t to a next position at iteration step t + 1, each particle is attracted to the global best particle  $\mathbf{g}^*$  and its own best location  $\mathbf{x}_i^*$  in its past trajectory, while the full update also contains random numbers  $\varepsilon_1 \in (0, 1)$  and  $\varepsilon_2 \in (0, 1)$ . Introducing the learning parameters  $\alpha$  and  $\beta$ , the velocity and position at iteration step t + 1 follow from the equations [98]

$$\mathbf{v}_i^{t+1} = \Omega_t \mathbf{v}_i^t + \alpha \varepsilon_1 (\mathbf{g}^* - \mathbf{x}_i^t) + \beta \varepsilon_2 (\mathbf{x}_i^* - \mathbf{x}_i^t), \qquad (B1)$$

$$\mathbf{x}_i^{t+1} = \mathbf{x}_i^t + \mathbf{v}_i^t, \tag{B2}$$

where  $\Omega_t \in (0, 1)$  is called the inertia function. In each iteration step, we update the global best particle  $\mathbf{g}^*$  and the best location in the history of each particle  $\mathbf{x}_i^*$ . Additionally, we ensure that the particles' positions stay within the boundaries of the optimization parameter. The PSO algorithm terminates when a predefined number of iterations  $N_{\text{iter}}$  has been executed. The number  $N_{\text{iter}}$  is empirically determined by running the simulation a few times for the same values, and observing that the maximum of the objective function converged to the same value with the same parameters. After every run, we check that most of the particles ended in the same position. We set the default value of  $N_{\text{iter}}$  to  $10^3$ .

GPUs allow for a massively parallel implementation of the PSO algorithm. In our implementation, we address each particle  $\mathbf{x}_i$  to a single thread on the GPU, such that a maximal number of  $N_{\text{PSO}} = 10^8$  particles can search in parallel for the optimal optimization parameters. The optimal fidelities and parameters in Fig. 8 and Table III are computed with  $N_{\text{iter}} = 10^2$ ,  $\alpha = 0.05$ , and  $\beta = 1.05$ , and we set the inertia function to  $\Omega_t = 0.5$ .

#### APPENDIX C: OPTIMAL PARAMETERS FOR THE DETERMINISTIC CONVERSION PROTOCOL

In this appendix we provide the results of the optimizations for the Gaussian maps corresponding to our deterministic conversion protocol introduced in Sec. III, in terms of the optimal parameters, that maximize the fidelity to the target state.

We start by noting that in order to speed up the numerical calculation of the characteristic function, it is useful to rewrite Eq. (10) using the Fock state basis as

$$\chi_{\rho}(\vec{r}) = \operatorname{Tr}\{\hat{D}(-\vec{r})\rho\} = \sum_{n,n'=0}^{\infty} \rho_{nn'} \langle n' | \hat{D}(-\vec{r}) | n \rangle. \quad (C1)$$

The matrix elements of the displacement operator appearing at the rhs of Eq. (C1) can now be written for  $m \ge n$  as [110]

$$\langle m | \hat{D}(\alpha) | n \rangle = \sqrt{\frac{n!}{m!}} e^{-|\alpha|^2/2} \alpha^{m-n} L_n^{m-n}(|\alpha|^2) \qquad (C2)$$

and for  $m \leq n$  as

$$\langle m | \hat{D}(\alpha) | n \rangle = \sqrt{\frac{m!}{n!}} e^{-|\alpha|^2/2} (-\alpha^*)^{m-n} L_m^{n-m}(|\alpha|^2), \quad (C3)$$

where the  $L_m^{n-m}(|\alpha|^2)$  are the associated Laguerre polynomials.

The results for the parameters yielding optimization of general Gaussian CP maps are given in Table V.

#### 1. Symplectic transformation

Here we show the symplectic transformations X that arise from of our optimization and yield the maximal values of the fidelity in Table I of the main text. The subindices correspond to the triplicity of the input trisqueezed state:

$$X_{0.1} = \begin{pmatrix} 1.2324 & 2 \times 10^{-7} \\ -4 \times 10^{-6} & 0.8114 \end{pmatrix},$$
  
$$X_{0.125} = \begin{pmatrix} 1.0002 & 4 \times 10^{-8} \\ 4 \times 10^{-7} & 0.9998 \end{pmatrix},$$
  
$$X_{0.15} = \begin{pmatrix} 0.7976 & -1 \times 10^{-6} \\ -5 \times 10^{-6} & 1.2538 \end{pmatrix}.$$

## APPENDIX D: ANALYTICAL DERIVATIONS OF THE OUTPUT STATE IN THE PROBABILISTIC PROTOCOL

In this appendix, we present the analytical derivation of the output state corresponding to the probabilistic protocol sketched in Fig. 4.

The input state of this protocol is

$$|\Psi_{\rm in}\rangle|\Psi_{\xi,\beta}\rangle = \int dq_1 \, dq_2 \, \Psi_{\rm in}(q_1)\Psi_{\xi,\beta}(q_2)|q_1,q_2\rangle. \quad (D1)$$

The wave function of a general ancillary displaced squeezed state Eq. (4) is given by [111]

$$\begin{split} \Psi_{\xi,\beta}(q) &= \langle q \, | \Psi_{\xi,\beta} \rangle \\ &= \langle q | e^{\beta \hat{a}^{\dagger} - \beta^* \hat{a}} e^{(\xi^*/2) \hat{a}^2 - (\xi/2) \hat{a}^{\dagger 2}} | 0 \rangle \\ &= \left(\frac{2}{\pi}\right)^{1/4} \frac{(1 - |\xi(\xi)|^2)^{1/4}}{\sqrt{1 - \zeta(\xi)}} \\ &\times e^{-[1 + \zeta(\xi)](q - q_{\beta})^2 / [1 - \zeta(\xi)] + 2ip_{\beta}(q - q_{\beta}/2)}, \quad (D2) \end{split}$$

where  $|q\rangle$  is an eigenstate of the quadrature operator  $\hat{q}$  with real eigenvalue q,  $\zeta(\xi) = \xi \tanh |\xi|/|\xi|$ , and we have introduced the notation  $\beta = q_{\beta} + ip_{\beta}$ . Note that in the case of a real squeezing parameter, the wave function of a displaced

TABLE V. Optimized parameters for different triplicity, cubicity pairs for the Gaussian CP map.

	Cubicity									
Triplicity	(5 dB)	$X_{11}$	$X_{12}$	$X_{21}$	X22	$Y_{11}$	$Y_{12}$	Y <sub>22</sub>	$l_q$	$l_p$
0.1	0.1558	1.4837	0.0004	-0.0004	0.67400	$2 \times 10^{-7}$	$-3 \times 10^{-10}$	$8 \times 10^{-8}$	$-9 \times 10^{-5}$	0.15865
0.125	0.2757	1.2786	0.0003	-0.0001	0.7821	$8 \times 10^{-7}$	$1 \times 10^{-7}$	$3 \times 10^{-7}$	0.0001	0.2275
0.15	0.4946	1.0570	-0.0005	-0.0004	0.9461	$3 \times 10^{-7}$	$-7 \times 10^{-8}$	$4 \times 10^{-8}$	-0.0002	0.3031

squeezed state reduces to [112]

$$\Psi_{|\xi|,\beta}(q) = \left(\frac{2}{\pi}\right)^{1/4} e^{|\xi|/2} \\ \times \exp\{[-e^{2|\xi|}(q-q_{\beta})^{2} + i2p_{\beta}q - ip_{\beta}q_{\beta}]\}.$$
(D3)

After the real-valued beam-splitter transformation  $U_{BS}^{R}$  $(2\theta)$ , we have

$$\Psi_{12}(\xi,\beta,\theta)\rangle = U_{\rm BS}^{R}(2\theta)|\Psi_{\rm in}\rangle|\Psi_{\xi,\beta}\rangle$$
$$= \int dq_1 dq_2 \Psi_{\rm in}(q_1)\Psi_{\xi,\beta}(q_2)|q_1'\rangle|q_2'\rangle, \ (D4)$$

where

$$|q_1'\rangle = |q_1\cos\theta - q_2\sin\theta\rangle,$$
 (D5)

$$|q_2'\rangle = |q_1\sin\theta + q_2\cos\theta\rangle.$$
 (D6)

Indicating with  $J(q'_1, q'_2)$  the Jacobian of the transformation, we have

$$\int dq_1 dq_2 F(q_1, q_2) = \int dq'_1 dq'_2 |J(q'_1, q'_2)| F(q'_1, q'_2),$$
(D7)

where, with a slight abuse of notation,  $F(q'_1, q'_2) =$  $F[q_1(q'_1, q'_2), q_2(q'_1, q'_2)]$ . Here we have

$$|J(q_1', q_2')| = \begin{vmatrix} \partial q_1 / \partial q_1' & \partial q_1 / \partial q_2' \\ \partial q_2 / \partial q_1' & \partial q_2 / \partial q_2' \end{vmatrix} = \begin{vmatrix} \cos \theta & \sin \theta \\ -\sin \theta & \cos \theta \end{vmatrix} = 1.$$

Hence, we can rewrite the state in Eq. (D4) as

$$\begin{split} |\Psi_{12}(\xi,\beta,\theta)\rangle &= \int dq_1 dq_2 \Psi_{\rm in}(q_1\cos\theta + q_2\sin\theta) \\ &\times \Psi_{\xi,\beta}(-q_1\sin\theta + q_2\cos\theta)|q_1\rangle|q_2\rangle, \end{split}$$
(D8)

where we have renamed  $q'_1 \rightarrow q_1, q'_2 \rightarrow q_2$ . After the phase rotation  $U_p(\gamma)$  on state  $|\Psi_{12}(\xi, \beta, \theta)\rangle$ , using the closure relation  $(1/\pi) \int |\alpha\rangle \langle \alpha | d\alpha^2 = I$  we obtain the state

$$U_{p}(\gamma)|\Psi_{12}(\xi,\beta,\theta)\rangle$$

$$=\frac{1}{\pi}\int dq_{1}dq_{2}d\alpha\Psi_{in}(q_{1}\cos\theta+q_{2}\sin\theta)$$

$$\times\Psi_{\xi,\beta}(-q_{1}\sin\theta+q_{2}\cos\theta)\langle\alpha|q_{2}\rangle|q_{1}\rangle|\alpha e^{-i\gamma}\rangle$$

$$\equiv|\Psi_{12}(\xi,\beta,\theta,\gamma)\rangle,$$
(D9)

where

$$\langle \alpha | q_2 \rangle = \left(\frac{2}{\pi}\right)^{1/4} e^{iab} e^{-2ibq_2} e^{-(q_2 - a)^2}$$
 (D10)

and  $\alpha = a + ib$ .

When we measure  $\hat{q}$  on the first mode with the outcome q, on the second mode, we obtain

$$\begin{split} |\Psi_{\text{out}}^{q}\rangle &= \langle q |\Psi_{12}(\xi,\beta,\theta,\gamma) \rangle \\ &= \frac{1}{\pi} \int dq_2 d\alpha \Psi_{\text{in}}(q\cos\theta + q_2\sin\theta) \\ &\times \Psi_{\xi,\beta}(-q\sin\theta + q_2\cos\theta) \langle \alpha | q_2 \rangle |\alpha e^{-i\gamma} \rangle. \end{split}$$
(D11)

We now introduce the finitely resolved homodyne operator [113,114]

$$\hat{Q}_n = \int_{q_n-\delta}^{q_n+\delta} dq |q\rangle \langle q|.$$
 (D12)

The density matrix operator  $\hat{\rho}_{n,\text{cond}}$  on mode 2 conditioned on the measurement outcome  $q_n$  on mode 1 can be expressed in terms of Eq. (D11) and is given by

$$\hat{\rho}_{n,\text{cond}} = \frac{\text{Tr}_{1}[\hat{Q}_{n} \otimes I_{2}|\Psi_{12}(\xi,\beta,\theta,\gamma)\rangle\langle\Psi_{12}(\xi,\beta,\theta,\gamma)|\hat{Q}_{n} \otimes I_{2}]}{\text{Prob}[q_{n}]}$$

$$= \frac{\int_{q_{n}-\delta}^{q_{n}+\delta} dq_{1}\langle q|\Psi_{12}(\xi,\beta,\theta,\gamma)\rangle\langle\Psi_{12}(\xi,\beta,\theta,\gamma)|q\rangle_{1}}{\text{Prob}[q_{n}]}$$

$$= \frac{1}{\text{Prob}[q_{n}]}\int_{q_{n}-\delta}^{q_{n}+\delta} dq|\Psi_{\text{out}}^{q}\rangle\langle\Psi_{\text{out}}^{q}|, \qquad (D13)$$

where  $Tr_1$  is the partial trace over mode 1, and the probability of obtaining an outcome  $q_n$  is expressed as

$$\begin{aligned} \operatorname{Prob}[q_n] \\ &= \langle \Psi_{12}(\xi,\beta,\theta,\gamma) | \, \hat{Q}_n \otimes I_2 | \Psi_{12}(\xi,\beta,\theta,\gamma) \rangle \\ &= \int_{q_n-\delta}^{q_n+\delta} dq \langle \Psi_{12}(\xi,\beta,\theta,\gamma) | q \rangle \langle q | \Psi_{12}(\xi,\beta,\theta,\gamma) \rangle \\ &= \frac{1}{\pi^2} \int_{q_n-\delta}^{q_n+\delta} dq \int dq_2 dq'_2 d\alpha d\alpha' \\ &\times \Psi_{\mathrm{in}}^*(q \cos \theta + q'_2 \sin \theta) \Psi_{\mathrm{in}}(q \cos \theta + q_2 \sin \theta) \\ &\times \Psi_{\xi,\beta}(q_2 \cos \theta - q \sin \theta) \\ &\times \Psi_{\xi,\beta}^*(q'_2 \cos \theta - q \sin \theta) \langle q'_2 | \alpha' \rangle \langle \alpha | q_2 \rangle \langle \alpha' | \alpha \rangle \\ &= \int_{q_n-\delta}^{q_n+\delta} dq \int dq_2 | \Psi_{\mathrm{in}}(q \cos \theta + q_2 \sin \theta) |^2 \\ &\times | \Psi_{\xi,\beta}(q_2 \cos \theta - q \sin \theta) |^2, \end{aligned}$$
(D14)

where we have used

$$\int d\alpha d\alpha' \langle q_2' | \alpha' \rangle \langle \alpha | q_2 \rangle \langle \alpha' | \alpha \rangle$$

$$= \int d\alpha d\alpha' \left(\frac{2}{\pi}\right)^{1/2} e^{iab} e^{-2ibq_2} e^{-(q_2 - a)^2} e^{-ia'b'}$$

$$\times e^{2ib'q_2'} e^{-(q_2' - a')^2} \exp\left(-\frac{|\alpha'|^2}{2} - \frac{|\alpha|^2}{2} + \alpha'^*\alpha\right)$$

$$= \pi^2 e^{-(q_2 - q_2')^2/2} \delta(q_2 - q_2'). \tag{D15}$$

Our fidelity can be written as

$$F_{q_n} = \langle \Psi_{\text{target}} | \hat{\rho}_{n,\text{cond}} | \Psi_{\text{target}} \rangle$$
  
=  $\frac{1}{\text{Prob}[q_n]} \int_{q_n-\delta}^{q_n+\delta} dq | \langle \Psi_{\text{target}} | \Psi_{\text{out}}^q \rangle |^2$ , (D16)

where the output state is given in Eq. (D11). We can write the overlap as

$$\begin{split} \langle \Psi_{\text{target}} | \Psi_{\text{out}}^{q} \rangle \\ &= \frac{1}{\pi} \int dq_{0} dq_{2} d\alpha \Psi_{\text{target}}^{*}(q_{0}) \Psi_{\text{in}}(q \cos \theta + q_{2} \sin \theta) \\ &\times \Psi_{\xi,\beta}(-q \sin \theta + q_{2} \cos \theta) \langle q_{2} | \alpha \rangle^{*} \langle q_{0} | \alpha e^{-i\gamma} \rangle, \end{split}$$
(D17)

where

$$\int d\alpha \langle q_2 | \alpha \rangle^* \langle q_0 | \alpha e^{-i\gamma} \rangle$$

$$= \sqrt{\frac{2}{\pi}} \pi \frac{1}{\sqrt{1 - e^{-2i\gamma}}}$$

$$\times \exp\{i \csc \gamma [-2q_0 q_2 + (q_0^2 + q_2^2) \cos \gamma]\}$$
(D18)

for  $\gamma \neq 0$ , and where the wave function of the target cubic phase state Eq. (6) is easily computed as

$$\Psi_{\text{target}}(q) = \langle q | \Psi_{\text{target}} \rangle$$
$$= \left(\frac{2}{\pi}\right)^{1/4} e^{\xi_{\text{target}/2}} e^{-e^{2\xi_{\text{target}}}q^2} e^{irq^3}. \quad (D19)$$

The wave function of the displaced target cubic phase state is then expressed as

$$\Psi_{\text{target}}(q,d) = \left(\frac{2}{\pi}\right)^{1/4} e^{\xi_{\text{target}/2}} e^{-e^{2\xi_{\text{target}}}q^2} e^{irq^3} e^{-iqd}.$$
(D20)

Finally, we obtain the expression for the fidelity by combining Eqs. (D13), (D17), and (D18):

$$F_{q_n}(q_n, \delta, \gamma, \theta, \xi, \beta) = \frac{\int_{q_n-\delta}^{q_n+\delta} dq |\langle \Psi_{\text{target}} | \Psi_{\text{out}}^q \rangle|^2}{\text{Prob}[q_n]}.$$
 (D21)

Here we have explicated the dependence on the squeezed state parameters, and

$$\begin{split} &\int_{q_n-\delta}^{q_n+\delta} dq |\langle \Psi_{\text{target}} | \Psi_{\text{out}}^q \rangle|^2 \\ &= \int_{q_n-\delta}^{q_n+\delta} dq \bigg| \int dq_0 dq_2 \Psi_{\text{target}}^*(q_0) \Psi_{\text{in}}(q\cos\theta + q_2\sin\theta) \\ &\times \Psi_{\xi,\beta}(-q\sin\theta + q_2\cos\theta) \\ &\times \sqrt{\frac{2}{\pi}} e^{i\csc\gamma[-2q_0q_2 + (q_0^2 + q_2^2)\cos\gamma]} \bigg/ \sqrt{1 - e^{-2i\gamma}} \bigg|^2. \end{split}$$
(D22)

#### APPENDIX E: WHICH PARAMETERS CONTROL WHICH PROPERTY OF THE OUTPUT STATE?

The symmetry of the Wigner function plays an important role in this optimization problem, and has a lot of applications, for instance, in the design of rotationally symmetric bosonic codes [115]. We now discuss, relative to the second protocol that we have introduced, the relationship between the tunable parameters of our protocol and the Wigner function of the output state.

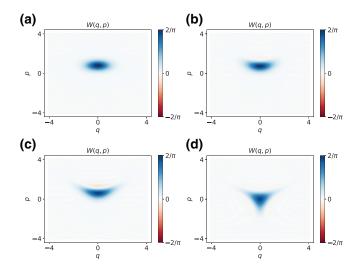


FIG. 14. Wigner function of the output state while changing  $\theta$  from 0° to 90°. The other parameters are shown in the first row of Table III. Note that Fig. 14(c) corresponds to the optimal result. Here (a)  $\theta = 0$ , (b)  $\theta = \pi/4$ , (c)  $\theta = 0.8987$ , (d)  $\theta = \pi/2$ .

In Fig. 14 we show that the amount of negativity in the output state increases with increasing  $\theta$ . This happens because  $\cos \theta$  and  $\sin \theta$  are the transmission and reflection coefficients of the beam splitter, respectively. If the trisqueezed state is mostly reflected then it is expected that the negativity in the output will be negligible. The cubicity in the output state on the lower rail will therefore be proportional to  $\sin \theta$ .

Another important property is revealed by Fig. 15. The Wigner negativity varies with the displacement parameter

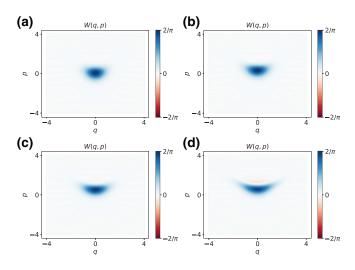


FIG. 15. The Wigner function of the output states for different values of the parameter  $q_{\beta}$ , corresponding to the displacement in position of the input ancillary displaced squeezed state. The other parameters correspond to those in the first row of Table III. Also, note that Fig. 15(d) corresponds to the optimal result. Here (a)  $q_{\beta} = 0$ , (b)  $q_{\beta} = 0.3$ , (c)  $q_{\beta} = 0.6$ , (d)  $q_{\beta} = 0.95$ .

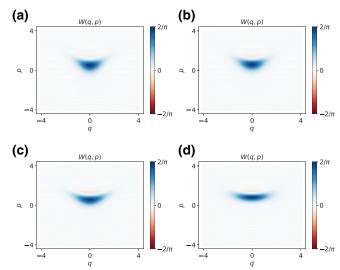


FIG. 16. Wigner function of the output states for different values of the parameter  $\xi$ , corresponding to the squeezing strength of the input ancillary displaced squeezed state. The other parameters correspond to those in the first row of Table III. Also, note that Fig. 16(c) corresponds to the optimal result. Here (a)  $\xi = 0.1 \text{ dB}$ , (b)  $\xi = 0.14 \text{ dB}$ , (c)  $\xi = 2.83 \text{ dB}$ , (d)  $\xi = 5.66 \text{ dB}$ .

of the ancillary displaced squeezed state: it becomes larger when the squeezed state is displaced further from the original point in the position direction. Similarly, the direction of the squeezing in the ancillary displaced squeezed state,  $\operatorname{Arg}(\xi)$ , affects the curvature of the main negative fringes. The width of the Wigner function is instead influenced by the strength of the parameter  $\xi$ .

Finally, Fig. 16 shows how the squeezing parameter in the ancillary displaced squeezed state impacts the output state. By increasing the squeezing parameter  $\xi$ , the output state becomes more squeezed.

#### APPENDIX F: INTERPRETATION OF THE PROBABILISTIC PROTOCOL

In this appendix, we aim at showing that the effect of the probabilistic protocol is to implement a deformed (filtered) squeezing on the input state, extending the findings of Sec. III B. For simplicity, we ignore the final phase rotation, and the output state in Eq. (D11) can thus be written as

$$\begin{split} \Psi_{\text{out}}^{q} \rangle &= \langle q | \Psi_{12}(\xi, \beta, \theta, \gamma) \rangle \\ &= \int dq_2 \Psi_{\xi,\beta}(-q\sin\theta + q_2\cos\theta) \\ &\times \Psi_{\text{in}}(q\cos\theta + q_2\sin\theta) | q_2 \rangle \\ &= \int dq_2 \Psi_{\xi,\beta}(-q\sin\theta + q_2\cos\theta) \\ &\times \Psi_{\text{in}}(q\cos\theta + q_2\sin\theta) | q_2 \rangle \end{split}$$

$$= \Psi_{\xi,\beta}(\cos\theta\hat{q}_2 - q\sin\theta)$$

$$\times \int dq_2 \Psi_{\rm in} \left[\sin\theta \left(q_2 + \frac{q\cos\theta}{\sin\theta}\right)\right] |q_2\rangle$$

$$= \Psi_{\xi,\beta}(\cos\theta\hat{q}_2 - q\sin\theta)\hat{D}(d_c)\hat{S}(s_c)$$

$$\times \int dq_2 \Psi_{\rm in}(q_2) |q_2\rangle$$

$$= \Psi_{\xi,\beta}(\cos\theta\hat{q}_2 - q\sin\theta)\hat{D}(d_c)\hat{S}(s_c) |\Psi_{\rm in}\rangle, \quad (F1)$$

where  $d_c \propto \cos \theta / \sin \theta$ ,  $|s_c| \propto |(\sin \theta - 1)|$ , and  $\Psi_{\xi,\beta}$ ( $\cos \theta \hat{q}_2 - q \sin \theta$ ) is a Gaussian filter [33,39,116]. Note that, for q = 0, we obtain a zero displacement. This situation is reminiscent of gate teleportation, but with an additional filtering factor.

## APPENDIX G: DERIVATION OF THE GATE ERROR FROM THE INFIDELITY OF THE ANCILLARY CUBIC PHASE STATE

We want to calculate the wavefunction of a GKP state  $|+_L\rangle$  after the teleportation gadget shown in Fig. 10. Consider first the case where the ancillary state is the cubic phase state given in Eq. (6), i.e., the target of our Gaussian conversion protocol. The wave function after the  $\hat{C}_Z$  gate is the given as

$$\begin{split} |\Psi\rangle &= \hat{C}_{Z} |+_{L}\rangle |\Psi_{\text{target}}\rangle \\ &= \int dq_{1}dq_{2} \langle q_{1} | |+_{L}\rangle \langle q_{2} | |\Psi_{\text{target}}\rangle e^{iq_{1}q_{2}} |q_{1}\rangle |q_{2}\rangle \\ &= \int dq_{1}dq_{2}dp \langle q_{1} | |+_{L}\rangle \langle q_{2} | |\Psi_{\text{target}}\rangle \\ &\times e^{iq_{1}q_{2}} \frac{e^{ipq_{1}}}{\sqrt{2\pi}} |p\rangle |q_{2}\rangle \,. \end{split}$$

Afterwards we have to measure  $\hat{p}$  on the first rail. For simplicity, we postselect on p = 0, so that there is no need for Gaussian corrections  $\hat{C}$ . Thus, we obtain

$$\begin{split} |\tilde{\Psi}\rangle &= \langle p = 0 | |\Psi\rangle \\ &= \frac{1}{\sqrt{2\pi}} \int dq_1 dq_2 \langle q_1 | |+_L\rangle \langle q_2 | |\Psi_{\text{target}}\rangle e^{iq_1q_2} | q_2\rangle \\ \end{split}$$
(G1)

with the wave function in the position representation given by

$$\tilde{\Psi}(q) = \langle q | \tilde{\Psi} \rangle = \frac{1}{\sqrt{2\pi}} \langle q | | \Psi_{\text{target}} \rangle \int dq' \langle q' | | +_L \rangle e^{iq'q}.$$

By replacing the explicit expression of the GKP state given in Eq. (25), we arrive at

$$\begin{split} \tilde{\Psi}(q) &= \frac{1}{N} \langle q | |\Psi_{\text{target}} \rangle \int dq' \langle q' | |+_L \rangle e^{iq'q} \\ &= \frac{1}{\tilde{N}} \langle q | |\Psi_{\text{target}} \rangle \int dq' \int dp \\ &\times \sum_{s=-\infty}^{\infty} e^{-\Delta^2 (2s)^2 \pi/2} e^{-(p-2s\sqrt{\pi})^2/2\Delta^2} e^{iq'(q-p)} \\ &= \frac{1}{\tilde{N}} \langle q | |\Psi_{\text{target}} \rangle \int dp \\ &\times \sum_{s=-\infty}^{\infty} e^{-\Delta^2 (2s)^2 \pi/2} e^{-(p-2s\sqrt{\pi})^2/2\Delta^2} \delta(q-p) \\ &= \frac{1}{\tilde{N}} \langle q | |\Psi_{\text{target}} \rangle \sum_{s=-\infty}^{\infty} e^{-\Delta^2 (2s)^2 \pi/2} e^{-(q-2s\sqrt{\pi})^2/2\Delta^2}, \end{split}$$
(G2)

where  $\tilde{N}$  is another normalization constant.

When instead we use as ancillary state the output state of our probabilistic conversion protocol  $\hat{\rho}_{cond}$  [corresponding to Eq. (23) with n = 0], we have to generalize to density matrix operators. The state after the  $\hat{C}_Z$  gate is then obtained as

$$\begin{split} \hat{\rho} &= \hat{C}_{Z}(|+_{L}\rangle \langle +_{L}| \otimes \hat{\rho}_{\text{cond}}) \hat{C}_{Z}^{\dagger} \\ &= \int dq_{1} dq_{2} dq_{3} dq_{4} \hat{C}_{Z}(|q_{1}\rangle \langle q_{1}| |+_{L}\rangle \langle +_{L}| |q_{2}\rangle \langle q_{2}| \\ &\otimes \langle q_{3}| \ \hat{\rho}_{\text{cond}} |q_{4}\rangle |q_{3}\rangle \langle q_{4}|) \hat{C}_{Z}^{\dagger} \\ &= \int dq_{1} dq_{2} dq_{3} dq_{4} e^{i(q_{1}q_{3}-q_{2}q_{4})} \\ &\times (|q_{1}\rangle \langle q_{1}| |+_{L}\rangle \langle +_{L}| |q_{2}\rangle \langle q_{2}| \\ &\otimes \langle q_{3}| \ \hat{\rho}_{\text{cond}} |q_{4}\rangle |q_{3}\rangle \langle q_{4}|), \end{split}$$

and after the measurement including postselection on p = 0,

$$\begin{split} \hat{\tilde{\rho}} &= \langle p = 0 | \hat{\rho} | p = 0 \rangle \\ &= \int dq_1 dq_2 dq_3 dq_4 e^{i(q_1 q_3 - q_2 q_4)} \\ &\times (\langle q_1 | | +_L \rangle \langle +_L | | q_2 \rangle \langle q3 | \hat{\rho}_{\text{cond}} | q_4 \rangle | q_3 \rangle \langle q_4 |). \end{split}$$

So, for the density matrix in position space, we obtain

$$\begin{aligned} \langle q | \, \hat{\tilde{\rho}} \, | q' \rangle \\ &= \langle q | \, \hat{\rho}_{\text{cond}} \, | q' \rangle \int dq_1 dq_2 e^{i(q_1 q - q_2 q')} \, \langle q_1 | \, | +_L \rangle \, \langle +_L | \, | q_2 \rangle \end{aligned}$$

$$= \langle q | \hat{\rho}_{\text{cond}} | q' \rangle \left( \int dq_1 e^{iq_1 q} \langle q_1 | | +_L \rangle \right)$$
$$\times \left( \int dq_2 e^{iq_2 q'} \langle q_2 | | +_L \rangle \right)^*$$
$$= \langle q | \hat{\rho}_{\text{cond}} | q' \rangle \left( \sum_{s=-\infty}^{\infty} e^{-\Delta^2 (2s)^2 \pi/2} e^{-(q-2s\sqrt{\pi})^2/2\Delta^2} \right)$$
$$\times \left( \sum_{m=-\infty}^{\infty} e^{-\Delta^2 (2m)^2 \pi/2} e^{-(q'-2m\sqrt{\pi})^2/2\Delta^2} \right).$$

The fidelity between the two GKP states after the teleportation gadget when using the perfect cubic phase state as input for the first and our state after the probabilistic protocol as input for the second is then given as

$$F = \langle \tilde{\Psi} | \tilde{\rho} | \tilde{\Psi} \rangle$$
  
=  $\int dq dq' \langle \tilde{\Psi} | q \rangle \langle q | \tilde{\rho} | q' \rangle \langle q' | \tilde{\Psi} \rangle,$  (G3)

where, using Eq. (23), we have

$$\langle q | \hat{\rho}_{\text{cond}} | q' \rangle = \frac{1}{\text{Prob}[0]} \int_{-\delta}^{\delta} dq'' \langle q | \Psi_{\text{out}}^{q''} \rangle \langle \Psi_{\text{out}}^{q''} | q' \rangle, \quad (\text{G4})$$

with  $|\Psi_{out}^q\rangle$  given by Eq. (22). The gate error can then be finally defined as  $\epsilon = 1 - F$ , with F given in Eq. (G3).

## APPENDIX H: INEFFICIENT HOMODYNE DETECTION AND PERFORMANCE OF THE PROBABILISTIC PROTOCOL

We now study the effects of inefficient homodyne detection in the probabilistic protocol.

## 1. Partial measurements and inefficient homodyne detection

We first model the effect of the inefficient homodyne measurement on one of the two modes of a generic twomode state. Given an initial state  $\rho$  and the positive operator valued measure (POVM)  $\{\hat{\Pi}_j = \hat{E}_j^{\dagger} \hat{E}_j\}$ , we denote by

$$\widetilde{\rho} = \frac{\widehat{E}_j \,\rho \widehat{E}_j^{\dagger}}{\operatorname{Tr}(\widehat{\Pi}_j \,\rho)} \tag{H1}$$

the normalized state after the measurement outcome j is obtained. Note that the denominator corresponds to the probability of obtaining the measurement outcome j,

$$\operatorname{Tr}(\hat{E}_{j}\,\rho\hat{E}_{j}^{\dagger}) = \operatorname{Tr}(\hat{E}_{j}^{\dagger}\hat{E}_{j}\,\rho) = \operatorname{Tr}(\hat{\Pi}_{j}\,\rho). \tag{H2}$$

In our case, we are dealing with a *partial measurement*, i.e., we consider a bipartite system  $\rho_{12}$  and the measurement is only applied to mode 1. In this case the state after

the measurement (with outcome i) is given by

$$\widetilde{\rho}_2 = \frac{\operatorname{Tr}_1[(\widehat{E}_j \otimes I)\rho_{12}(\widehat{E}_j^{\dagger} \otimes I)]}{\operatorname{Tr}[(\widehat{\Pi}_j \otimes I)\rho_{12}]}.$$
 (H3)

Now, the numerator can be rewritten as

$$\operatorname{Tr}_{1}[(\hat{E}_{j} \otimes I)\rho_{12}(\hat{E}_{j}^{\dagger} \otimes I)] = \operatorname{Tr}_{1}[(\hat{E}_{j}^{\dagger} \otimes I)(\hat{E}_{j} \otimes I)\rho_{12}]$$
$$= \operatorname{Tr}_{1}[(\hat{\Pi}_{j} \otimes I)\rho_{12}]. \quad (H4)$$

It is easy to verify that the cyclic property holds for the partial trace in this case (see Appendix I).

Following Ref. [117], the POVM corresponding to homodyne detection with efficiency  $\eta$  is given by

$$\hat{\Pi}_{\eta}(q) = \frac{1}{\sqrt{2\pi\Delta_{\eta}^2}} \int_{-\infty}^{+\infty} dq' e^{-(q'-q)^2/2\Delta_{\eta}^2} |q'\rangle\langle q'| \quad (\text{H5})$$

with

$$\Delta_{\eta}^2 = \frac{1-\eta}{4\eta}.$$
 (H6)

Note that, for  $\eta \to 1$ ,  $\Delta_{\eta}^2 \to 0$  and the Gaussian function in the integrand approaches a Dirac delta. In this case, we recover the projector  $\hat{\Pi}(q) = |q\rangle\langle q|$ .

As the probability of obtaining a single continuousvariable outcome  $q_n$  is negligible, we consider all possible results in a bin of half-width  $\delta$  around  $q_n$ . The corresponding POVM is

$$\begin{split} \hat{Q}_n(\delta,\eta) &= \int_{q_n-\delta}^{q_n+\delta} dq' \,\hat{\Pi}_\eta(q') \\ &= \frac{1}{\sqrt{2\pi\,\Delta_\eta^2}} \int_{q_n-\delta}^{q_n+\delta} dq' \\ &\qquad \times \int_{-\infty}^{+\infty} dq'' e^{-(q''-q')^2/2\Delta_\eta^2} |q''\rangle \langle q''|. \end{split}$$

# 2. Inefficient homodyne detection for the probabilistic cubic phase state protocol

Following the above sections, the conditioned state  $\rho_{\text{cond},2}$  upon an inefficient homodyne measurement with measurement outcome in  $[q_n - \delta, q_n + \delta]$  is given by

$$\rho_{\text{cond},2} = \frac{\text{Tr}_1[\{\hat{Q}(\eta,\delta) \otimes I\}\rho_{12}]}{\text{Tr}[\{\hat{Q}(\eta,\delta) \otimes I\}\rho_{12}]}$$
$$= \frac{\text{Tr}_1[\{\hat{Q}(\eta,\delta) \otimes I\}\rho_{12}]}{\text{Prob}[q_n]}$$

with 
$$\rho_{12} = |\Psi_{12}(\xi, \beta, \theta, \gamma)\rangle \langle \Psi_{12}(\xi, \beta, \theta, \gamma)|$$

The numerator corresponds to

$$Tr_{1}[\{\hat{Q}(\eta,\delta)\otimes I\}\rho_{12}] = \frac{1}{\pi^{2}\sqrt{2\pi\delta_{\eta}^{2}}} \int_{q_{n}-\delta}^{q_{n}+\delta} dq' \int_{-\infty}^{+\infty} dq dq_{2} dq_{4} d\alpha \, d\epsilon$$
$$\times \Psi_{in}(q\cos\theta + q_{2}\sin\theta)\Psi_{\xi,\beta}(-q\sin\theta + q_{2}\cos\theta)$$
$$\times \Psi_{in}^{*}(q\cos\theta + q_{4}\sin\theta)\Psi_{\xi,\beta}^{*}(-q\sin\theta + q_{4}\cos\theta)$$
$$\times \langle \alpha | q_{2} \rangle \langle \epsilon | q_{4} \rangle^{*} e^{-(q-q')^{2}/2\Delta_{\eta}^{2}} | \alpha e^{-i\gamma} \rangle \langle \epsilon e^{-i\gamma} |.$$

For the denominator, we instead have

$$\operatorname{Prob}[q_n] = \frac{1}{\sqrt{2\pi \,\Delta_\eta^2}} \int_{q_n-\delta}^{q_n+\delta} dq \int dq_1 dq_2$$
$$\times |\Psi_{\mathrm{in}}(q_1 \cos\theta + q_2 \sin\theta)|^2$$
$$\times |\Psi_{\xi,\beta}(-q_1 \sin\theta + q_2 \cos\theta)|^2$$
$$\times e^{-(q_1-q)^2/2\Delta_\eta^2}.$$

Finally, from these results we can calculate the fidelity

$$F = \langle \Psi_{\text{target}} | \rho_{\text{cond},2} | \Psi_{\text{target}} \rangle.$$

This can be reduced to

$$F = \frac{1}{\operatorname{Prob}[q_n]} \frac{1}{\pi^2 \sqrt{2\pi \Delta_\eta^2}} \times \int_{q_n-\delta}^{q_n+\delta} dq' \int_{-\infty}^{+\infty} dq e^{-(q-q')^2/2\Delta_\eta^2} I_1 \times I_1^*,$$

where

$$I_{1} = \int_{-\infty}^{+\infty} dq'' \, dq_{2} \, d\alpha \, \Psi_{\rm in}(q \cos \theta + q_{2} \sin \theta)$$
$$\times \Psi_{\xi,\beta}(-q \sin \theta + q_{2} \cos \theta) \langle \alpha | q_{2} \rangle$$
$$\times \langle q'' | \alpha e^{-i\gamma} \rangle \Psi_{\rm target}^{*}(q'').$$

Note that this corresponds to the overlap integral, Eq. (D17).

In Fig. 17, we show the effect of the efficiency  $\eta$  of the homodyne detection on the fidelity as well as on the success probability of our protocol for a fixed value of  $\delta$ . For  $\eta \rightarrow 1$ , we recover our previous results (see Fig. 6). As expected, the fidelity decreases with decreasing efficiency while, on the other hand, the success probability increases with it. The latter is expected as, from Eq. (H6), by decreasing  $\eta$  we project on a larger domain of quadrature eigenstates with equal weights. This effectively translates into an increased acceptance region. The added noise

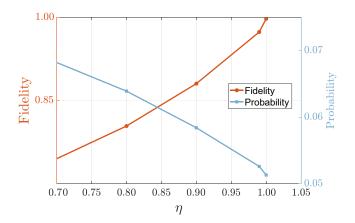


FIG. 17. Fidelity and success probability as a function of the efficiency of the homodyne detection  $\eta$ . The parameters in the circuit, including the value of the mana, correspond to the first row of Table III. Here, we set the half-width of the measurement bin  $\delta = 0.1$ .

of the inefficient homodyne detector could be removed by the phase sensitive amplification of the signal [117]. Homodyne detection efficiencies as high as 0.98 have been reported for which our probabilistic protocol still achieves a very high fidelity.

### APPENDIX I: PARTIAL TRACE AND CYCLIC PROPERTY

We begin by writing  $\rho_{12}$  in the Fock basis

$$\rho_{12} = \sum_{mnpq} \rho_{mnpq}(|m\rangle \langle n|)_1 \otimes (|p\rangle \langle q|)_2.$$

Now, consider

$$(\hat{A} \otimes I)\rho_{12} = \sum_{mnpq} \rho_{mnpq}(\hat{A}|m\rangle\langle n|)_1 \otimes (|p\rangle\langle q|)_2,$$
$$\rho_{12}(\hat{A} \otimes I) = \sum_{mnpq} \rho_{mnpq}(|m\rangle\langle n|\hat{A})_1 \otimes (|p\rangle\langle q|)_2,$$

where A is an arbitrary operator acting on mode 1. From here, it is straightforward to see that the partial trace on mode 1 yields the matrix element  $\langle n|\hat{A}|m\rangle$  in both cases. Therefore,

$$\operatorname{Tr}_1[(\hat{A} \otimes I)\rho_{12}] = \operatorname{Tr}_1[\rho_{12}(\hat{A} \otimes I)].$$

- A. Serafini, Quantum Continuous Variables: A Primer of Theoretical Methods (CRC Press, Boca Raton, 2017).
- [2] O. Pfister, Continuous-variable quantum computing in the quantum optical frequency comb, J. Phys. B: At., Mol. Opt. Phys. 53, 012001 (2020).

- [3] A. Blais, A. L. Grimsmo, S. M. Girvin, and A. Wallraff, in *Mesoscopic Physics meets Quantum Engineering* (World Scientific, London, 2019), p. 135.
- [4] A. L. Grimsmo and A. Blais, Squeezing and quantum state engineering with Josephson travelling wave amplifiers, npj Quantum Inf. 3, 20 (2017).
- [5] T. Hillmann, F. Quijandría, G. Johansson, A. Ferraro, S. Gasparinetti, and G. Ferrini, Universal Gate Set for Continuous-Variable Quantum Computation with Microwave Circuits, Phys. Rev. Lett. **125**, 160501 (2020).
- [6] A. Serafini, A. Retzker, and M. B. Plenio, Manipulating the quantum information of the radial modes of trapped ions: Linear phononics, entanglement generation, quantum state transmission and non-locality tests, New J. Phys. 11, 023007 (2009).
- [7] C. Flühmann, T. L. Nguyen, M. Marinelli, V. Negnevitsky, K. Mehta, and J. P. Home, Encoding a qubit in a trappedion mechanical oscillator, Nature 566, 513 (2019).
- [8] M. Schmidt, M. Ludwig, and F. Marquardt, Optomechanical circuits for nanomechanical continuous variable quantum state processing, New J. Phys. 14, 125005 (2012).
- [9] O. Houhou, H. Aissaoui, and A. Ferraro, Generation of cluster states in optomechanical quantum systems, Phys. Rev. A 92, 063843 (2015).
- [10] W. H. P. Nielsen, Y. Tsaturyan, C. B. Mller, E. S. Polzik, and A. Schliesser, Multimode optomechanical system in the quantum regime, Proc. Natl. Acad. Sci. 114, 62 (2017).
- [11] J. Stasińska, C. Rodó, S. Paganelli, G. Birkl, and A. Sanpera, Manipulating mesoscopic multipartite entanglement with atom-light interfaces, Phys. Rev. A 80, 062304 (2009).
- [12] D. F. Milne and N. V. Korolkova, Composite-cluster states and alternative architectures for one-way quantum computation, Phys. Rev. A 85, 032310 (2012).
- [13] Y. Ikeda and N. Yamamoto, Deterministic generation of Gaussian pure states in a quasilocal dissipative system, Phys. Rev. A 87, 033802 (2013).
- [14] K. R. Motes, B. Q. Baragiola, A. Gilchrist, and N. C. Menicucci, Encoding qubits into oscillators with atomic ensembles and squeezed light, Phys. Rev. A 95, 053819 (2017).
- [15] L. Aolita, A. J. Roncaglia, A. Ferraro, and A. Acín, Gapped Two-Body Hamiltonian for Continuous-Variable Quantum Computation, Phys. Rev. Lett. **106**, 090501 (2011).
- [16] J. Yoshikawa, S. Yokoyama, T. Kaji, C. Sornphiphatphong, Y. Shiozawa, K. Makino, and A. Furusawa, Invited article: Generation of one-million-mode continuousvariable cluster state by unlimited time-domain multiplexing, APL Photonics 1, 060801 (2016).
- [17] M. V. Larsen, X. Guo, C. R. Breum, J. S. Neergaard-Nielsen, and U. L. Andersen, Deterministic generation of a two-dimensional cluster state, Science 366, 369 (2019).
- [18] W. Asavanant, Y. Shiozawa, S. Yokoyama, B. Charoensombutamon, H. Emura, R. N. Alexander, S. Takeda, J.-i. Yoshikawa, N. C. Menicucci, H. Yonezawa, and A. Furusawa, Generation of time-domain-multiplexed twodimensional cluster state, Science **366**, 373 (2019).
- [19] F. Lenzini, J. Janousek, O. Thearle, M. Villa, B. Haylock, S. Kasture, L. Cui, H.-P. Phan, D. V. Dao, H. Yonezawa, P.

K. Lam, E. H. Huntington, and M. Lobino, Integrated photonic platform for quantum information with continuous variables, Sci. Adv. 4, eaat9331 (2018).

- [20] N. Ofek, A. Petrenko, R. Heeres, P. Reinhold, Z. Leghtas, B. Vlastakis, Y. Liu, L. Frunzio, S. M. Girvin, L. Jiang, M. Mirrahimi, M. H. Devoret, and R. J. Schoelkopf, Extending the lifetime of a quantum bit with error correction in superconducting circuits, Nature 536, 441 (2016).
- [21] A. Romanenko, R. Pilipenko, S. Zorzetti, D. Frolov, M. Awida, S. Belomestnykh, S. Posen, and A. Grassellino, Three-Dimensional Superconducting Resonators at T < 20 mK with Photon Lifetimes up to  $\tau = 2$  s, Phys. Rev. Appl. **13**, 1 (2020).
- [22] D. Gottesman, A. Kitaev, and J. Preskill, Encoding a qubit in an oscillator, Phys. Rev. A 64, 012310 (2001).
- [23] N. C. Menicucci, Fault-Tolerant Measurement-Based Quantum Computing with Continuous-Variable Cluster States, Phys. Rev. Lett. 112, 120504 (2014).
- [24] P. Campagne-Ibarcq, A. Eickbusch, S. Touzard, E. Zalys-Geller, N. E. Frattini, V. V. Sivak, P. Reinhold, S. Puri, S. Shankar, R. J. Schoelkopf, L. Frunzio, M. Mirrahimi, and M. H. Devoret, Quantum error correction of a qubit encoded in grid states of an oscillator, Nature 584, 368 (2020).
- [25] A. Ferraro, S. Olivares, and M. G. A. Paris, *Gaussian States in Quantum Information* (Bibliopolis, Napoli, 2005).
- [26] C. Weedbrook, S. Pirandola, R. Garcá-Patrón, N. J. Cerf, T. C. Ralph, J. H. Shapiro, and S. Lloyd, Gaussian quantum information, Rev. Mod. Phys. 84, 621 (2012).
- [27] G. Adesso, S. Ragy, and A. R. Lee, Continuous variable quantum information: Gaussian states and beyond, Open Syst. Inf. Dyn. 21, 1440001 (2014).
- [28] S. Lloyd and S. L. Braunstein, in Quantum Information with Continuous Variables (Springer, Dordrecht, 1999), p. 9.
- [29] F. Albarelli, M. G. Genoni, M. G. A. Paris, and A. Ferraro, Resource theory of quantum non-Gaussianity and Wigner negativity, Phys. Rev. A 98, 052350 (2018).
- [30] R. Takagi and Q. Zhuang, Convex resource theory of non-Gaussianity, Phys. Rev. A 97, 062337 (2018).
- [31] B. Q. Baragiola, G. Pantaleoni, R. N. Alexander, A. Karanjai, and N. C. Menicucci, All-Gaussian Universality and Fault Tolerance with the Gottesman-Kitaev-Preskill Code, Phys. Rev. Lett. 123, 200502 (2019).
- [32] H. Yamasaki, T. Matsuura, and M. Koashi, Cost-reduced all-Gaussian universality with the Gottesman-Kitaev-Preskill code: Resource-theoretic approach to cost analysis, Phys. Rev. Res. 2, 023270 (2020).
- [33] M. Gu, C. Weedbrook, N. C. Menicucci, T. C. Ralph, and P. van Loock, Quantum computing with continuousvariable clusters, Phys. Rev. A 79, 062318 (2009).
- [34] T. Douce, D. Markham, E. Kashefi, P. van Loock, and G. Ferrini, Probabilistic fault-tolerant universal quantum computation and sampling problems in continuous variables, Phys. Rev. A 99, 012344 (2019).
- [35] C. Flühmann, V. Negnevitsky, M. Marinelli, and J. P. Home, Sequential Modular Position and Momentum Measurements of a Trapped Ion Mechanical Oscillator, Phys. Rev. X 8, 021001 (2018).

- [36] S. Ghose and B. C. Sanders, Non-Gaussian ancilla states for continuous variable quantum computation via Gaussian maps, J. Mod. Opt. 54, 855 (2007).
- [37] K. Miyata, H. Ogawa, P. Marek, R. Filip, H. Yonezawa, J.-i. Yoshikawa, and A. Furusawa, Implementation of a quantum cubic gate by an adaptive non-Gaussian measurement, Phys. Rev. A 93, 022301 (2016).
- [38] F. Arzani, N. Treps, and G. Ferrini, Polynomial approximation of non-Gaussian unitaries by counting one photon at a time, Phys. Rev. A 95, 052352 (2017).
- [39] K. K. Sabapathy, H. Qi, J. Izaac, and C. Weedbrook, Production of photonic universal quantum gates enhanced by machine learning, Phys. Rev. A 100, 012326 (2019).
- [40] R. Yanagimoto, T. Onodera, E. Ng, L. G. Wright, P. L. McMahon, and H. Mabuchi, Engineering a Kerr-based Deterministic Cubic Phase Gate via Gaussian Operations, Phys. Rev. Lett. **124**, 240503 (2019).
- [41] M. Yukawa, K. Miyata, H. Yonezawa, P. Marek, R. Filip, and A. Furusawa, Emulating quantum cubic nonlinearity, Phys. Rev. A 88, 053816 (2013).
- [42] M. Dakna, T. Anhut, T. Opatrný, L. Knöll, and D.-G. Welsch, Generating Schrödinger-cat-like states by means of conditional measurements on a beam splitter, Phys. Rev. A 55, 3184 (1997).
- [43] J. Wenger, R. Tualle-Brouri, and P. Grangier, Non-Gaussian Statistics from Individual Pulses of Squeezed Light, Phys. Rev. Lett. 92, 153601 (2004).
- [44] V. Parigi, A. Zavatta, M. Kim, and M. Bellini, Probing quantum commutation rules by addition and subtraction of single photons to/from a light field, Science 317, 1890 (2007).
- [45] M. Hofheinz, E. M. Weig, M. Ansmann, R. C. Bialczak, E. Lucero, M. Neeley, A. D. O'Connell, H. Wang, J. M. Martinis, and A. N. Cleland, Generation of Fock states in a superconducting quantum circuit, Nature 454, 310 (2008).
- [46] R. W. Heeres, B. Vlastakis, E. Holland, S. Krastanov, V. V. Albert, L. Frunzio, L. Jiang, and R. J. Schoelkopf, Cavity State Manipulation Using Photon-Number Selective Phase Gates, Phys. Rev. Lett. 115, 137002 (2015).
- [47] G. Kirchmair, B. Vlastakis, Z. Leghtas, S. E. Nigg, H. Paik, E. Ginossar, M. Mirrahimi, L. Frunzio, S. M. Girvin, and R. J. Schoelkopf, Observation of quantum state collapse and revival due to the single-photon Kerr effect, Nature 495, 205 (2013).
- [48] I.-M. Svensson, A. Bengtsson, J. Bylander, V. Shumeiko, and P. Delsing, Period multiplication in a parametrically driven superconducting resonator, Appl. Phys. Lett. 113, 022602 (2018).
- [49] S. Touzard, A. Grimm, Z. Leghtas, S. O. Mundhada, P. Reinhold, C. Axline, M. Reagor, K. Chou, J. Blumoff, K. M. Sliwa, S. Shankar, L. Frunzio, R. J. Schoelkopf, M. Mirrahimi, and M. H. Devoret, Coherent Oscillations Inside a Quantum Manifold Stabilized by Dissipation, Phys. Rev. X 8, 021005 (2018).
- [50] A. Grimm, N. E. Frattini, S. Puri, S. O. Mundhada, S. Touzard, M. Mirrahimi, S. M. Girvin, S. Shankar, and M. H. Devoret, Stabilization and operation of a Kerr-cat qubit, Nature 584, 205 (2020).

- [51] C. W. S. Chang, C. Sabń, P. Forn-Dáz, F. Quijandrá, A. M. Vadiraj, I. Nsanzineza, G. Johansson, and C. M. Wilson, Observation of Three-Photon Spontaneous Parametric Down-Conversion in a Superconducting Parametric Cavity, Phys. Rev. X 10, 011011 (2020).
- [52] R. Lescanne, M. Villiers, T. Peronnin, A. Sarlette, M. Delbecq, B. Huard, T. Kontos, M. Mirrahimi, and Z. Leghtas, Exponential suppression of bit-flips in a qubit encoded in an oscillator, Nat. Phys. 16, 509 (2020).
- [53] S. L. Braunstein and R. I. McLachlan, Generalized squeezing, Phys. Rev. A 35, 1659 (1987).
- [54] K. Banaszek and P. L. Knight, Quantum interference in three-photon down-conversion, Phys. Rev. A 55, 2368 (1997).
- [55] V. V. Albert and L. Jiang, Symmetries and conserved quantities in Lindblad master equations, Phys. Rev. A 89, 022118 (2014).
- [56] Note that the value of the cubicity depends on the convention used. In our case, the values refer to  $\hbar = \frac{1}{2}$ .
- [57] The relation between the value of a quantity with respect to a reference value and its counterpart in decibels is  $\Delta_{dB} = -10\log_{10}(\Delta_0^2/\Delta^2)$ , where here, for instance,  $\Delta_0^2$ and  $\Delta^2$  are the variances of the vacuum and a squeezed state, respectively. Here, we have  $\hbar = \frac{1}{2}$ ,  $\Delta_0^2 = \frac{1}{4}$  and after applying the squeezing operator, Eq. (1), to the vacuum the variance of the  $\hat{q}$  quadrature is given by  $\Delta^2 = \exp[-2|\xi|]/4$ .
- [58] K. Bencheikh, F. Gravier, J. Douady, A. Levenson, and B. Boulanger, Triple photons: A challenge in nonlinear and quantum optics, C. R. Phys. 8, 206 (2007).
- [59] M. Brunelli and O. Houhou, Linear and quadratic reservoir engineering of non-Gaussian states, Phys. Rev. A 100, 013831 (2019).
- [60] A. Mari and J. Eisert, Positive Wigner Functions Render Classical Simulation of Quantum Computation Efficient, Phys. Rev. Lett. 109, 230503 (2012).
- [61] V. Veitch, S. A. H. Mousavian, D. Gottesman, and J. Emerson, The resource theory of stabilizer quantum computation, New J. Phys. 16, 013009 (2014).
- [62] R. Jozsa, Fidelity for mixed quantum states, J. Mod. Opt. 41, 2315 (1994).
- [63] G. De Palma, A. Mari, V. Giovannetti, and A. S. Holevo, Normal form decomposition for Gaussian-to-Gaussian superoperators, J. Math. Phys. 56, 052202 (2015).
- [64] F. M. Dopico and C. R. Johnson, Parametrization of the matrix symplectic group and applications, SIAM J. Matrix Anal. Appl. 31, 650 (2009).
- [65] K. E. Cahill and R. J. Glauber, Density operators and quasiprobability distributions, Phys. Rev. 177, 1882 (1969).
- [66] R. Filip, P. Marek, and U. L. Andersen, Measurementinduced continuous-variable quantum interactions, Phys. Rev. A 71, 042308 (2005).
- [67] Y. Miwa, J.-i. Yoshikawa, N. Iwata, M. Endo, P. Marek, R. Filip, P. van Loock, and A. Furusawa, Exploring a New Regime for Processing Optical Qubits: Squeezing and Unsqueezing Single Photons, Phys. Rev. Lett. 113, 013601 (2014).
- [68] M. A. Nielsen and I. L. Chuang, Programmable Quantum Gate Arrays, Phys. Rev. Lett. **79**, 321 (1997).

- [69] D. Gottesman and I. L. Chuang, Demonstrating the viability of universal quantum computation using teleportation and single-qubit operations, Nature 402, 390 (1999).
- [70] S. D. Bartlett and W. J. Munro, Quantum Teleportation of Optical Quantum Gates, Phys. Rev. Lett. 90, 117901 (2003).
- [71] J.-i. Yoshikawa, T. Hayashi, T. Akiyama, N. Takei, A. Huck, U. L. Andersen, and A. Furusawa, Demonstration of deterministic and high fidelity squeezing of quantum information, Phys. Rev. A 76, 060301 (2007).
- [72] M. Fuwa, S. Toba, S. Takeda, P. Marek, L. Mista, R. Filip, P. van Loock, J.-i. Yoshikawa, and A. Furusawa, Noiseless Conditional Teleportation of a Single Photon, Phys. Rev. Lett. 113, 223602 (2014).
- [73] NVIDIA Corporation, NVIDIA CUDA C programming guide (2019), version 10.2.
- [74] D. Matthews, Supercharge your data wrangling with a graphics card, Nature **562**, 151 (2018).
- [75] M. H. Devoret and J. M. Martinis, Implementing qubits with superconducting integrated circuits, Quantum Inf. Process. 3, 163 (2004).
- [76] X. Gu, A. F. Kockum, A. Miranowicz, Y.-x. Liu, and F. Nori, Microwave photonics with superconducting quantum circuits, Phys. Rep. 718–719, 1 (2017).
- [77] W. Wustmann and V. Shumeiko, Parametric resonance in tunable superconducting cavities, Phys. Rev. B 87, 184501 (2013).
- [78] W. Wustmann and V. Shumeiko, Nondegenerate parametric resonance in a tunable superconducting cavity, Phys. Rev. Appl. 8, 024018 (2017).
- [79] Y. Y. Gao, B. J. Lester, Y. Zhang, C. Wang, S. Rosenblum, L. Frunzio, L. Jiang, S. M. Girvin, and R. J. Schoelkopf, Programmable Interference between Two Microwave Quantum Memories, Phys. Rev. X 8, 021073 (2018).
- [80] C. Eichler, D. Bozyigit, and A. Wallraff, Characterizing quantum microwave radiation and its entanglement with superconducting qubits using linear detectors, Phys. Rev. A 86, 032106 (2012).
- [81] T. Walter, P. Kurpiers, S. Gasparinetti, P. Magnard, A. Potocnik, Y. Salathé, M. Pechal, M. Mondal, M. Oppliger, C. Eichler, and A. Wallraff, Rapid High-Fidelity Single-Shot Dispersive Readout of Superconducting Qubits, Phys. Rev. Appl. 7, 054020 (2017).
- [82] W. Pfaff, C. J. Axline, L. D. Burkhart, U. Vool, P. Reinhold, L. Frunzio, L. Jiang, M. H. Devoret, and R. J. Schoelkopf, Controlled release of multiphoton quantum states from a microwave cavity memory, Nat. Phys. 13, 882 (2017).
- [83] J. Hastrup, M. V. Larsen, J. S. Neergaard-Nielsen, N. C. Menicucci, and U. L. Andersen, arXiv:2009.05309 (2020).
- [84] H. Vahlbruch, M. Mehmet, K. Danzmann, and R. Schnabel, Detection of 15 dB Squeezed States of Light and their Application for the Absolute Calibration of Photoelectric Quantum Efficiency, Phys. Rev. Lett. 117, 110801 (2016).
- [85] Y. Cai, J. Roslund, G. Ferrini, F. Arzani, X. Xu, C. Fabre, and N. Treps, Multimode entanglement in reconfigurable

graph states using optical frequency combs, Nat. Commun. 8, 15645 (2017).

- [86] E. A. R. González, A. Borne, B. Boulanger, J. A. Levenson, and K. Bencheikh, Continuous-Variable Triple-Photon States Quantum Entanglement, Phys. Rev. Lett. 120, 043601 (2018).
- [87] A. Agustí, C. W. Sandbo Chang, F. Quijandría, G. Johansson, and C. M. Wilson, and C. Sabín, Tripartite Genuine Non-Gaussian Entanglement in Three-Mode Spontaneous Parametric Down-Conversion, Phys. Rev. Lett. 125, 020502 (2020).
- [88] C. Okoth, A. Cavanna, N. Y. Joly, and M. V. Chekhova, Seeded and unseeded high-order parametric downconversion, Phys. Rev. A 99, 043809 (2019).
- [89] D. Zhang, Y. Cai, Z. Zheng, D. Barral, Y. Zhang, M. Xiao, and K. Bencheikh, arXiv:2009.06348 (2020).
- [90] J. Nickolls, I. Buck, M. Garland, and K. Skadron, Scalable parallel programming with CUDA, Queue 6, 40 (2008).
- [91] The GPyOpt authors, Gpyopt: A bayesian optimization framework in python, http://github.com/SheffieldML/ GPyOpt (2016).
- [92] H. J. Kushner, A new method of locating the maximum point of an arbitrary multipeak curve in the presence of noise, J. Basic Eng. 86, 97 (1964).
- [93] J. Mockus, in *Bayesian Approach to Global Optimization* (Springer, Netherlands, 1989).
- [94] N. Bell and J. Hoberock, in *GPU Computing Gems Jade Edition*, Applications of GPU Computing Series, edited by W. Mei and W. Hwu (Morgan Kaufmann, Boston, 2012), p. 359.
- [95] K. Kaczmarski and P. Rzkażewski, in *New Trends in Databases and Information Systems*, edited by M. Pechenizkiy and M. Wojciechowski (Springer, Berlin, Heidelberg, 2013), p. 37.
- [96] E. Wynters, Examples from computational geometry that demonstrate the potential of using the thrust library to implement parallel processing on gpus, J. Comput. Sci. Coll. **28**, 148 (2013).
- [97] J. Kennedy and R. Eberhart, in *Proceedings of ICNN'95* - *International Conference on Neural Networks* (IEEE, Perth, 1995), Vol. 4, p. 1942.
- [98] X.-S. Yang, S. Deb, and S. Fong, in *Networked Digital Technologies*, edited by S. Fong, Communications in Computer and Information Science Vol. 136 (Springer, Berlin, Heidelberg, 2011).
- [99] J. Johansson, P. Nation, and F. Nori, QuTiP: An opensource Python framework for the dynamics of open quantum systems, Comput. Phys. Commun. 183, 1760 (2012).
- [100] J. Johansson, P. Nation, and F. Nori, QuTiP 2: A Python framework for the dynamics of open quantum systems, Comput. Phys. Commun. 184, 1234 (2013).
- [101] C. G. Broyden, The convergence of a class of double-rank minimization algorithms 1. General considerations, IMA J. Appl. Math. 6, 76 (1970).
- [102] R. Fletcher, A new approach to variable metric algorithms, Comput. J. 13, 317 (1970).
- [103] D. F. Shanno, Conditioning of quasi-Newton methods for function minimization, Math. Comput. 24, 647 (1970).
- [104] D. Goldfarb, A family of variable-metric methods derived by variational means, Math. Comput. 24, 23 (1970).

- [105] C. Sanderson and R. Curtin, Armadillo: A template-based C++ library for linear algebra, J. Open Source Software 1, 26 (2016).
- [106] C. Sanderson and R. Curtin, in *Proceedings of Mathematical Software – ICMS 2018* (Springer, Cham, 2018), p. 422.
- [107] K. O'Hara, Optimlib, https://github.com/kthohr/optim (2020).
- [108] R. Storn and K. Price, Differential evolution—A simple and efficient heuristic for global optimization over continuous spaces, J. Global Optimization 11, 341 (1997).
- [109] A. Ekström, C. Forssén, C. Dimitrakakis, D. Dubhashi, H. T. Johansson, A. S. Muhammad, H. Salomonsson, and A. Schliep, Bayesian optimization in *ab initio* nuclear physics, J. Phys. G: Nucl. Part. Phys. 46, 095101 (2019).
- [110] K. E. Cahill and R. J. Glauber, Ordered expansions in boson amplitude operators, Phys. Rev. 177, 1857 (1969).
- [111] V. V. Donodov and V. I. Mank'o, *Theory of Nonclassical States of Light* (CRC Press, London, 2003).

- [112] U. Leonhardt, Essential Quantum Optics: From Quantum Measurements to Black Holes (Cambridge University Press, New York, 2010).
- [113] M. G. A. Paris, M. Cola, and R. Bonifacio, Quantum-state engineering assisted by entanglement, Phys. Rev. A 67, 042104 (2003).
- [114] T. Douce, D. Markham, E. Kashefi, E. Diamanti, T. Coudreau, P. Milman, P. van Loock, and G. Ferrini, Continuous-Variable Instantaneous Quantum Computing is Hard to Sample, Phys. Rev. Lett. 118, 070503 (2017).
- [115] A. L. Grimsmo, J. Combes, and B. Q. Baragiola, Quantum Computing with Rotation-Symmetric Bosonic Codes, Phys. Rev. X 10, 011058 (2020).
- [116] K. K. Sabapathy and C. Weedbrook, ON states as resource units for universal quantum computation with photonic architectures, Phys. Rev. A 97, 062315 (2018).
- [117] M. Dall'Arno, G. M. D'Ariano, and M. F. Sacchi, Purification of noisy quantum measurements, Phys. Rev. A 82, 042315 (2010).