

RECEIVED: May 29, 2020 REVISED: August 31, 2020 ACCEPTED: October 6, 2020 PUBLISHED: November 10, 2020

RIP $Hb\bar{b}$: how other Higgs production modes conspire to kill a rare signal at the LHC

Davide Pagani,^a Hua-Sheng Shao^b and Marco Zaro^c

^aDESY, Theory Group,

Notkestrasse 85, 22607 Hamburg, Germany

^bLaboratoire de Physique Théorique et Hautes Energies (LPTHE), UMR 7589, Sorbonne Université et CNRS, 4 place Jussieu, 75252 Paris Cedex 05, France

^cINFN — Sezione di Milano & TIFLab, Via Celoria 16, 20133 Milano, Italy

E-mail: davide.pagani@desy.de, huasheng.shao@lpthe.jussieu.fr, marco.zaro@mi.infn.it

ABSTRACT: The hadroproduction of a Higgs boson in association with a bottom-quark pair $(Hb\bar{b})$ is commonly considered as the key process for directly probing the Yukawa interaction between the Higgs boson and the bottom quark (y_b) . However, in the Standard-Model (SM) this process is also known to suffer from very large irreducible backgrounds from other Higgs production channels, notably gluon-fusion (ggF). In this paper we calculate for the first time the so-called QCD and electroweak complete-NLO predictions for $Hb\bar{b}$ production, using the four-flavour scheme. Our calculation shows that not only the ggF but also the ZH and even the vector-boson-fusion channels are sizeable irreducible backgrounds. Moreover, we demonstrate that, at the LHC, the rates of these backgrounds are very large with respect to the "genuine" and y_b -dependent $Hb\bar{b}$ production mode. In particular, no suppression occurs at the differential level and therefore backgrounds survive typical analysis cuts. This fact further jeopardises the chances of measuring at the LHC the y_b -dependent component of $Hb\bar{b}$ production in the SM. Especially, unless y_b is significantly enlarged by new physics, even for beyond-the SM scenarios the direct determination of y_b via this process seems to be hopeless at the LHC.

Keywords: NLO Computations, QCD Phenomenology

ARXIV EPRINT: 2005.10277

Contents

1			
2			
	2.1	Complex mass scheme renormalisation and virtual matrix-element evalua-	
		tion in the 4FS	5
	2.2	Topologies contributing to the $Hb\bar{b}$ final state	6
	2.3	Renormalisation of the bottom Yukawa coupling and EW corrections	S
3	Nui	merical results	11
	3.1	Input parameters	11
	3.2	Inclusive results	13
		3.2.1 Description of the results	13
		3.2.2 Prospects on the y_b measurement	17
	3.3	Differential distributions	19
4	Con	nclusions	30

1 Introduction

Since the beginning of its operation the Large Hadron Collider (LHC) has disclosed an unprecedented amount of information on the nature of the Higgs boson. After having discovered this particle [1, 2], the ATLAS and CMS collaborations have also observed all the four main production modes [1–8]: gluon-fusion (ggF), vector-boson-fusion (VBF), vector-boson associated production (VH), and top-quark pair associated production $(t\bar{t}H)$. Moreover, many of the decay channels, $\gamma\gamma$, VV^* , $\tau^+\tau^-$ and $b\bar{b}$ have been observed, too. All these measurements has lead to a very clear statement: the properties of this particle are compatible with those of the Higgs boson of the Standard Model (SM) of elementary particles. Notably, the couplings of the Higgs boson have already been found to be compatible with the SM predictions at 15-20% accuracy for the case of the third-generation fermions and even at $\sim 5\%$ accuracy for the W and Z bosons [9, 10].

On the other hand, there is still large room for possible beyond-the-SM (BSM) effects. For instance, with the exception of the muon [11–14], couplings to the first two fermion generations are largely unconstrained. A similar situation is also present at the moment for the Higgs self coupling, for which only bounds of the order of 5-10 times the SM value have been obtained [15, 16]. In addition, the extracted value for a specific Higgs coupling depends on the assumptions on (the structure of) other interactions, both in the Higgs sector as well as in the top-quark or electroweak (EW) sector. For instance, Higgs production processes at the LHC are always measured in conjunction with specific decay

channels, including those still unconstrained. Therefore the extraction of the couplings in a given production mode is affected by those appearing in the decay channel, and vice versa. Moreover, branching ratios depend on the total decay width and in turn on all the other decay channels. For this reason, having independent measurements of various production processes can certainly improve the precision in the determination of a specific coupling, and meanwhile it allows to relax the underlying theoretical assumptions.

At the LHC, in the case of the bottom-quark Yukawa coupling (y_b) , a direct sensitivity can be in principle achieved both via the $H \rightarrow b\bar{b}$ decay or via the associate production of a Higgs boson together with a $b\bar{b}$ pair. While the $H \rightarrow b\bar{b}$ decay has already been observed in conjunction with VH production [5, 6, 17–20], no dedicated SM analysis has ever been performed by the ATLAS and CMS collaboration in order to measure the $Hb\bar{b}$ production process. Indeed, this process has an inclusive cross section that is comparable to the one of $t\bar{t}H$ production (e.g. ~ 0.5 pb at 13 TeV). However, at variance with $t\bar{t}H$ production, at least one b-jet has to be tagged in order to make it distinguishable from the inclusive Higgs-boson production process, whose production rate is ~ 100 times larger than $Hb\bar{b}$ production alone. The problem is that tagging a b-jet dramatically reduces the cross section, but as said this is an unavoidable procedure for obtaining a possible direct sensitivity on the bottom-quark Yukawa coupling. Without tagging any b-jet, even bottom-quark loops in ggF, which induce an indirect sensitivity on y_b , have a larger contribution: about -6% for the inclusive cross section and up to -10% for the Higgs boson at small transverse momentum [21–28].

In the past, *Hbb* production has nevertheless received a lot of attention from the theoretical community. Indeed, in BSM theories with an extended Higgs sector, such as the two-Higgs-doublet-model (2HDM) or the minimal-supersymmetric-SM (MSSM), the coupling of the Higgs boson to bottom quarks can be significantly enhanced. Moreover, in the context of higher-order QCD corrections, this process is particularly interesting also from a formal point of view. Featuring bottom quarks in the hard process, two different schemes can be adopted when performing perturbative calculations: the so-called four-flavour scheme (4FS) and five-flavour scheme (5FS). In the former, the bottom quark is considered as massive, while in the latter the bottom mass is set equal to zero.

In the 4FS, next-to-leading order (NLO) QCD predictions were firstly obtained in refs. [29, 30], then for MSSM-type couplings in ref. [31], and including supersymmetry (SUSY) QCD corrections in refs. [32, 33]. In the 5FS, many more results are present in the literature, since the higher-order perturbative calculations are technically much easier, owing to the smaller number of final-state particles. Indeed, corrections up to next-to-next-to-next-to-leading order (N³LO) QCD accuracy [34–37] are available. Distributions at the parton level were obtained for H+b and H+jet production at NLO in refs. [38, 39]. Next-to-next-to-leading order (NNLO) accuracy has been then reached for jet rates in ref. [40] and for fully differential distributions in ref. [41]. The spectrum of the Higgs boson transverse-momentum was studied analytically up to $\mathcal{O}(\alpha_s^2)$ in ref. [42], while resumming at NLO+NLL and NNLO+NNLL accuracy in refs. [43] and [44], respectively. For what concerns NLO QCD predictions matched to parton shower effects (NLO+PS), both the 4FS and the 5FS cases were studied for the first time within MADGRAPH5 AMC@NLO [45]

and subsequently also via the POWHEG [46] and SHERPA [47] approaches. Finally, at the level of the total cross section, differences between results obtained in the two schemes have been studied in refs. [48, 49] and then the state-of-the-art 4FS and 5FS predictions have been combined in refs. [50–53] and very recently in ref. [54], which matches the 5FS prediction at N³LO QCD accuracy and the 4FS prediction at NLO QCD.

The difficulties in the extraction of y_b via the measurement of Hbb production do not originate only from its very small cross section. In the 4FS, NLO QCD corrections to Hbb interfere with gluon-fusion Higgs production (at LO) with an extra emission of a bb pair (ggF+bb). This interference leads to a term proportional to y_by_t , where y_t is the top-quark Yukawa coupling [45]. Moreover, the LO diagrams of $ggF+b\bar{b}$ are infrared (IR) finite and lead to terms proportional to y_t^2 , when squared. The $y_t y_b$ term is non-negligible w.r.t. the term proportional to y_b^2 originating from the "genuine" $Hb\bar{b}$ production, and especially the y_t^2 term is much larger than the y_b^2 contribution. Both the $y_t y_b$ and y_t^2 terms have been calculated at NLO QCD accuracy in ref. [55]; if at least one b-jet is required, the $y_t y_b$ term is $\sim -20\%$ of the y_b^2 term, while the y_t^2 term is ~ 5 times the y_b^2 term. In this paper, we calculate the cross section of Higgs boson production in association with a bbpair, Hbb, at "complete-NLO" accuracy in the 4FS. In other words, we compute all the SM contributions from QCD and EW origin at the tree and one-loop level. The choice of the 4FS is driven by the fact that when EW corrections are taken into account, the SM relation between y_b and m_b cannot be ignored and therefore in the 5FS one must enforce $y_b = 0$. Complete-NLO predictions take into account not only the LO (order $\alpha_s^2 \alpha$), the NLO QCD (order $\alpha_s^3 \alpha$) and NLO EW (order $\alpha_s^2 \alpha^2$) corrections, but also all the possible terms of order $\alpha_s^m \alpha^{n+1}$ with $m, n \geq 0$ and m+n=2,3. Part of the NLO EW corrections (only the gluon-gluon initial-state contribution) has already been calculated also in ref. [56]. By considering complete-NLO predictions, new topologies open up on top of the aforementioned $qqF+b\bar{b}$ one. Terms with $n\geq 2$ include ZH production, with subsequent Z decay into a $b\bar{b}$ pair. Moreover, at order $\alpha_s\alpha^3$ even VBF configurations with Z bosons arise. In this paper we show, for the first time, that the numerical impact of these additional contributions is sizeable and sometimes even dominate, though they are formally suppressed by the small EW coupling constant. Especially, we show that the suppression of their relative contributions via ad hoc cuts inevitably strongly reduces also the total rates.

In our study, we demonstrate that the idea of directly extracting y_b from the measurement of $Hb\bar{b}$ at the LHC is substantially hopeless. The rates for this process are small and contaminated by terms that depend on y_t and the HZZ coupling. Reducing this contamination implies also a strong reduction of the cross section of the term depending only on y_b .

The aforementioned computation has been performed via the latest version of Mad-Graph5_aMC@NLO [57], which is public and has been extended in order to be able to calculate NLO EW corrections, and in general complete-NLO predictions, also in the 4FS. Since the results presented in this paper represent the first complete-NLO (and also NLO)

¹This new capability will be included in a future release of MADGRAPH5 AMC@NLO.

EW) computation performed in such a scheme, we will also discuss in the text the relevant technical aspects connected to the usage of the 4FS in NLO EW corrections.

The paper is organised as follows. In section 2 we describe our calculation set-up. The technical improvements performed for calculating complete-NLO predictions in the 4FS via MadGraph5_aMC@NLO are documented in section 2.1. In section 2.2 we describe the different topologies entering our calculation at different perturbative orders and in section 2.3 we discuss the problems related to the $\overline{\rm MS}$ renormalisation of y_b , when EW corrections are present. Numerical results are presented in section 3. Input parameters are given in section 3.1, while numerical results at the inclusive and differential level are presented and commented in details in sections 3.2 and 3.3, respectively. The main phenomenological result of our work, i.e. the fact that the idea of directly extracting y_b from the measurement of $Hb\bar{b}$ at the LHC is substantially hopeless, is motivated in detail in section 3.2 and further corroborated by the analysis at the differential level in section 3.3. We give our conclusions and outlook in section 4.

2 Complete-NLO predictions for $Hb\bar{b}$ production

As mentioned in section 1, in this work we present the complete-NLO predictions for $Hb\bar{b}$ production at the LHC, namely, we exactly take into account all the one-loop and realemission corrections of QCD and EW origin. Expanding in powers of α_s and α , the first non-vanishing contribution to the cross section of $Hb\bar{b}$ production is of $\mathcal{O}(\alpha_s^2\alpha)$, and it is induced by tree-level $gg \to Hb\bar{b}$ and $q\bar{q} \to Hb\bar{b}$ diagrams. Complete-NLO predictions for $Hb\bar{b}$ production include all the $\mathcal{O}(\alpha_s^m\alpha^{n+1})$ contributions with $m, n \ge 0$ and m + n = 2, 3. Following the notation already used in refs. [57–65], the different contributions to any differential or inclusive cross section Σ can be denoted as:

$$\Sigma_{LO}(\alpha_s, \alpha) = \alpha_s^2 \alpha \Sigma_{3,0} + \alpha_s \alpha^2 \Sigma_{3,1} + \alpha^3 \Sigma_{3,2}$$

$$\equiv LO_1 + LO_2 + LO_3, \qquad (2.1)$$

$$\Sigma_{\text{NLO}}(\alpha_s, \alpha) = \alpha_s^3 \alpha \Sigma_{4,0} + \alpha_s^2 \alpha^2 \Sigma_{4,1} + \alpha_s \alpha^3 \Sigma_{4,2} + \alpha^4 \Sigma_{4,3}$$

$$\equiv \text{NLO}_1 + \text{NLO}_2 + \text{NLO}_3 + \text{NLO}_4.$$
(2.2)

The "standard" LO contribution is in our notation the LO₁, while the term "LO" is rather used for denoting the sum of all LO_i terms, consistently with eq. (2.1). Similarly, according to eq. (2.2), the term NLO is used to denote the sum of all NLO_i terms. Thus, the quantity LO + NLO corresponds to the complete-NLO predictions. Further definitions will be given also later in the text in eqs. (2.5)–(2.9); they constitute the quantities entering the phenomenological discussion of section 3.

The calculation has been performed via the latest version of the public code Mad-Graph5_aMC@NLO [57] (MG5_aMC hence-force), which enables the user to compute predictions at NLO EW and complete-NLO accuracy also in the 4FS, for a generic process in the SM or in any model for which the necessary counterterms are known. No $ad\ hoc$ customisation of the code has been put in place in order to perform this specific calculation for the $Hb\bar{b}$ final state.

Technical details about the evaluation of loops and the ultraviolet (UV) renormalisation procedure for EW corrections in the 4FS are explained in section 2.1. The IR singularities, in the MG5_AMC framework, [66], are dealt with via the FKS method [67, 68], which is automated in the module MADFKS [69, 70]. From the FKS side, the usage of the 4FS in conjunction with EW corrections does not pose additional difficulties; bottom quarks are massive and do not give rise to any collinear singularity. In practice, they are treated in the same way as top quarks. Initial-state bottom quarks are not present and IR divergences can be regulated according to the procedure explained in section 3 of ref. [57].

2.1 Complex mass scheme renormalisation and virtual matrix-element evaluation in the 4FS

In order to handle the intermediate resonances appearing in the Feynman diagrams, we adopt in our calculation the well-known complex mass scheme [71, 72], in which one has to modify the renormalisation conditions yielding complex-valued renormalised parameters. Beyond LO, the carry out of the complex renormalisation procedure becomes subtle and requires very careful treatments. In particular, ref. [57] has explored several important issues related to the computations at NLO in general. However, before this present publication, in the MG5_AMC framework NLO EW corrections and more in general complete-NLO predictions could be performed only in the 5FS, i.e., with massless bottom quarks. In order to perform the calculation of the complete-NLO predictions of any SM process in the 4FS, in particular $Hb\bar{b}$ as a case study in the present paper, we have extended the capabilities of MG5_AMC. Therefore, in this work we report also the new feature of MG5_AMC: NLO EW corrections and more in general complete-NLO predictions can also be obtained in the 4FS.

Technical difficulties, as already pointed out in ref. [57], are related to the presence of very different scales in the process and the use of the complex renormalisation conditions in it. The main concern here is that, since the complication arises from multiple-scale Feynman integrals, we have to take care of the analytic continuation from the first Riemann sheet to other sheets of two-point one-loop integrals appearing in the mass and wave-function UV renormalisation counterterms in the complex mass scheme. Instead of performing Taylor expansions in the simplified version (cf., e.g., section 6.6.3 in ref. [73]), our implementation follows a more rigorous approach, the so-called trajectory approach, first proposed in ref. [57]. The latter does not introduce additional approximations, following the original spirit of the complex mass scheme. However, the difference between the two is in general formally beyond NLO in the SM and thus numerically insignificant [74] for the SM particle's mass spectrum. On the contrast, for a general mass spectrum in, e.g., a BSM theory, the simplified version could fail to produce the correct result, while the trajectory approach always selects the correct Riemann sheets for the multivalued complex functions. The concrete realisation of the trajectory approach in our implementation has been given in the appendix E.2 of ref. [57]. More specifically, the numerical routines follow eqs. (E.44)–(E.47) in that appendix. We want to stress that although the general conceptual issues have already been extensively discussed in ref. [57], the novel aspect in the current paper is the first complex mass scheme realisation of 4FS in MG5 AMC, as well as

its validation² in the context of the general trajectory approach. Such an implementation will be publicly available in a future release of MG5_AMC.

The evaluation of one-loop virtual matrix elements in MG5_AMC is performed in the MadLoop module [66, 75], by using different types of techniques for Feynman one-loop integral reduction, namely, the integrand reduction (e.g., the so-called OPP [76] and Laurentseries expansion [77] methods) or tensor integral reduction [78–80] approaches. MadLoop is used to automatically generate the one-loop renormalised amplitudes and to evaluate them via dynamically switching among the different one-loop integral techniques by employing the public codes Cuttools [81], Ninja [82, 83] and Collier [84]. An independent in-house implementation of the OPENLOOPS optimisation [85] enables the boosting of the fast evaluations of the virtual matrix elements. Contrary to the 5FS, in the 4FS a worry may come from the possible numerical instability occurring in one-loop evaluations due to the smallness of the bottom quark. As an example, in our calculation (i.e. complete-NLO predictions for Hbb production) we find that the self-diagnostic and recovery strategies implemented in MadLoop5 [66] are already quite effective. Namely, 99.79% phase-space points have been successfully calculated by Ninja in the double precision, and the majority of the remaining unstable phase-space points have been successfully rescued by Collier and CutTools in the double precision, while only two phase-space points (amounting to one in hundred million events) have needed the quadruple precision architecture. No event has failed to be rescued.

2.2 Topologies contributing to the $Hb\bar{b}$ final state

In order to better understand the results of our calculation, it is first of all useful to describe the various topologies of the diagrams entering each perturbative order of the complete-NLO predictions, as summarised in table 1. The LO₁ originates from the "genuine" Hbb production process in the 4FS, i.e., topologies that feature a bottom-Higgs coupling, such as the one depicted in figure 1(a) for $qq \rightarrow Hb\bar{b}$. Also contributions from the quark-antiquark initial state are present at this order, figure 1(b), but their contribution is much smaller than those form the gluon-gluon initial state. The LO₃ receives contributions from "genuine" $Hb\bar{b}$ production via $\gamma\gamma \to Hb\bar{b}$ diagrams, but the $q\bar{q}\to Hb\bar{b}$ diagrams dominate at this order. Indeed, not only the $\gamma\gamma \to Hbb$ process is suppressed by the photon PDF, the $q\bar{q}\to Hbb$ diagrams contain an additional topology: $q\bar{q} \rightarrow ZH$ production with the subsequent $Z \rightarrow bb$ decay, see the diagram illustrated in figure 1(f). For this reason, being the Z boson typically on shell, the LO₃ contribution is not expected to be suppressed w.r.t. the LO₁ one by a factor of order $(\alpha/\alpha_s)^2$, as one may guess from a naive α_s and α power counting. On the other hand, LO₁ and LO₃ have completely different shapes at the differential level. The LO₂ instead receives contributions only from $g\gamma \rightarrow Hb\bar{b}$ diagrams (with a "genuine" Hbb topology) and therefore it is expected to be negligible in comparison to the LO₁ and the LO_3 .

Moving to NLO, we do not list here all the possible partonic initial states, but nonetheless we comment on the topologies appearing at any NLO_i order. On the one hand, NLO_1

²Several internal validations have been done from different angles. In particular, a systematic test introduced in the appendix E.1 of ref. [57] has been performed.

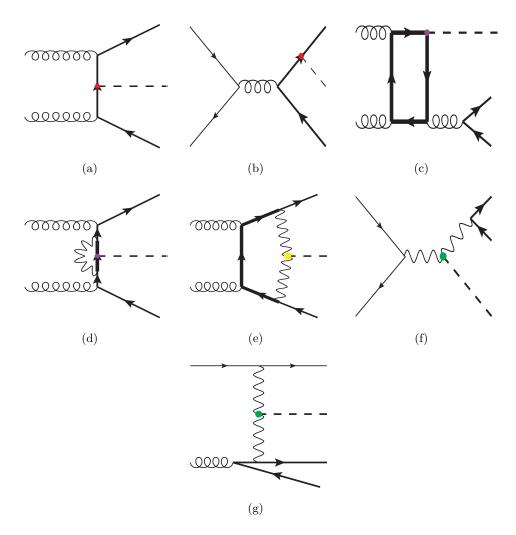


Figure 1. Representative Feynman diagrams appearing in the complete-NLO calculation for $Hb\bar{b}$ production. The thick, medium-thick and thin solid lines represent the top, bottom and light (anti)quarks, respectively. The dashed lines stand for the Higgs boson, the curly lines are gluons, and the wiggly lines are the weak bosons (W and Z). The red/violet/green/yellow bullets represent $Hb\bar{b}/Ht\bar{t}/HZZ/HWW$ interactions.

and NLO₂ can be viewed as the NLO QCD and NLO EW corrections to the "genuine" $Hb\bar{b}$ production, respectively. On the other hand, NLO₃ and NLO₄ can be viewed mainly as the NLO QCD and NLO EW corrections to the $Z(\to b\bar{b})H$ production, respectively. However also new topologies enter the calculation, inducing a sensitivity to new interactions.

NLO₁ receives a contribution from an additional topology: gluon fusion with an emission of a gluon splitting into a $b\bar{b}$ pair, $ggF+b\bar{b}$, giving rise to terms of order y_by_t . Similar contributions are also present in the NLO₂, where the $b\bar{b}$ pair instead emerges from a photon or Z-boson emission from the loop. At the same order, terms proportional to y_by_t can be induced also by diagrams such as the one in figure 1(d), which has a similar topology to the one shown in figure 1(a), but does not depend on y_b . Similarly, diagrams like the one in figure 1(e) can induce a sensitivity on the HWW interaction without depending

Perturbative order	Topologies
$LO_1 (\alpha_s^2 \alpha)$	$gg,qar{q}{ ightarrow}Hbar{b}$
$LO_2 (\alpha_s \alpha^2)$	$\gamma g \rightarrow H b ar{b}$
$LO_3 (\alpha^3)$	$q\bar{q}{ ightarrow}ZH(Z{ ightarrow}b\bar{b}), q\bar{q}, \gamma\gamma{ ightarrow}Hb\bar{b}$
Perturbative order	Topologies
$NLO_1 (\alpha_s^3 \alpha)$	$Hb\bar{b}, ggF + b\bar{b}$
$NLO_2 (\alpha_s^2 \alpha^2)$	$Hbar{b},gg\mathrm{F}\!+\!bar{b}$
$NLO_3 (\alpha_s \alpha^3)$	ZH, VBF
$NLO_4 (\alpha^4)$	ZH, VBF

Table 1. Topologies entering at LO, with initial states that are explicitly specified, and at NLO. As discussed in section 2.3, the terms proportional to $y_b y_t$ in NLO₁, emerging from the interference of $Hb\bar{b}$ and $ggF+b\bar{b}$ topologies, are not taken into account in our calculation.

on y_b . In general, EW corrections can potentially induce a sensitivity on any other SM electroweak interaction³ and in particular, in the case of the Higgs boson, on interactions different from y_b , with much larger coupling constants.

One of the most important findings of our work is that also the NLO₃ term receives a contribution from an additional new topology, namely, the VBF-like diagrams that appear at this order for the real-emission processes $gq \rightarrow Hb\bar{b}q$ (see a representative diagram in figure 1(g)); these diagrams are the 4FS counterpart of $qb\rightarrow Hqb$ contributions to VBF in the 5FS. For this reason, NLO₃ contributions are expected to be large and to have different shapes from the LO₃ ones. Similar VBF contributions are present in the NLO₄, where instead of a gluon, a photon is present in the initial state. Moreover, the argument of the previous paragraph regarding the sensitivity on additional EW interactions introduced by EW corrections applies also to the NLO₄. In this case, the dominant underlying tree-level topology is the VH one, figure 1(f), but also contributions coming from the $Hb\bar{b}$ topology, figure 1(b), with the gluon substituted by a γ/Z boson, are present. In conclusion, all the perturbative orders are in principle non-negligible and exhibit different shapes at the differential level.

We remind the reader that the loop-induced $ggF+b\bar{b}$ topology leads to very large contributions to the $Hb\bar{b}$ final-state. As discussed in ref. [55] these contributions involve terms proportional to y_t^2 and to y_by_t , where the latter, as already mentioned before, is part of the NLO₁ and originates from the interference of the $ggF+b\bar{b}$ and "genuine" $Hb\bar{b}$ topologies. The y_t^2 term is formally an NNLO QCD effect,⁴ but due to the $(y_t/y_b)^2$ enhancement w.r.t. the LO₁ it is numerically important, as also shown in section 3.2.2. Therefore, the presence of these y_t -dependent terms in addition of the very large (reducible) background due to ggF plus additional light jets, makes the extraction of y_b from $Hb\bar{b}$ measurement

³Also loop diagrams involving double-Higgs boson production with one Higgs decaying into a $b\bar{b}$ pair give a contribution to the NLO₂. However, they enter the calculation only via the interference with the tree-level "genuine" $Hb\bar{b}$ topology, where $b\bar{b}$ pairs never stem from a resonant Higgs propagator. Therefore, even setting $\Gamma_H = 0$, the singularity of such loop diagrams at $m(b\bar{b}) = m_H$ is integrable.

⁴See section 2.1 in ref. [55] for more details.

very challenging. The fact that two additional different topologies (ZH and VBF) are present and give sizeable contributions that depend on the HZZ coupling rather than on y_b , dramatically complicates the extraction of y_b from $Hb\bar{b}$ production at the LHC. As we will quantify better in section 3, given the smallness of the $Hb\bar{b}$ production cross section already at the inclusive level, possible extra selection cuts that reduce the dependence on y_t and the HVV coupling are not only difficult to design, but also end up in killing an already rare signal.

Before moving to the next section we comment on the reliability of the usage of the pure 4FS in the context of our study. As we will better explain in section 2.3, the two conditions $y_b \neq 0$ and $m_b = 0$ are inconsistent when EW corrections are taken into account. Thus, the 4FS remains the only possible choice for performing the computation of complete-NLO predictions to Hbb production. However, even considering only QCD corrections, one may argue that in such a scheme the perturbative convergence is jeopardised by the presence of large logarithms of the form $\alpha_s^n \log^k(Q/m_b)$ with n, k > 0, where Q is a hard scale involved in the process. For Hbb production, such potential large logarithms are only of initial-state origin and arise from the initial-state gluon splitting into a $b\bar{b}$ pair and subsequent gluon emissions from the b quarks, leading to the condition $k \leq n$. In our calculation, they appear both in the "genuine" Hbb topology (twice, once for each initial-state gluon) as well as in the VBF topology (only once). In the 5FS, these logarithms would be resummed and automatically incorporated in the evolution of the bottom-quark PDF, which would be the 5FS counterpart of the initial-state gluon splitting into a bb pair that is present in the 4FS diagrams. On the other hand, as it was in general shown in refs. [48, 49], the impact of these collinear logarithms is not very large unless the process is dominated by large-x dynamics. It was also shown that the typical scale Q entering the terms $\alpha_s^n \log^k(Q/m_b)$ in a 4FS calculation is considerably smaller than the naively expected value, i.e., the total invariant mass of the final-state (defined excluding the bottom quarks). The same argument also suggests the usage of a rather low value for the factorisation (and renormalisation) scale, as we will do in this work and specify in section 3.1. In conclusion, the combination of 4FS and 5FS predictions as done in refs. [50–54] is definitely important for improving the precision of the description of the contribution from the "genuine" Hbb topology, but not compulsory for providing a sensible prediction and the 4FS can be safely used for the purpose of our work.

A different kind of potentially large logarithms (of the form $\log^k(\mu_R/m_b)$ where μ_R is the renormalisation scale) instead arise from the renormalisation of m_b and y_b and have a huge impact, which cannot be neglected in our work, on the predictions for $Hb\bar{b}$. We discuss this subject in the next section.

2.3 Renormalisation of the bottom Yukawa coupling and EW corrections

An important issue in the calculation carried out here is the renormalisation condition for the parameter m_b , i.e., the mass of the bottom quark. In our calculation we adopt the complex mass scheme for the massive unstable particles (the W, Z and Higgs bosons and the top quark), the G_{μ} scheme for the electroweak interactions and the $\overline{\rm MS}$ scheme with four active flavours for α_s . The remaining renormalisation condition is the one concerning m_b , which enters the calculation both via the phase-space integration, since there are two on-shell bottom quarks in the final state, and via the matrix elements, especially via the y_b^2 dependence. The parameter y_b is the Yukawa of the bottom quark and in the SM $y_b = \sqrt{2}m_b/v$, where v is the Higgs vacuum expectation value. While in our calculation it is natural to set an on-shell condition for m_b itself, in the case of y_b the typical scale involved in the interaction is much larger, being of the order of the Higgs mass m_H . Performing a calculation of higher-order effects of purely QCD origin, the problem can be solved by treating y_b and m_b as independent parameters, with y_b renormalised in the $\overline{\rm MS}$ scheme at the renormalisation scale μ_R , and m_b on-shell. This strategy has shown an improved convergence of the perturbative series, automatically resumming in y_b large logarithms of the form $\log(\mu_R/m_b)$, and a reduction of the difference with the corresponding calculation in the 5FS. Moreover, it allows to independently vary y_b and m_b .

The problem arises from the fact that when EW corrections are calculated the SM relation $y_b = \sqrt{2}m_b/v$ must be enforced⁵ in order to have the cancellation of UV divergences. This fact has two consequences for a SM calculation at NLO EW or complete-NLO accuracy for $Hb\bar{b}$ production:

- in the 5FS $y_b = \sqrt{2}m_b/v = 0$ and therefore the computation is not feasible,
- in the 4FS the renormalisation condition for m_b fixes the renormalisation condition for y_b and vice versa.

Although the main phenomenological results of this paper are not strictly based on precision physics, namely percent or higher-level accuracy, a correct treatment of the input parameters for the LO₁ and NLO₁ is crucial in order to obtain sensible result; using $y_b = \sqrt{2}m_b^{\text{pole}}/v$ can lead to results larger by a factor of 2 to 3 than in the case of $y_b = \sqrt{2}m_b^{\overline{\text{MS}}}/v$.

In order to amend this situation, we adopt the following procedure. First of all, we perform the purely QCD calculation (LO₁ and NLO₁) by employing the $\overline{\rm MS}$ scheme for the Yukawa of the bottom $(y_b = \sqrt{2}m_b^{\overline{\rm MS}}/v)$, and the on-shell scheme for m_b . For this reason, it is important that the two input parameters, $m_b^{\overline{\rm MS}}(m_b^{\overline{\rm MS}})$ and $m_b^{\rm pole}$ respectively, are consistent. Following the recommendation from section IV.2.2.a of ref. [87], we adopt a one-loop QCD transition between the two schemes.⁶ At the same time, we exclude the contribution from interference terms between $ggF+b\bar{b}$ and $Hb\bar{b}$ topologies in NLO₁, which are proportional to y_by_t and have already been studied in ref. [55] at higher accuracy and shown to have a mild impact on the cross section. Second, we combine the calculation of the LO₁ and NLO₁ contributions in this scheme, dubbed LO₁ and NLO₁ respectively, with the remaining complete-NLO terms where the Yukawa of the bottom is renormalised

⁵This fact is strictly true in the SM. For example, in an effective-field-theory approach the relation $y_b = \sqrt{2}m_b/v$ can be modified while keeping the possibility of performing EW corrections, e.g., by adding a dimension-6 operator of the form $\frac{\Phi^{\dagger}\Phi}{\Lambda^2}\bar{Q}_L\Phi b_R$, where Φ is the Higgs doublet. However, the renormalisation conditions for this kind of calculation is much more involved, see e.g. ref. [86].

⁶The reason is that renormalons are present in the quantity $m_b^{\overline{\text{MS}}}(m_b^{\overline{\text{MS}}}) - m_b^{\text{pole}}$ and the perturbative series does not converge, as discussed in ref. [53]. Therefore, at variance with a general convergent series, the common lore "the higher is the precision the better it is" does not apply here.

on-shell $y_b = \sqrt{2}m_b^{\text{pole}}/v$. In doing so we do not simply add the different perturbative orders, but we combine them in a sort of multiplicative approach, namely, we first define

$$NLO_2^{\overline{MS}} \equiv NLO_2 \frac{LO_1^{\overline{MS}}}{LO_1}, \qquad (2.3)$$

and then

$$(\mathrm{LO} + \mathrm{NLO})^{\overline{\mathrm{MS}}} \equiv \mathrm{LO}_{1}^{\overline{\mathrm{MS}}} + \mathrm{NLO}_{1}^{\overline{\mathrm{MS}}}|_{y_{t}=0} + \mathrm{NLO}_{2}^{\overline{\mathrm{MS}}} + (\mathrm{LO}_{2} + \mathrm{LO}_{3} + \mathrm{NLO}_{3} + \mathrm{NLO}_{4}). \tag{2.4}$$

All quantities without a superscript in eqs. (2.3) and (2.4) are meant with m_b renormalised on shell, at variance with those with $\overline{\text{MS}}$.

Beside the renormalisation of the $Hb\bar{b}$ vertex, the NLO₂ term contains several other types of contributions, such as EW Sudakov logarithms that depend on y_b only via the underlying LO₁ contribution and therefore can be naturally rescaled by a factor $(m_b^{\overline{\text{MS}}}/m_b^{\text{pole}})^2$ in order to provide an improved prediction; the term NLO₂^{\overline{\text{MS}}} in eq. (2.3) precisely corresponds to the rescaling of the NLO₂ contribution by this factor. In principle one may think also to add a term NLO₂ × (NLO₁^{\overline{\text{MS}}}|_{y_t=0}/LO_1) as typically done in the multiplicative combination of NLO QCD and EW corrections. We have checked this alternative approach and found negligible differences with the results obtained via eq. (2.4). Finally, we remind the reader that the orders LO₃, NLO₃ and NLO₄ are dominated by ZH and VBF configurations, for which the issue concerning the renormalisation of the $Hb\bar{b}$ interaction is not relevant.

For simplicity, in the rest of the paper we will use also the notations defined in the following

$$LO_{QCD} \equiv LO_1^{\overline{MS}},$$
 (2.5)

$$LO \equiv LO_1^{\overline{MS}} + LO_2 + LO_3, \qquad (2.6)$$

$$NLO_{QCD} \equiv LO_1^{\overline{MS}} + NLO_1^{\overline{MS}}|_{y_t=0}, \qquad (2.7)$$

$$NLO_{QCD+EW} \equiv LO_1^{\overline{MS}} + NLO_1^{\overline{MS}}|_{y_t=0} + NLO_2^{\overline{MS}}, \qquad (2.8)$$

$$NLO_{all} \equiv (LO + NLO)^{\overline{MS}}$$
. (2.9)

3 Numerical results

3.1 Input parameters

We provide numerical results for proton-proton collisions at the LHC with a center-of-mass-energy of 14 TeV, as planned for the Run-III and the High-Luminosity run [88]. We perform the calculation using the complex mass scheme and the following input parameters⁷

$$m_Z = 91.15348 \text{ GeV},$$
 $\Gamma_Z = 2.4946 \text{ GeV},$ $m_W = 80.35797 \text{ GeV},$ $\Gamma_W = 2.08899 \text{ GeV},$ $\Gamma_H = 125.0 \text{ GeV},$ $\Gamma_H = 0,$ $\Gamma_H = 173.34 \text{ GeV},$ $\Gamma_L = 1.3692 \text{ GeV},$ (3.2)

⁷Beside m_b , the input parameters are the same of ref. [57]. See section 4.1 of this reference for more details.

where we have set $\Gamma_H = 0$ since there is an external on-shell Higgs in our calculation. EW interactions are renormalised in the G_{μ} -scheme with

$$G_{\mu} = 1.16639 \cdot 10^{-5} \text{GeV}^{-2}.$$
 (3.3)

We set the pole mass of the bottom quark to

$$m_b^{\text{pole}} = 4.58 \text{ GeV},$$
 (3.4)

which corresponds to

$$m_b^{\overline{\rm MS}}(m_b^{\overline{\rm MS}}) = 4.18 \text{ GeV},$$
 (3.5)

when the difference between the two schemes is evaluated at one-loop level, as motivated in section 2.3. We do not evaluate uncertainties related to the value of m_b ; they are discussed, e.g., in refs. [53, 54] and are of the order of a few percents.

For the factorisation scale μ_F and the renormalisation scale μ_R , which enters the definition of $\alpha_s(\mu_R)$ and $y_b = \sqrt{2} m_b^{\overline{\rm MS}}(\mu_R)/v$ in the NLO QCD calculation, we use a central value

$$\mu_0 = H_T/4, \quad H_T = \sum_i \sqrt{m_i^2 + p_T^2(i)},$$
(3.6)

where the index i runs over all the final-state particles. The μ_R dependence of α_s is directly taken from the PDF set employed in the calculation, while we evolve $m_b^{\overline{\rm MS}}(\mu_R)$ at four loop in QCD [89, 90]. Scale uncertainties are evaluated by independently varying the factorisation and renormalisation scale in the range $\mu_0/2 < \mu_F, \mu_R < 2\mu_0$.

Phase-space integration is performed with no constraints on the b-quark momenta. On the other hand, we will provide results for the full phase space as well by setting constraints on the number of b-jets and possibly light jets. Jets are clustered with the anti- k_T algorithm [91] as implemented in FASTJET [92], with the distance parameter R = 0.4. Jets are required to have $p_T > 30 \,\text{GeV}$ and pseudorapidity $|\eta| < 4.5$. Photons are clustered into jets and therefore also a real emission of a single photon can form a separate jet.⁸ In the case of jets that have at least a bottom quark or antiquark among their constituents, the requirement $|\eta| < 2.5$ has to be satisfied in order to be classified as b-jets, otherwise they are tagged as light jets. As we will discuss in section 3.2, we will also explore the effects of a jet-veto in the entire phase-space region $|\eta| < 4.5$.

Since we calculate NLO EW corrections, as discussed in section 2.2, processes featuring initial-state photons are present and therefore a parameterisation of the photon PDF is necessary. Furthermore NLO QED effects in PDFs evolution have to be taken into account. Even more important, the PDFs should be in the 4FS in order to correctly take into account QCD effects. However, to the best of our knowledge, at the moment there are no public PDF sets including NLO QED effects and a photon density in the 4FS. For this reason, we have checked the numerical impact of the photon PDF and NLO QED effects by comparing results obtained via the usage of the PDFs set NNPDF31_nnlo_as_0118_luxqed [93], which

⁸We remind the reader that in many LHC analyses a jet is defined with up to 99% of its energy of electromagnetic origin and up to 90% of it that can be carried by a single photon. See ref. [61] for further details on this subject.

is based on the PDF fit NNPDF3.1 [94] and the photon parameterisation of LUXQED [95, 96], and the PDF set NNPDF31_nnlo_as_0118, which includes neither a photon PDF nor NLO QED effects in the evolution. These two PDF sets are both in the 5FS, but this is irrelevant for the sake of estimating QED effects in the PDFs. We find that effects related to the QED evolution are of the order of 1% for LO₁, while the LO₂ term, which is purely γg -induced, gives a contribution that is 0.1% of the LO₁ one. Therefore, neglecting QED effects in PDFs is completely justified for the study carried out in this work. We conclude that we can safely use the PDF set NNPDF31_nnlo_as_0118_nf_41 which does not account for QED effects, but is designed for calculations in the 4FS. Nevertheless, we advocate the necessity to have public PDF sets including QED effects in the 4FS.

3.2 Inclusive results

We now turn to the presentation of results, starting from total cross sections for Hbb production at 14 TeV defined for different jet categories. In table 2, we list predictions computed at different perturbative accuracies, according to the definitions in eqs. (2.5)–(2.9). We show results for different selection cuts on b-jet multiplicities, namely,

- NO CUT: no restriction on the momenta of the final-state particles,
- $N_{ib} = 1$: exactly one b-jet, with and without a veto on light jets,
- $N_{j_b} \geq 1$: at least one b-jet, with and without a veto on light jets,
- $N_{j_b} \geq 2$: at least two b-jets.

At our accuracy, complete-NLO, there cannot be more than two *b*-jets and therefore $N_{j_b} \geq 2 \iff N_{j_b} = 2$. Numbers in parentheses refer to the case where the light-jet veto is applied. In the second column we show total rates for the central scales $\mu_F = \mu_R = \mu_0$, together with relative scale uncertainties, while in the third column we show the corresponding ratios with the central-scale LO_{QCD} predictions. The relative impact of the different perturbative orders is further documented in table 3, where the ratios of all the different contributions entering the complete-NLO predictions (NLO_{all}) divided by LO_{QCD} are separately displayed, see also eqs. (2.3), (2.4) and (2.9). We recall that LO₂ is exactly zero since we use a PDF set without a photon density, and therefore its contribution is not displayed in table 3. We also remind the reader that the term LO₁ is equivalent to LO_{QCD}, but with the Yukawa of the bottom renormalised on-shell, $y_b = \sqrt{2}m_b^{\text{pole}}/v$.

3.2.1 Description of the results

We start the discussion of the numerical results by commenting the numbers in tables 2 and 3 obtained without applying the light-jet veto. We will then move to the case with the

⁹In principle, one could use the PDF set NNPDF31_nnlo_as_0118_luxqed and remove the impact of the fifth flavour from the running of α_s and to the DGLAP equation for the PDF evolution in order to be consistent at NLO QCD accuracy. For instance, one may adopt a strategy similar to the one explained in section 2.2 of ref. [97], which is in turn based on ref. [98]. However, logarithms of the form $\log(\mu_{\rm F,R}/m_b^{\rm pole})$ would be present and not resummed, especially when varying the scale.

(1)	[m]	,	
accuracy (i)	σ_i [fb]	$\sigma_i/\sigma_{ m LO_{QCD}}$	cuts
LO_{QCD}	$297^{+55.9\%}_{-34.1\%}$	1.00	
LO	$399^{+42.9\%}_{-26.9\%}$	1.34	
NLO_{QCD}	$450^{+19.2\%}_{-20.7\%}$	1.51	NO CUT
NLO_{QCD+EW}	$442^{+18.5\%}_{-20.4\%}$	1.49	
$ m NLO_{all}$	$639^{+14.3\%}_{-15.6\%}$	2.15	
$\mathrm{LO}_{\mathrm{QCD}}$	$67.2^{+49.1\%}_{-30.8\%} (64.6^{+49.5\%}_{-31.1\%})$	1.00 (1.00)	
LO	$154_{-16.9\%}^{+24.2\%} (142_{-17.5\%}^{+25.2\%})$	2.29 (2.19)	
$ m NLO_{QCD}$	$94.4_{-16.2\%}^{+12.3\%} (69.6_{-11.3\%}^{+2.3\%})$	1.40 (1.08)	$N_{j_b} \ge 1$
NLO_{QCD+EW}	$92.0_{-15.8\%}^{+11.4\%} (67.3_{-10.6\%}^{+2.4\%})$	1.37 (1.04)	
$ m NLO_{all}$	$247^{+8.9\%}_{-8.9\%} \ (139^{+0.9\%}_{-5.3\%})$	3.67 (2.15)	
$\mathrm{LO}_{\mathrm{QCD}}$	$61.7^{+49.6\%}_{-31.1\%}$ $(59.0^{+50.0\%}_{-31.3\%})$	1.00 (1.00)	
LO	$105_{-20.8\%}^{+31.1\%} (93.3_{-22.3\%}^{+33.7\%})$	1.71 (1.58)	
NLO_{QCD}	$87.9_{-16.6\%}^{+13.1\%} (66.0_{-12.3\%}^{+2.2\%})$	1.43 (1.12)	$N_{j_b} = 1$
NLO_{QCD+EW}	$85.7_{-16.3\%}^{+12.2\%} (63.9_{-11.7\%}^{+2.3\%})$	1.39 (1.08)	
$ m NLO_{all}$	$187^{+10.4\%}_{-10.6\%} (107^{+1.3\%}_{-8.4\%})$	3.03 (1.82)	
$\mathrm{LO}_{\mathrm{QCD}}$	$5.57^{+45.4\%}_{-29.0\%}$	1.00	
LO	$48.4^{+9.0\%}_{-8.2\%}$	8.70	
NLO_{QCD}	$6.53^{+1.8\%}_{-10.8\%}$	1.17	$N_{j_b} \ge 2$
NLO_{QCD+EW}	$6.30^{+1.0\%}_{-10.2\%}$	1.13	
$ m NLO_{all}$	$59.8^{+4.0\%}_{-3.7\%}$	10.75	

Table 2. Cross sections, with relative scale uncertainties, at different perturbative accuracies and with different phase-space cuts. Numbers in parentheses are obtained by vetoing light jets. Details are explained in the text.

light-jet veto and finally we will draw our phenomenological conclusions in section 3.2.2: at variance with the naive expectation, the measurement of total rates for $Hb\bar{b}$ production is not leading to a direct sensitivity to y_b , regardless of the selection cuts that are used.

Results without the light-jet veto The most important feature that can be observed in table 3 is that the relative impact of LO₃, NLO₃ and NLO₄ grows with N_{j_b} . First of all, these contributions, before setting cuts, are not dominated by the "genuine" $Hb\bar{b}$ topology, but rather by the ZH and (except LO₃) VBF topologies. Then, while in the "genuine" $Hb\bar{b}$ topology with the gluon-gluon initial state (figure 1(a)), which dominates LO_{QCD}, NLO₁^{MS} and NLO₂^{MS}, both the bottom quarks tend to be collinear to the beam-pipe axis, in the VBF topology this holds true for only one of the two bottom quarks and for none of them in VH. Therefore, the probability that a bottom quark b is either soft or falls outside

$\sigma_i/\sigma_{ m LO_{QCD}}$ [%]	LO_1	LO_3	$NLO_1^{\overline{MS}} _{y_t=0}$	$\mathrm{NLO}_2^{\overline{\mathrm{MS}}}$	NLO_3	NLO_4
NO CUT	219.1	34.1	51.3	-2.6	34.6	-2.5
$N_{j_b} \ge 1$	229.5 (229.2)	128.7 (119.5)	40.5 (7.9)	-3.6 (-3.6)	111.1 (0.9)	-9.6 (-9.3)
$N_{j_b} = 1$	228.6 (228.1)	70.8 (58.1)	42.5 (11.9)	-3.5 (-3.5)	98.7 (20.0)	-5.3 (-4.6)
$N_{j_b} \geq 2$	240.5	770.2	17.3	-4.1	248.4	-56.7

Table 3. Ratio with the LO_{QCD} contribution for the LO_1 prediction and for each perturbative order entering the complete-NLO predictions (NLO_{all}). Numbers are in percentage and those in parentheses are obtained by vetoing light jets. Details are explained in the text.

the rapidity region in which b-jets are tagged, $|\eta(j_b)| < 2.5$, is higher for the "genuine" $Hb\bar{b}$ topology than for ZH and VBF topologies. The same behaviour has been observed in ref. [55] regarding the comparison with the $ggF+b\bar{b}$ topology. The net effects is the aforementioned growth of the relative impact of LO₃, NLO₃ and NLO₄ with N_{j_b} .

The same feature can be observed also in table 2 by comparing the LO_{QCD}, NLO_{QCD} and NLO_{OCD+EW} predictions, which do not include the LO₃, NLO₃ and NLO₄ contributions, with the LO and NLO_{all} ones, which do include (part of) them. In fact, according to eqs. (2.5)-(2.9), since we set the photon PDF to zero, we exactly have $LO = LO_{QCD} + LO_3$ and $NLO_{all} = NLO_{QCD+EW} + LO_3 + NLO_3 + NLO_4$. Therefore, as already demonstrated in refs. [63, 65, 99, 100] for other processes, contributions formally suppressed by the (α/α_s) naive power counting can actually be numerically much larger than expected, especially when specific phase-space cuts are imposed. We remind the reader that each of the rates for $N_{j_b} \geq 1$ in table 2 is equal to the sum of the corresponding ones for $N_{j_b} = 1$ and $N_{j_b} \geq 2$. By looking at the numbers for $N_{j_b} \geq 2$ one can understand the large difference between the case $N_{j_b} = 1$ and $N_{j_b} \geq 1$. With $N_{j_b} \geq 2$ the complete-NLO prediction, NLO_{all}, is 10.8 times larger than the LO_{QCD} one. The LO_3 is 7.9 times larger than the LO_{QCD} , the NLO_3 is 2.4 times larger, and the NLO_4 is -60% of the LO_{QCD} . As an example, via a naive (α/α_s) power counting the NLO₄ would be expected to be of the order of 0.01% of the LO_{QCD} . Although smaller in size, a similar pattern is observed also for the case $N_{j_b} = 1$ and therefore also for the case $N_{j_b} \geq 1$. One can also notice that moving from $N_{j_b} \geq 1$ to $N_{j_b} = 1$, the LO₃ contribution is strongly reduced, roughly by a factor of 11, while the NLO_3 is reduced much less, roughly by a factor of 2.5. This is a clear sign that the contribution of the VBF topology to the NLO_3 is sizeable. While the ZH topology tend to have two separate b-jets, the VBF one mostly exhibits a bottom-quark collinear to the beam-pipe axis and the other one sufficiently central in order to form a b-jet. Therefore, once the $N_{j_b} \geq 2$ contribution is removed, only the ZH topology is strongly suppressed. This argument will be corroborated by the analysis of the $m(j_{b,1}, j_{b,2})$ distribution, i.e., the invariant mass of the two b-jets, which is presented in section 3.3.

Regarding the $NLO_2^{\overline{MS}}$ contribution, i.e. what is typically denoted as the NLO EW corrections, it is of the size expected by the naive (α/α_s) power counting: of the order of a few percents of LO_{QCD} predictions. Moreover, it mildly depends on the value of N_{j_b} . The reason is that at this order there are no new topologies opening, at variance with the NLO_3 and NLO_4 cases. If we had not consider the quantity $NLO_2^{\overline{MS}}$, as defined in eq. (2.3) (see

also eq. (2.5)), but directly NLO₂ from eq. (2.2), the contribution of NLO EW corrections would have been larger. Indeed, as can be seen in table 3, the ratio (LO_{QCD}/LO₁) is ~2.4. This ratio has a small dependence on N_{jb} that is induced by the renormalisation scale of y_b , which is dynamical (see eq. (3.6)) and therefore induces not only a global rescaling w.r.t. the LO₁ term, which has been calculated with on-shell y_b , but also mild differences in shapes. As already mentioned, NLO EW corrections have already been calculated in ref. [56]. However, at variance with ref. [56], not only we identify NLO EW corrections as the NLO₂ $^{\overline{\text{MS}}}$ term rather than simply the NLO₂ one, but we also include all the possible initial states contributing to this order. In ref. [56], only the gluon-gluon initial state has been considered.

NLO QCD corrections, namely the $NLO_1^{\overline{\rm MS}}|_{y_t=0}$ term, have already been calculated in the past [29, 30] and are sizeable. Still, with the exception of the case "NO CUT", they are in general smaller than the NLO₃ and LO₃ contributions. On the other hand, the $NLO_1^{\overline{\rm MS}}|_{y_t=0}$ term is especially relevant for what concerns scale uncertainties. While the LO_{QCD} predictions have relative scale uncertainties of the order $\sim^{+50\%}_{-30\%}$, NLO_{QCD} predictions have relative scale uncertainties of the order 15-20% and even smaller for the $N_{j_b} \geq 2$ case. If we had not implemented the MS scheme for y_b , scale uncertainties would had been smaller at LO in QCD (LO₁), since y_b would not depend on μ_R , and also at NLO in QCD (LO₁ + NLO₁ $|_{y_t=0}$). However, this reduction of scale uncertainties should be interpreted as an underestimate of higher-order effects by the use of y_b in the on-shell scheme rather than a more accurate prediction. Concerning the NLO_2^{MS} term, its impact on scale uncertainties is below the 1% level, as it can be seen by comparing NLO_{OCD} and NLO_{QCD+EW} predictions. Instead, moving from NLO_{QCD+EW} to NLO_{all} predictions, the size of the scale-uncertainty band decreases in any N_{j_b} category. The reason is that the LO₃ contribution has a much smaller scale dependence w.r.t. the LO_{QCD} one, since at this order the ZH topology does not depend neither on y_b nor on α_s ; its scale dependence originates only from PDFs and thus from μ_F . This can be seen by comparing the LO_{QCD} predictions with the LO ones, where the latter are exactly equal to the former plus the LO_3 contribution. The NLO_3 contribution introduces a μ_R dependence via the presence of one power of α_s , but it also further reduces the dependence on μ_F . Altogether, these effects lead to the reduction of the size of the scale-uncertainty band from NLO_{OCD+EW} to NLO_{all} .

Results including the light-jet veto We now comment the results where the veto on light jets is applied, namely, the number of tables 2 and 3 that are in parentheses. First of all, it is worth to notice that the light-jet veto affects also LO_i results because b-jets are tagged only in the $|\eta(j_b)| < 2.5$ region. When $2.5 < |\eta(j_b)| < 4.5$ the jet is actually tagged as light and therefore the light-jet veto has an effect on it. Moving to NLO_{QCD} , NLO_{QCD+EW} , and NLO_{all} predictions, the first comment about them is that scale uncertainties for results with the jet veto do not largely increase w.r.t. the corresponding cases without it, rather they mildly decrease. This is a clear sign that jet-veto resummation or the matching with the shower effects is not mandatory for obtaining sensible results. The situation is slightly different in the case $N_{j_b} \geq 2$, where we have observed much larger scale uncertainties and

therefore we have omitted them in tables 2 and 3. The case "NO CUT", without the light-jet veto, has been reported in tables 2 and 3 in order to document the result of our calculation and better interpret the N_{j_b} categorisation. On the other hand, we already know that its contribution is about 100 times smaller than inclusive ggF production and therefore not suitable for a sensitivity-study on $Hb\bar{b}$ production and especially on y_b . For this reason, we have chosen to not show the case of a light-jet veto and $N_{j_b} \geq 0$, and in conclusion we consider the light-jet veto option only for the cases $N_{j_b} = 1$ and $N_{j_b} \geq 1$.

Like in any fixed-order calculation, the light-jet veto has a sizeable impact on the NLO QCD K-factor, i.e., the $\sigma_{\rm NLO_{QCD}}/\sigma_{\rm LO_{QCD}}$ ratio, as can be seen in table 2. Non-negligible effects are present also for the LO₃ and therefore the LO predictions, as can be respectively seen in tables 3 and 2. However, the largest impact of the light-jet veto is on the NLO₃ contribution and therefore the NLO_{all} predictions. While without the light-jet veto the NLO₃ contribution is of the same size of the LO_{QCD} one for both the $N_{j_b} \ge 1$ and $N_{j_b} = 1$ categories, applying the light-jet veto the (central value of the) NLO₃ contribution almost vanishes in the case of $N_{i_b} \geq 1$ and drops to only $\sim 20\%$ of the LO_{QCD} one when $N_{i_b} = 1$. The reason is that the VBF topology typically has one light-jet induced by the light quark in the final state and possibly one additional light-jet due to one of the two bottom quarks, which is usually at large rapidities. Therefore the veto has a huge effect on the contribution from this topology. Moreover, the NLO₃ has a large contribution from "QCD corrections" to the ZH topology, which includes gluon emissions from the bottom quarks from the Z decays. The light-jet veto has a large impact also on these configurations, especially in the case of $N_{j_b} = 2$, which is present also in $N_{j_b} \ge 1$. This is the reason why the effect of the light-jet veto on the NLO₃ contributions is slightly larger in the case $N_{j_b} \geq 1$ than in the case $N_{j_b} = 1$. As a last remark, we notice that the impact of the light-jet veto is instead negligible on $NLO_2^{\overline{MS}}$ and NLO_4 contributions.

3.2.2 Prospects on the y_b measurement

On the basis of the previous discussion and of the results of tables 2 and 3, we now comment on what are the prospects of a direct determination of y_b via the $Hb\bar{b}$ measurement at the LHC. For the sake of clarity, in the following discussion we will associate specific perturbative orders to specific Higgs couplings:

$$LO_{QCD} \Longrightarrow \mathcal{O}(y_b^2),$$
 (3.7)

$$NLO_1^{\overline{MS}}|_{y_t=0} \Longrightarrow \mathcal{O}(y_b^2),$$
 (3.8)

$$NLO_2^{\overline{MS}} \Longrightarrow \mathcal{O}(y_b^2),$$
 (3.9)

$$LO_3 \Longrightarrow \mathcal{O}(\kappa_Z^2),$$
 (3.10)

$$NLO_3 \Longrightarrow \mathcal{O}(\kappa_Z^2)$$
, (3.11)

$$NLO_4 \Longrightarrow \mathcal{O}(\kappa_Z^2)$$
, (3.12)

where adopting the κ -framework notation [101] we denote the HZZ interaction as κ_Z . Relations (3.7)–(3.12) also imply

$$NLO_{QCD} \Longrightarrow \mathcal{O}(y_b^2),$$
 (3.13)

$$NLO_{QCD+EW} \Longrightarrow \mathcal{O}(y_b^2),$$
 (3.14)

$$NLO_{all} - NLO_{QCD+EW} \Longrightarrow \mathcal{O}(\kappa_Z^2)$$
. (3.15)

Ratios	$\frac{\sigma(y_b^2)}{\sigma(y_b^2) + \sigma(\kappa_Z^2)} \equiv \frac{\sigma_{\rm NLO_{QCD+EW}}}{\sigma_{\rm NLO_{all}}}$	$\frac{\sigma(y_b^2)}{\sigma(y_b^2) + \sigma(y_t^2) + \sigma(y_b y_t)}$	$\frac{\sigma(y_b^2)}{\sigma(y_b^2) + \sigma(y_t^2) + \sigma(y_b y_t) + \sigma(\kappa_Z^2)}$
	$(y_b \text{ vs. } \kappa_Z)$	$(y_b \text{ vs. } y_t)$	$(y_b \text{ vs. } \kappa_Z \text{ and } y_t)$
NO CUT	0.69	0.32	0.28
$N_{j_b} \ge 1$	0.37 (0.48)	0.19	0.14
$N_{j_b} = 1$	0.46 (0.60)	0.20	0.16
$N_{j_b} \ge 2$	0.11	0.11	0.06

Table 4. Fraction of the cross section scaling as y_b^2 for different phase-space cuts. The first column is based on the results from our calculation in table 2. The second column is based on results from ref. [55]. The third column is based on the numbers in the first and second column. Details are explained in the text.

Clearly, as also pointed out in section 2.2, the $NLO_2^{\overline{MS}}$ and NLO_4 terms involve contributions that depend on additional couplings and that can even not depend at all on y_b and κ_Z , respectively. However, one can understand from the discussion of section 3.2.1 that the numerical impact of $NLO_2^{\overline{MS}}$ and NLO_4 terms, and therefore of such contributions, is negligible w.r.t. the other perturbative orders involved in the calculation. Moreover, as it will become more clear in the following, taking into account a more realistic and more complex coupling structure in a given perturbative order would make our argument even stronger. In other words, relations (3.7)–(3.15) are devised for simplifying the discussion, but our conclusions do not depend on them.

For the same N_{ib} categories of tables 2 and 3, in the first column of table 4 we report the ratio of the NLO_{QCD+EW} and NLO_{all} predictions, here denoted as $\sigma_{NLO_{QCD+EW}}$ and $\sigma_{NLO_{all}}$. Both of them are our best predictions for respectively the $\mathcal{O}(y_h^2)$ cross section, denoted in the following also as $\sigma(y_b^2)$, and the sum of it with the $\mathcal{O}(\kappa_Z^2)$ cross section, denoted in the following also as $\sigma(\kappa_Z^2)$. Via the ratio $\sigma_{\rm NLO_{QCD+EW}}/\sigma_{\rm NLO_{all}}$ we can determine the fraction of the measured cross section that actually depends on y_b . Once again, we remind the reader that the case "NO CUT" is purely academic, since the signal from inclusive ggFHiggs production exceeds the one of Hbb production by a factor of 100. Thus, one needs to tag at least one b-jet and we already know that also after that the ggF+bb contribution is large, so we should at least suppress the ZH and VBF topologies, which yield $\sigma(\kappa_Z^2)$. The category $N_{j_b} \geq 2$ has very small rates (see table 2) and the lowest $\sigma_{\rm NLO_{QCD+EW}}/\sigma_{\rm NLO_{all}}$ ratio, due to the large contribution of the ZH topology, therefore it is not expected to be the best option in order to gain sensitivity on y_b . This also explains why the category $N_{j_b} = 1$, which does not include $N_{j_b} \geq 2$, has a larger $\sigma_{\text{NLO}_{\text{QCD}+\text{EW}}}/\sigma_{\text{NLO}_{\text{all}}}$ ratio w.r.t. the category $N_{j_b} \geq 1$, which does include it. However, in both the $N_{j_b} = 1$ and $N_{j_b} \geq 1$ categories, the VBF contribution is still large, but the light jet-veto (numbers in parentheses) helps in reducing it. In conclusion, the best option seems to be the $N_{j_b} = 1$ category with a light-jet veto, where 60% of the signal depends on y_b .

So far, however, we have completely neglected the contribution of the $ggF+b\bar{b}$ topology, which leads to $\mathcal{O}(y_by_t)$ contributions, $\sigma(y_by_t)$, and especially $\mathcal{O}(y_t^2)$ contributions, $\sigma(y_t^2)$. In order to amend this situation we use the results of ref. [55], where $\sigma(y_b^2)$, $\sigma(y_by_t)$, and $\sigma(y_t^2)$

have been calculated at NLO QCD accuracy. Using the numbers of table 1 in ref. [55], in the second column of table 4 we report the ratio of the cross section calculated including only the "genuine" $Hb\bar{b}$ topologies or adding also the $ggF+b\bar{b}$ one. In other words, $\sigma(y_b^2)$ divided by $\sigma(y_b^2)+\sigma(y_by_t)+\sigma(y_t^2)$. As can be seen, the impact of $\sigma(y_by_t)$ and $\sigma(y_t^2)$ is huge and therefore cannot be neglected for our purposes.

The same definitions of b-jets have been used in ref. [55] and in our work. A few differences in the input parameters are present, but their impact is expect to be minor, especially when ratios of cross sections are considered. In particular, we have explicitly checked that the difference for the collision energy, 13 TeV in ref. [55] and 14 TeV in the present work, has little effect on the ratios. The only results that we cannot derive from ref. [55] are those for the case with a light-jet veto. On the other hand, for the case without a light-jet veto, we can combine the results from the first and second column of table 4. Since in the second column we have $\sigma(y_b^2)$ divided by $\sigma(y_b^2) + \sigma(y_b y_t) + \sigma(y_t^2)$, if we assume that the first column is $\sigma(y_b^2)$ divided by $\sigma(y_b^2) + \sigma(\kappa_Z^2)$, we can derive $\sigma(y_b^2)$ divided by $\sigma(y_b^2) + \sigma(\kappa_Z^2) + \sigma(y_b y_t) + \sigma(y_t^2)$, which is the quantity displayed in the third column. The result is striking: in none of the realistic N_{j_b} categories $\sigma(y_b^2)$, i.e., the component of the total cross section that scales as y_b^2 , is larger than 16%. As we will see in the next section, differential information is also in general not helping in improving this ratio. Also, the light-jet veto option cannot substantially alter this picture, as can be seen by the number in the first column of table 4, so this option can also be safely ruled out.

We want to stress that, if we consider $\sigma(y_b^2)$ as the "signal" in an experimental analysis, in this work we are not considering a realistic comparison between the signal and its backgrounds. At this stage, regarding the backgrounds, we are considering only the irreducible backgrounds, without even taking into account the Higgs boson decays. Needless to say, if we had taken into account also the irreducible and reducible backgrounds for a given signature that is induced by a specific Higgs-boson decay, the situation could have only got worse. From the theoretical side, the same applies if instead of assuming the simplified relations (3.7)–(3.15) we would have taken into account the complete coupling dependence. In the next section, we will explore the last hopes of identifying phase-space regions where the sensitivity on $\sigma(y_b^2)$ may be strongly enhanced. We can anticipate, that this is not the case.

3.3 Differential distributions

We start the discussion about differential distributions by analysing the $m(j_{b,1}, j_{b,2})$ observable, which can be obtained in our analysis only for $N_{j_b} \geq 1$ and $N_{j_b} \geq 2$ and is exactly the same in the two cases, since $m(j_{b,1}, j_{b,2})$ is defined only for $N_{j_b} = 2$. By looking at this distribution we can definitely prove that the NLO₃ order is populated by large contributions from the VBF topology, beside the ZH one. After that, we will consider many more observables for the cases $N_{j_b} \geq 1$ and $N_{j_b} = 1$.

In figure 2, we show the $m(j_{b,1}, j_{b,2})$ distribution at different accuracies (LO_{QCD}, LO, NLO_{QCD}, NLO_{QCD+EW}, NLO_{all}) together with their scale uncertainties. The left plot refers to the case where the light-jet veto has not been applied, while in the right one we

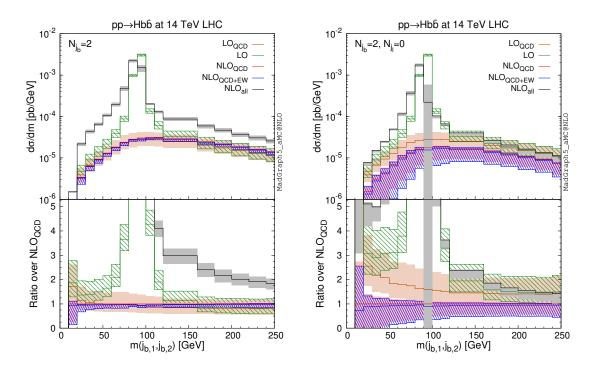


Figure 2. The $m(j_{b,1}, j_{b,2})$ distribution for $N_{j_b} \geq 2$. In the right plot the light-jet veto is applied.

show results with the light-jet veto. In each plot, we show in the lower inset the same quantities of the main panel normalised to the central value of the NLO_{QCD} prediction.

As can be seen in figure 2, the $m(j_{b,1},j_{b,2}) \sim m_Z$ region is completely dominated by the LO prediction, which contains the LO₃ contribution, the one involving the ZHtopology. The NLO₃ contribution, which is contained in the NLO_{all} prediction, involves QCD corrections to the ZH topology, such as the emission of gluons from the bb pair stemming from the Z boson decay. The radiation of gluons form the b quarks together with the presence of the Z resonance leads to a large amount of events migrating from the $m(j_{b,1},j_{b,2}) \sim m_Z$ region to smaller values of $m(j_{b,1},j_{b,2})$. This behaviour is typical for any invariant mass distribution of decay products of a resonance, when either QCD or QED emissions are considered. However, at variance with this standard picture, in the left plot of figure 2 we can see that the difference between the NLO_{all} and LO prediction, which is mainly induced by the NLO₃ contribution, is large also for $m(j_{b,1}, j_{b,2}) \gg m_Z$. This effect is precisely induced by the presence of VBF configurations, which on the other hand are suppressed when a light-jet veto is applied, as can be seen in the right plot. In tables 2 and 3, we did not show results with the light-jet veto for $N_{j_b} \geq 2$ since scale uncertainties are too large. Indeed, this feature can be seen in the right plot. The analysis of the $m(j_{b,1},j_{b,2})$ spectrum shows also that even applying a cut around the $m(j_{b,1},j_{b,2})=m_Z$ value, the result would be still contaminated by VBF configurations.

We now proceed to the analysis of differential distributions for several observables in the case $N_{j_b} \geq 1$ and $N_{j_b} = 1$. First of all, beside documenting the result obtained, we want to explore the possibilities of enhancing the sensitivity on the $\sigma(y_b^2)$ contribution. In each of the figures 3–8 we show distributions for a specific observable for $N_{j_b} \geq 1$ (upper

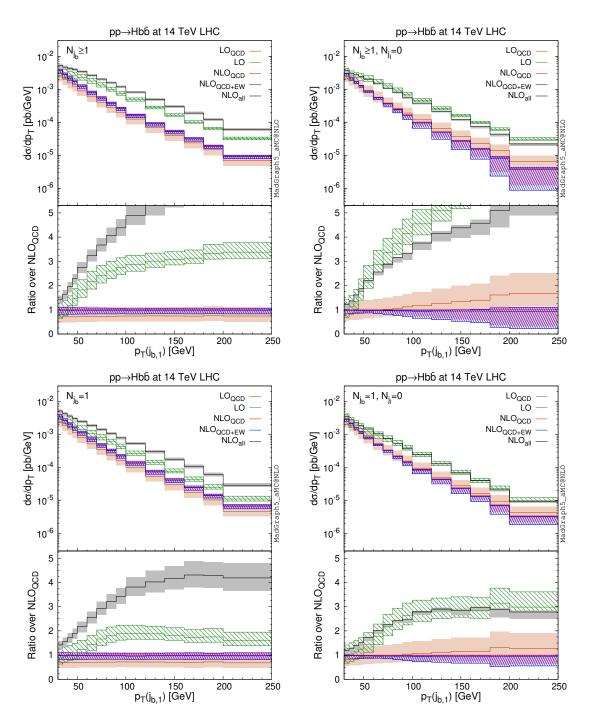


Figure 3. The $p_T(j_{b,1})$ distribution for $N_{j_b} \ge 1$ (up) and $N_{j_b} = 1$ (down). In the right plots the light-jet veto is applied.

plots) and $N_{j_b} = 1$ (lower plots) without (left plots) and with (right plots) the light-jet veto applied. We consider the following distributions: the transverse momenta and the pseudorapidity of the hardest b-jet, $p_T(j_{b,1})$ and $\eta(j_{b,1})$, the transverse momenta and the rapidity of the Higgs boson, $p_T(H)$ and y(H), the absolute value of the difference of the

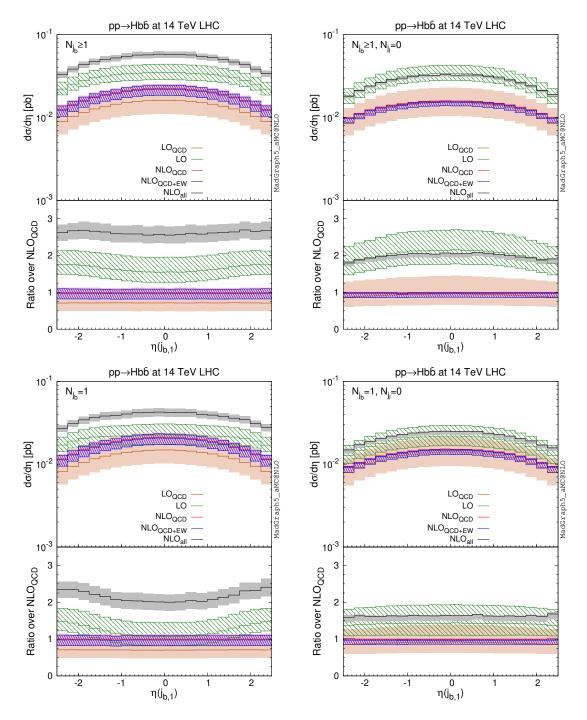


Figure 4. The $\eta(j_{b,1})$ distribution for $N_{j_b} \geq 1$ (up) and $N_{j_b} = 1$ (down). In the right plots the light-jet veto is applied.

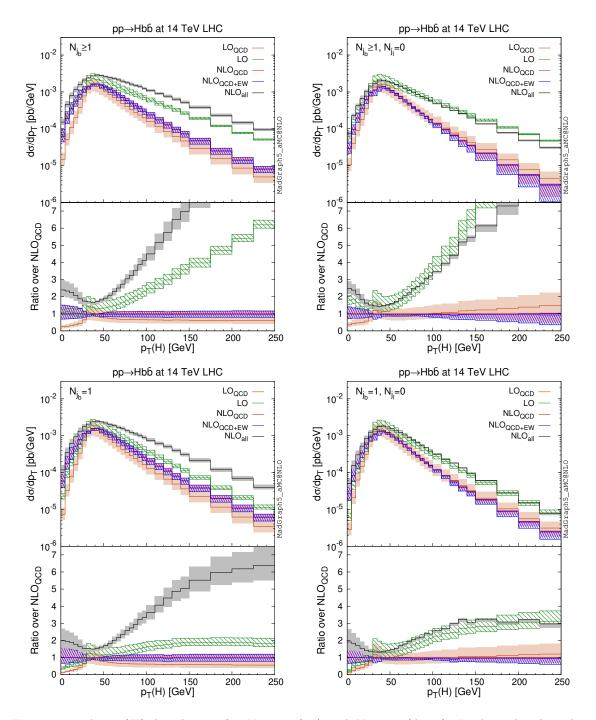


Figure 5. The $p_T(H)$ distribution for $N_{j_b} \ge 1$ (up) and $N_{j_b} = 1$ (down). In the right plots the light-jet veto is applied.

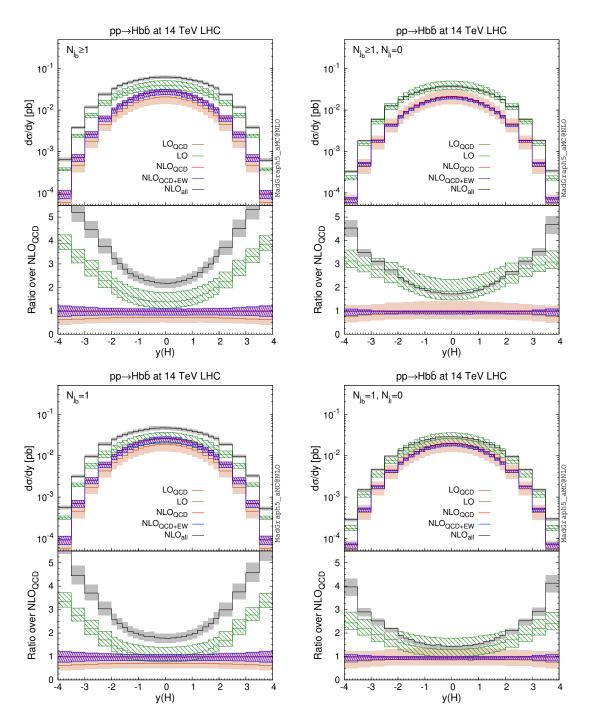


Figure 6. The y(H) distribution for $N_{j_b} \ge 1$ (up) and $N_{j_b} = 1$ (down). In the right plots the light-jet veto is applied.

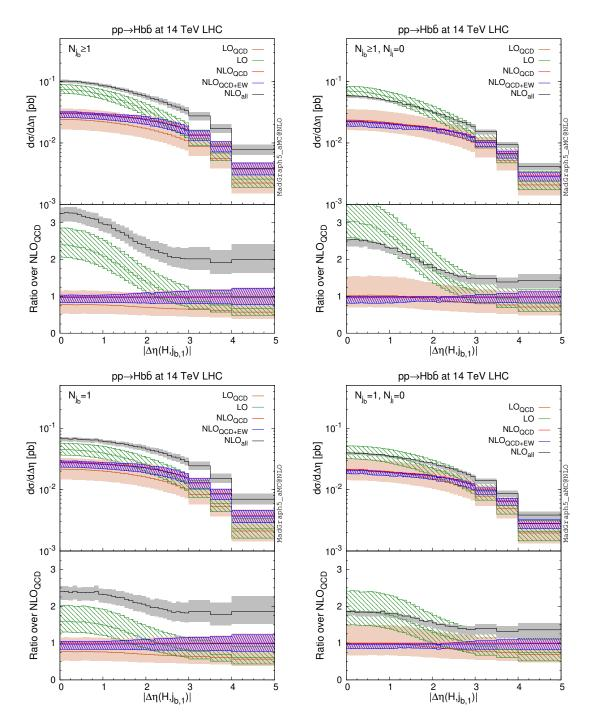


Figure 7. The $|\Delta \eta(H, j_{b,1})|$ distribution for $N_{j_b} \geq 1$ (up) and $N_{j_b} = 1$ (down). In the right plots the light-jet veto is applied.

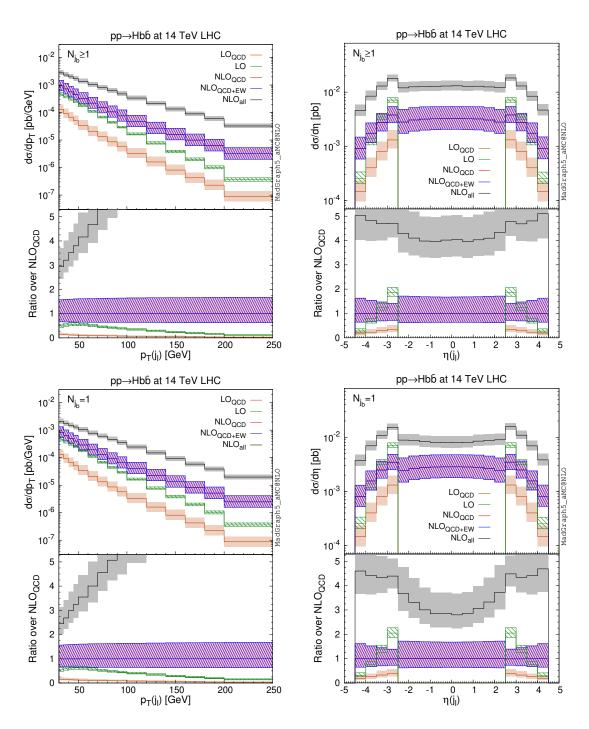


Figure 8. The $p_T(j_l)$ (left) and $\eta(j_l)$ (right) distribution for $N_{j_b} \ge 1$ (up) and $N_{j_b} = 1$ (down).

Higgs and hardest b-jet pseudorapidities, $|\Delta \eta(H, j_{b,1})|$, and finally the transverse momenta and the pseudorapidity of the light-jet, $p_T(j_l)$ and $\eta(j_l)$. Since the last two observables are not defined in the case of the light-jet veto, we combine them in figure 8.

All the plots of figures 3–8 have the same layout of those in figure 2, which has already been described. First of all, one can see that also at the differential level the NLO_2^{MS} contribution, which is equal to the difference between the NLO_{QCD+EW} and NLO_{QCD} predictions, is negligible. In absolute value, it reaches at maximum few percents of the NLO_{QCD} prediction in the tails of the transverse-momentum distributions. For this reason, the NLO_{all}/NLO_{OCD} ratio can be interpreted as the differential version of the ratio $[\sigma(y_h^2) +$ $\sigma(\kappa_Z^2)/\sigma(y_b^2)$, namely the inverse of the quantity displayed in the first column of table 4. The higher is the NLO_{all}/NLO_{QCD} ratio, the smaller is the fraction of the cross section that depends on y_b . The most important result that can be obtained by the analysis of all these plots is that whenever we look at phase-space regions that do not correspond to the bulk of the cross-section (large values of p_T , $|\eta|$ or |y|, etc.), the NLO_{all}/NLO_{QCD} ratio increases. In other words, applying cuts that depend on any of the observable we have considered, total rates diminish and at the same time the fraction of the cross section that depend on y_b decreases. The only exception is the $|\Delta \eta(H, j_{b,1})|$ distribution, especially when the light-jet veto is applied. However, in order to halve the relative impact of $\sigma(\kappa_Z^2)$ term and bring it to roughly 30-40\% of $\sigma(y_b^2)$, rates have to be suppressed by a factor of 10. Thus, no real improvement can be gained. In conclusion, the sensitivity on y_b cannot be improved even via the information at the differential level.

Although the main message of our phenomenological analysis has already been conveyed, we now report the other important features of plots in figures 3-8. We start with the $p_T(j_{b,1})$ distribution in figure 3. By comparing NLO_{QCD} and LO_{QCD} predictions one can see that the relative impact of the $NLO_1^{\overline{MS}}|_{y_t=0}$ contribution is rather flat if the light-jet veto is not applied, both in the $N_{j_b} \geq 1$ and $N_{j_b} = 1$ cases. By applying the light-jet veto, the $NLO_1^{MS}|_{y_t=0}$ term becomes negative at large $p_T(j_{b,1})$ values, with a larger impact for the case $N_{i_h} \geq 1$. Both with and without the light-jet veto, NLO_{QCD} scale uncertainties are much smaller than the LO_{QCD} ones, also at the differential level. As already said, the $NLO_2^{\overline{MS}}$ contribution, which is equal to the difference between the NLO_{QCD+EW} and NLO_{OCD} predictions, is negligible as in any other distribution. The LO prediction, which includes the LO_3 term, is larger than the NLO_{QCD} prediction, in particular the LO/NLO_{QCD} ratio grows for large $p_T(j_{b,1})$ values and especially for $N_{j_b} \geq 1$ and/or applying the light-jet veto. It is important to note that in the case of the light-jet veto this effect is due to the suppression of the NLO_{OCD} prediction; the LO prediction is only mildly affected by the light-jet veto also for large $p_T(j_{b,1})$. Moving to the NLO_{all} prediction, which in particular includes the NLO₃ term, also this quantity is larger than the NLO_{QCD} prediction, and also the NLO_{all}/NLO_{QCD} ratio grows for large $p_T(j_{b,1})$ values, especially for $N_{j_b} \geq 1$. On the other hand, the impact of the light-jet veto is the opposite than in the LO case; the NLO_{all} prediction is strongly reduced, especially at large $p_T(j_{b,1})$ values. This is not surprising, since the VBF topology typically displays a light jet and therefore is completely suppressed.

In the case of the $\eta(j_{b,1})$ distribution, figure 4, similar considerations to the ones discussed for the $p_T(j_{b,1})$ distribution apply. The only difference is that the $\text{LO}_{\text{QCD}}/\text{NLO}_{\text{QCD}}$ ratio is flat, also applying the light-jet veto, while the $\text{LO}/\text{NLO}_{\text{QCD}}$ and $\text{NLO}_{\text{all}}/\text{NLO}_{\text{QCD}}$ ratios are mildly enhanced (suppressed) with (without) the light-jet veto in the peripheral region.

We now move to the Higgs boson distributions, starting with $p_T(H)$ in figure 5. The peak of the distribution is at $p_T(H) \sim 30 \,\text{GeV}$, since by definition $p_T(j_h) > 30 \,\text{GeV}$. For the region $p_T(H) > 30 \,\text{GeV}$, the same considerations we have given for the $p_T(j_{b,1})$ distribution in figure 3 apply also here. The situation is instead different for $p_T(H) \leq 30 \,\text{GeV}$. Indeed, the LO_{QCD} prediction is smaller than the NLO_{QCD} one and strongly decreases close to the threshold, especially for the case $N_{j_b} = 1$. This is a pathological behaviour that is typical of fixed-order calculations in the presence of hard cuts.¹⁰ If at the same time $N_{j_b} = 1$, $p_T(j_{b,1}) > 30 \,\text{GeV}$ and $p_T(H) \leq 30 \,\text{GeV}$, at LO_{QCD} and more in general at LO, the b-jet $j_{b,1}$ corresponds to a single b_1 quark/antiquark and the other b_2 antiquark/quark must have a momentum such that $\vec{p}_T(j_{b,1}) + \vec{p}_T(H) + \vec{p}_T(b_2) = 0$, where \vec{p}_T denotes the azimuthal components of the momentum. Besides, the condition $p_T(b_2) < 30 \,\text{GeV}$ and/or $|\eta(b_2)| > 2.5$ must be satisfied, otherwise b_2 would form another b-jet. These requirements all together pose strong constraints on the b_2 phase-space, especially for $p_T(H) \rightarrow 0$, suppressing the LO_{QCD} and LO predictions. By adding a new particle in the final state, as in any NLO prediction, these hard cuts are removed and the pathological behaviour disappears. We also notice that the LO prediction, not the LO_{QCD} one, considerably increases in this region moving from the $N_{j_b} = 1$ to $N_{j_b} \ge 1$ case. This is due to the presence of the ZH topology in the LO₃ term. By allowing more than one b-jet, the LO₃ and in turn LO predictions can easily satisfy the relation $\vec{p}_T(j_{b,1}) + \vec{p}_T(H) + \vec{p}_T(b_2) = 0$. Indeed, the b quarks emerging from the Z boson decay are back-to-back in the Z boson rest-frame and not so rarely with $p_T(b) > 30 \,\text{GeV}$. This leads to the presence of two b-jets, $N_{i_b} = 2$, which does not suppress so much the LO₃ contribution and in turn the LO contribution w.r.t. the $N_{j_b} = 1$ case, as can also be seen in table 2. Instead, in the case of LO_{QCD}, which is dominated by "genuine" $Hb\bar{b}$ topology, bottom quarks are typically emitted collinearly to the beam-pipe axis. In principle, also for the LO_{QCD} case, the conditions $p_T(H) < 30 \,\text{GeV}$, $p_T(j_{b,1}) > 30 \,\text{GeV}$ and $N_{j_b} \geq 1$ could be satisfied when $N_{j_b} = 2$. In practice, at variance with the LO case, at LO_{OCD} this condition leads to large suppressions of the cross sections, as can also be seen in table 2. In the case of NLO_{all} predictions, the ZH topology is present in combination with additional QCD or QED real emissions, therefore the enhancement w.r.t. LO_{QCD} prediction is even higher than in the NLO_{QCD} or LO case. On the other hand, we notice also that while the NLO_{QCD} and the NLO_{all} predictions are reduced by the light-jet veto, again the LO one is not.

In the case of the y(H) distribution, figure 6, the most important feature is the growth of the LO/NLO_{QCD} and NLO_{all}/NLO_{QCD} ratios for large |y(H)| values, especially if the light-jet veto is not applied. This can be understood by the fact that the Higgs boson recoils against the $b\bar{b}$ pair and possibly an additional real emission. Therefore, at the

¹⁰In ref. [55], a larger bin width has been used in the distributions, hiding therefore the fixed-order pathological behaviour for $p_T(H) \leq 30 \text{ GeV}$.

partonic level, i.e., before the convolution with the PDFs, at LO or LO_{QCD} accuracy and for large values of y(H) we have $|y(H)| \sim |\eta(H)| = |\eta(b\bar{b})| \sim |y(b\bar{b})|$. However, while the $b\bar{b}$ pair stems from the Z boson decays in the ZH topology, and therefore the entire $b\bar{b}$ pair tends to move in the same direction, in the case of a boosted Z boson, in the "genuine" $Hb\bar{b}$ topology the bottom quarks tend to be emitted collinearly to the beam-pipe axis and back-to-back to each other. Therefore, in the LO predictions, and especially in the NLO_{all} one which can get a further boost from the real emissions, the large y(H) region is more populated than in the NLO_{QCD} predictions. The light-jet veto reduces this effect, clearly more for the NLO_{all} case.

Figure 7 shows the $|\Delta \eta(H, j_{b,1})|$ distribution, which as we have already said is the only one that displays a reduction of the NLO_{all}/NLO_{QCD} (and also LO/NLO_{QCD}) ratio by moving away from the bulk of the cross section, i.e., going towards large $|\Delta \eta(H, j_{b,1})|$ values. For small $|\eta(H)|$ values, where the cross section is the largest, the probability of having the hardest b-jet with small $|\eta(j_{b,1})|$ values is higher for the ZH topology (the LO₃ and LO contributions) than in the "genuine" Hbb topology (the LO_{QCD} contributions), since in the latter bottom quarks tend to be emitted collinearly to the beam-pipe axis and back-to-back to each other. Also, at large $|\eta(H)|$ values, in the case of the ZH topology in the LO₃ the Higgs boson mostly recoils against the $b\bar{b}$ pair with the bottom quarks moving in the same direction, while in the "genuine" Hbb topology of LO_{QCD} the two bottoms tend mostly to have opposite directions, leading to one of them having (in the partonic rest frame) the pseudorapidity larger than the one of the Higgs boson in absolute value and with opposite sign. This dynamics is the origin of a flatter $|\Delta \eta(H, j_{b,1})|$ distribution for LO_{QCD} and NLO_{QCD} predictions w.r.t. the LO ones. The presence of real emissions and the VBF topology flattens the distribution moving from LO to NLO_{all} accuracy. The flattening is even stronger moving from the $N_{j_b} \geq 1$ to the $N_{j_b} = 1$ case, which reduces the ZH contribution.

We finally discuss figure 8, which displays the $p_T(j_l)$ distribution on the left and the $\eta(j_l)$ one on the right. In the case of $p_T(j_l)$, we see how going to large $p_T(j_l)$ values, the LO contribution decreases w.r.t the NLO_{OCD} one. We recall the at LO the light jets are only given by bottom quarks with pseudorapidity larger than 2.5 in absolute value, while in the NLO_{QCD} predictions they can be genuine light-jets, with no b-quark inside them. Therefore, by requiring large pseudorapidities it is more difficult to achieve large transverse momenta. On the contrary, going to large $p_T(j_l)$ values, the NLO_{all} contribution increases w.r.t NLO_{QCD} one. Indeed, the light-jet in the VBF topology would not diverge in the limit $p_T(j_l) \rightarrow 0$, at variance with those from real QCD (or QED) emissions. For this reason the $p_T(j_l)$ spectrum at NLO_{all} is much flatter than the one at NLO_{OCD} accuracy. Moving to the $\eta(j_l)$ distributions, the right plots clearly display the fixed-order pathological behaviour for this observable in our calculation. Indeed, in the region $|\eta(j_l)| < 2.5$, the LO_{QCD} and LO predictions are exactly equal to zero. This is the reason why NLO_{QCD} and NLO_{all} scale uncertainties are smaller outside of this region; in the range $|\eta(j_l)| < 2.5$ are in fact "LO-type" predictions. It is interesting to note how the peak of the distribution at LO and NLO_{all} accuracy is in the region $|\eta(j_l)| \gtrsim 2.5$, so the pseudorapidity coverage of the b-jet tagging has a non-trivial impact on the numbers obtained in our work.

4 Conclusions

The precise measurement of the Higgs boson couplings is one of the major goals of the LHC program. In particular, in the case of the Higgs-fermion Yukawa couplings, this translates in the need of measuring the relevant production mechanisms and/or decay modes of the Higgs boson. For what concerns the bottom quark, in principle the extraction of y_b from the measurement of $Hb\bar{b}$ production would be subject to less theoretical assumptions than the corresponding $H \to b\bar{b}$ decay, whose branching ratio depends on all the other Higgs decay modes. However, the measurement of $Hb\bar{b}$ production is plagued by various backgrounds, with very large rates.

In this paper, by computing the QCD and EW complete-NLO predictions for $Hb\bar{b}$ production in the 4FS, we have shown that the irreducible backgrounds involving the HZZ interactions completely submerge the "genuine" y_b^2 -dependent $Hb\bar{b}$ signal. Among these backgrounds, one has both contributions where the accompanying bottom quarks originate from a resonant decay, ZH production with $Z\to b\bar{b}$, but also contributions with a non-resonant spectrum, namely the b-associated VBF topology. Both these classes of irreducible backgrounds have very large cross sections when compared to the "genuine" $Hb\bar{b}$ signal, and because of the different underlying structures, it is extremely complicated to reduce their rate without de facto killing also the signal. On this respect, in our study, we have considered different set of cuts, both on the number of b-tagged jets and possibly vetoing extra light-jet radiation; in all cases the aforementioned backgrounds are at least as large as the signal.

Once the other irreducible backgrounds are also taken into account, namely those coming from the $ggF+b\bar{b}$ topology depending on y_t , their sum overwhelms the signal by about one order of magnitude. Thus, we find that it is tremendously difficult, if not impossible, to directly extract the bottom-quark Yukawa y_b via the measurement of SM $Hb\bar{b}$ production at the LHC. Unless y_b is significantly enlarged by new physics, a scenario which is strongly disfavoured by the $H\to b\bar{b}$ experimental measurements, even for BSM scenarios the direct determination of y_b via this process seems to be hopeless at the LHC. We have also investigated several differential distributions and we have found that moving away from the bulk of the cross section, not only the rates but also the fraction of them that depends on y_b decreases.

We reckon that our study is performed at fixed-order, and neglects parton-shower, hadronisation and detector effects. Taking into account these effects it would be possible to perform a more realistic simulation. However, doing so, one should also consider on top of the $Hb\bar{b}$ irreducible backgrounds also those for the targeted Higgs decays and especially the reducible backgrounds. In general, this will further reduce the signal-over-background ratio. Thus, we do not expect our conclusions to be altered, rather reinforced. Beside the case of the measurement of "genuine" $Hb\bar{b}$ production, results presented in this paper can also be relevant for the background estimation for other Higgs processes, in particular HH production with one Higgs boson decaying to b quarks (see e.g. ref. [102]). Similarly, the $Hb\bar{b}$ final state has to be taken into account when precise predictions for inclusive Higgs boson production are calculated. Therefore, the calculation presented in this paper

can be in principle exploited also for this purpose, however, in this case one should pay attention to not double-count ZH and VBF contributions, which can be computed at higher accuracy via dedicated calculations. We leave studies in this direction for future work. Moreover, regardless of our phenomenological findings, the $Hb\bar{b}$ process remains a key process for the improvement and understanding of techniques for the computation of higher-order corrections in QCD, theoretical developments for the combination 4FS and 5FS computations at different perturbative orders and, as shown in this paper, for a better insight in the structure of the renormalisation condition in the EW sector.

We want to stress that our aim is not discouraging experimental analyses targeting the signatures emerging from $Hb\bar{b}$ production. Similarly, we believe that such signatures and the corresponding contributions from "genuine" $Hb\bar{b}$ production should be taken into account as any other process in global analyses and fits for the determination of Higgs couplings and properties. However, our findings point to the fact that the measurement of "genuine" $Hb\bar{b}$ production is extremely challenging at the LHC and, given the current y_b constraints from $H{\to}b\bar{b}$ decays, its impact on global fit is expected to be negligible. Needless to say, all our phenomenological discussion concerns the LHC, not the possible future colliders, where higher energies and higher luminosities may change completely the picture.

Finally, beside the phenomenological results, we have extended the capabilities of the MG5_AMC framework in order to have the possibility to compute NLO EW corrections and more in general QCD and EW complete-NLO predictions in the 4FS. This feature will be included in a future release of the code. To the best of our knowledge, this work is the first in which NLO EW corrections or complete-NLO predictions are computed in the 4FS for a complete process at hadron colliders. In the case of $Hb\bar{b}$ production, this work represents the first ever full computation of NLO EW corrections and complete-NLO predictions. While the impact of NLO EW corrections is found to be very small, once again complete-NLO predictions turns out to be much larger than naively expected values, due to the presence of new topologies, in this case the ZH and VBF ones.

Acknowledgments

We want to thank for interesting discussions and suggestions Sasha Nikitenko, Frank Tackmann, Maria Ubiali and Marius Wiesemann. We are grateful to the developers of MAD-GRAPH5 AMC@NLO for the long-standing collaboration and for discussions.

The work of D. P. is supported by the Deutsche Forschungsgemeinschaft (DFG) under Germany's Excellence Strategy — EXC 2121 "Quantum Universe" — 390833306. H.S.S is supported by the ILP Labex (ANR-11-IDEX-0004-02, ANR-10-LABX-63).

Open Access. This article is distributed under the terms of the Creative Commons Attribution License (CC-BY 4.0), which permits any use, distribution and reproduction in any medium, provided the original author(s) and source are credited.

References

- [1] ATLAS collaboration, Observation of a new particle in the search for the standard model Higgs boson with the ATLAS detector at the LHC, Phys. Lett. B 716 (2012) 1 [arXiv:1207.7214] [INSPIRE].
- [2] CMS collaboration, Observation of a new boson at a mass of 125 GeV with the CMS experiment at the LHC, Phys. Lett. B 716 (2012) 30 [arXiv:1207.7235] [INSPIRE].
- [3] CMS collaboration, Observation of the Higgs boson decay to a pair of τ leptons with the CMS detector, Phys. Lett. B 779 (2018) 283 [arXiv:1708.00373] [INSPIRE].
- [4] ATLAS collaboration, Cross-section measurements of the Higgs boson decaying to a pair of tau leptons in proton-proton collisions at $\sqrt{s} = 13$ TeV with the ATLAS detector, ATLAS-CONF-2018-021 (2018).
- [5] CMS collaboration, Observation of Higgs boson decay to bottom quarks, Phys. Rev. Lett. 121 (2018) 121801 [arXiv:1808.08242] [INSPIRE].
- [6] ATLAS collaboration, Observation of $H \to b\bar{b}$ decays and VH production with the ATLAS detector, Phys. Lett. B **786** (2018) 59 [arXiv:1808.08238] [INSPIRE].
- [7] ATLAS collaboration, Observation of Higgs boson production in association with a top quark pair at the LHC with the ATLAS detector, Phys. Lett. B 784 (2018) 173

 [arXiv:1806.00425] [INSPIRE].
- [8] CMS collaboration, Observation of ttH production, Phys. Rev. Lett. 120 (2018) 231801 [arXiv:1804.02610] [INSPIRE].
- [9] ATLAS collaboration, Combined measurements of Higgs boson production and decay using up to 80 fb⁻¹ of proton-proton collision data at $\sqrt{s} = 13$ TeV collected with the ATLAS experiment, Phys. Rev. D **101** (2020) 012002 [arXiv:1909.02845] [INSPIRE].
- [10] ATLAS collaboration, A combination of measurements of Higgs boson production and decay using up to 139 fb⁻¹ of proton-proton collision data at $\sqrt{s} = 13$ TeV collected with the ATLAS experiment, Tech. Rep. ATLAS-CONF-2020-027, CERN, Geneva (Aug, 2020).
- [11] ATLAS collaboration, Search for the dimuon decay of the Higgs boson in pp collisions at $\sqrt{s} = 13$ TeV with the ATLAS detector, Phys. Rev. Lett. 119 (2017) 051802 [arXiv:1705.04582] [INSPIRE].
- [12] CMS collaboration, Search for the Higgs boson decaying to two muons in proton-proton collisions at $\sqrt{s} = 13$ TeV, Phys. Rev. Lett. 122 (2019) 021801 [arXiv:1807.06325] [INSPIRE].
- [13] CMS collaboration, Measurement of Higgs boson decay to a pair of muons in proton-proton collisions at $\sqrt{s} = 13$ TeV, CMS-PAS-HIG-19-006 (2020).
- [14] ATLAS collaboration, A search for the dimuon decay of the standard model Higgs boson with the ATLAS detector, arXiv:2007.07830 [INSPIRE].
- [15] ATLAS collaboration, Combination of searches for Higgs boson pairs in pp collisions at $\sqrt{s} = 13$ TeV with the ATLAS detector, Phys. Lett. B 800 (2020) 135103 [arXiv:1906.02025] [INSPIRE].
- [16] ATLAS collaboration, Constraints on the Higgs boson self-coupling from the combination of single-Higgs and double-Higgs production analyses performed with the ATLAS experiment, ATLAS-CONF-2019-049 (2019).

- [17] ATLAS collaboration, Measurement of VH, H → bb production as a function of the vector-boson transverse momentum in 13 TeV pp collisions with the ATLAS detector, JHEP
 05 (2019) 141 [arXiv:1903.04618] [INSPIRE].
- [18] ATLAS collaboration, Measurement of the associated production of a Higgs boson decaying to b quarks with a vector boson at high transverse momentum in pp collisions at $\sqrt{s} = 13$ TeV with the ATLAS detector, Tech. Rep. ATLAS-CONF-2020-007, CERN, Geneva (Apr. 2020).
- [19] ATLAS collaboration, Measurements of WH and ZH production in the $H \to b\bar{b}$ decay channel in pp collisions at 13 TeV with the ATLAS detector, arXiv:2007.02873 [INSPIRE].
- [20] ATLAS collaboration, Measurement of the associated production of a Higgs boson decaying into b-quarks with a vector boson at high transverse momentum in pp collisions at $\sqrt{s} = 13$ TeV with the ATLAS detector, arXiv: 2008.02508 [INSPIRE].
- [21] H. Mantler and M. Wiesemann, Top- and bottom-mass effects in hadronic Higgs production at small transverse momenta through LO+NLL, Eur. Phys. J. C 73 (2013) 2467 [arXiv:1210.8263] [INSPIRE].
- [22] M. Grazzini and H. Sargsyan, Heavy-quark mass effects in Higgs boson production at the LHC, JHEP 09 (2013) 129 [arXiv:1306.4581] [INSPIRE].
- [23] A. Banfi, P.F. Monni and G. Zanderighi, Quark masses in Higgs production with a jet veto, JHEP 01 (2014) 097 [arXiv:1308.4634] [INSPIRE].
- [24] E. Bagnaschi, G. Degrassi, P. Slavich and A. Vicini, *Higgs production via gluon fusion in the POWHEG approach in the SM and in the MSSM*, *JHEP* **02** (2012) 088 [arXiv:1111.2854] [INSPIRE].
- [25] R. Frederix, S. Frixione, E. Vryonidou and M. Wiesemann, *Heavy-quark mass effects in Higgs plus jets production*, *JHEP* **08** (2016) 006 [arXiv:1604.03017] [INSPIRE].
- [26] E. Bagnaschi, R.V. Harlander, H. Mantler, A. Vicini and M. Wiesemann, Resummation ambiguities in the Higgs transverse-momentum spectrum in the Standard Model and beyond, JHEP 01 (2016) 090 [arXiv:1510.08850] [INSPIRE].
- [27] H. Mantler and M. Wiesemann, Hadronic Higgs production through NLO + PS in the SM, the 2HDM and the MSSM, Eur. Phys. J. C 75 (2015) 257 [arXiv:1504.06625] [INSPIRE].
- [28] R.V. Harlander, H. Mantler and M. Wiesemann, Transverse momentum resummation for Higgs production via gluon fusion in the MSSM, JHEP 11 (2014) 116 [arXiv:1409.0531] [INSPIRE].
- [29] S. Dittmaier, M. Krämer and M. Spira, Higgs radiation off bottom quarks at the Tevatron and the CERN LHC, Phys. Rev. D 70 (2004) 074010 [hep-ph/0309204] [INSPIRE].
- [30] S. Dawson, C.B. Jackson, L. Reina and D. Wackeroth, Exclusive Higgs boson production with bottom quarks at hadron colliders, Phys. Rev. D 69 (2004) 074027 [hep-ph/0311067] [INSPIRE].
- [31] S. Dawson, C.B. Jackson, L. Reina and D. Wackeroth, *Higgs production in association with bottom quarks at hadron colliders*, *Mod. Phys. Lett. A* **21** (2006) 89 [hep-ph/0508293] [INSPIRE].
- [32] N. Liu, L. Wu, P. Wu and J.M. Yang, Complete one-loop effects of SUSY QCD in bbh production at the LHC under current experimental constraints, JHEP **01** (2013) 161 [arXiv:1208.3413] [INSPIRE].

- [33] S. Dittmaier, P. Häfliger, M. Krämer, M. Spira and M. Walser, Neutral MSSM Higgs-boson production with heavy quarks: NLO supersymmetric QCD corrections, Phys. Rev. D 90 (2014) 035010 [arXiv:1406.5307] [INSPIRE].
- [34] D. Dicus, T. Stelzer, Z. Sullivan and S. Willenbrock, Higgs boson production in association with bottom quarks at next-to-leading order, Phys. Rev. D 59 (1999) 094016 [hep-ph/9811492] [INSPIRE].
- [35] C. Balázs, H.-J. He and C.P. Yuan, QCD corrections to scalar production via heavy quark fusion at hadron colliders, Phys. Rev. D 60 (1999) 114001 [hep-ph/9812263] [INSPIRE].
- [36] R.V. Harlander and W.B. Kilgore, Higgs boson production in bottom quark fusion at next-to-next-to leading order, Phys. Rev. D 68 (2003) 013001 [hep-ph/0304035] [INSPIRE].
- [37] C. Duhr, F. Dulat and B. Mistlberger, Higgs boson production in bottom-quark fusion to third order in the strong coupling, Phys. Rev. Lett. 125 (2020) 051804 [arXiv:1904.09990] [INSPIRE].
- [38] J.M. Campbell, R. Ellis, F. Maltoni and S. Willenbrock, *Higgs-boson production in association with a single bottom quark*, *Phys. Rev. D* **67** (2003) 095002 [hep-ph/0204093] [INSPIRE].
- [39] R.V. Harlander, K.J. Ozeren and M. Wiesemann, Higgs plus jet production in bottom quark annihilation at next-to-leading order, Phys. Lett. B 693 (2010) 269 [arXiv:1007.5411] [INSPIRE].
- [40] R. Harlander and M. Wiesemann, Jet-veto in bottom-quark induced Higgs production at next-to-next-to-leading order, JHEP 04 (2012) 066 [arXiv:1111.2182] [INSPIRE].
- [41] S. Bühler, F. Herzog, A. Lazopoulos and R. Müller, The fully differential hadronic production of a Higgs boson via bottom quark fusion at NNLO, JHEP 07 (2012) 115 [arXiv:1204.4415] [INSPIRE].
- [42] K.J. Ozeren, Analytic results for Higgs production in bottom fusion, JHEP 11 (2010) 084 [arXiv:1010.2977] [INSPIRE].
- [43] A. Belyaev, P.M. Nadolsky and C.-P. Yuan, Transverse momentum resummation for Higgs boson produced via $b\bar{b}$ fusion at hadron colliders, JHEP **04** (2006) 004 [hep-ph/0509100] [INSPIRE].
- [44] R.V. Harlander, A. Tripathi and M. Wiesemann, Higgs production in bottom quark annihilation: Transverse momentum distribution at NNLO+NNLL, Phys. Rev. D 90 (2014) 015017 [arXiv:1403.7196] [INSPIRE].
- [45] M. Wiesemann, R. Frederix, S. Frixione, V. Hirschi, F. Maltoni and P. Torrielli, Higgs production in association with bottom quarks, JHEP 02 (2015) 132 [arXiv:1409.5301] [INSPIRE].
- [46] B. Jager, L. Reina and D. Wackeroth, *Higgs boson production in association with b jets in the POWHEG BOX, Phys. Rev. D* **93** (2016) 014030 [arXiv:1509.05843] [INSPIRE].
- [47] F. Krauss, D. Napoletano and S. Schumann, Simulating b-associated production of Z and Higgs bosons with the SHERPA event generator, Phys. Rev. D 95 (2017) 036012 [arXiv:1612.04640] [INSPIRE].
- [48] F. Maltoni, G. Ridolfi and M. Ubiali, b-initiated processes at the LHC: a reappraisal, JHEP 07 (2012) 022 [Erratum ibid. 04 (2013) 095] [arXiv:1203.6393] [INSPIRE].
- [49] M. Lim, F. Maltoni, G. Ridolfi and M. Ubiali, Anatomy of double heavy-quark initiated processes, JHEP 09 (2016) 132 [arXiv:1605.09411] [INSPIRE].

- [50] S. Forte, D. Napoletano and M. Ubiali, *Higgs production in bottom-quark fusion in a matched scheme*, *Phys. Lett. B* **751** (2015) 331 [arXiv:1508.01529] [INSPIRE].
- [51] S. Forte, D. Napoletano and M. Ubiali, *Higgs production in bottom-quark fusion: matching beyond leading order*, *Phys. Lett. B* **763** (2016) 190 [arXiv:1607.00389] [INSPIRE].
- [52] M. Bonvini, A.S. Papanastasiou and F.J. Tackmann, Resummation and matching of b-quark mass effects in bbH production, JHEP 11 (2015) 196 [arXiv:1508.03288] [INSPIRE].
- [53] M. Bonvini, A.S. Papanastasiou and F.J. Tackmann, Matched predictions for the $b\bar{b}H$ cross section at the 13 TeV LHC, JHEP 10 (2016) 053 [arXiv:1605.01733] [INSPIRE].
- [54] C. Duhr, F. Dulat, V. Hirschi and B. Mistlberger, Higgs production in bottom quark fusion: matching the 4- and 5-flavour schemes to third order in the strong coupling, JHEP 08 (2020) 017 [arXiv:2004.04752] [INSPIRE].
- [55] N. Deutschmann, F. Maltoni, M. Wiesemann and M. Zaro, *Top-Yukawa contributions to bbH production at the LHC*, *JHEP* **07** (2019) 054 [arXiv:1808.01660] [INSPIRE].
- [56] Y. Zhang, NLO electroweak effects on the Higgs boson production in association with a bottom quark pair at the LHC, Phys. Rev. D 96 (2017) 113009 [arXiv:1708.08790] [INSPIRE].
- [57] R. Frederix, S. Frixione, V. Hirschi, D. Pagani, H.-S. Shao and M. Zaro, The automation of next-to-leading order electroweak calculations, JHEP 07 (2018) 185 [arXiv:1804.10017] [INSPIRE].
- [58] S. Frixione, V. Hirschi, D. Pagani, H.S. Shao and M. Zaro, Weak corrections to Higgs hadroproduction in association with a top-quark pair, JHEP 09 (2014) 065 [arXiv:1407.0823] [INSPIRE].
- [59] S. Frixione, V. Hirschi, D. Pagani, H.S. Shao and M. Zaro, Electroweak and QCD corrections to top-pair hadroproduction in association with heavy bosons, JHEP 06 (2015) 184 [arXiv:1504.03446] [INSPIRE].
- [60] D. Pagani, I. Tsinikos and M. Zaro, The impact of the photon PDF and electroweak corrections on $t\bar{t}$ distributions, Eur. Phys. J. C 76 (2016) 479 [arXiv:1606.01915] [INSPIRE].
- [61] R. Frederix, S. Frixione, V. Hirschi, D. Pagani, H.-S. Shao and M. Zaro, *The complete NLO corrections to dijet hadroproduction*, *JHEP* **04** (2017) 076 [arXiv:1612.06548] [INSPIRE].
- [62] M. Czakon, D. Heymes, A. Mitov, D. Pagani, I. Tsinikos and M. Zaro, Top-pair production at the LHC through NNLO QCD and NLO EW, JHEP 10 (2017) 186 [arXiv:1705.04105] [INSPIRE].
- [63] R. Frederix, D. Pagani and M. Zaro, Large NLO corrections in $t\bar{t}W^{\pm}$ and $t\bar{t}t\bar{t}$ hadroproduction from supposedly subleading EW contributions, JHEP **02** (2018) 031 [arXiv:1711.02116] [INSPIRE].
- [64] A. Broggio, A. Ferroglia, R. Frederix, D. Pagani, B.D. Pecjak and I. Tsinikos, Top-quark pair hadroproduction in association with a heavy boson at NLO+NNLL including EW corrections, JHEP 08 (2019) 039 [arXiv:1907.04343] [INSPIRE].
- [65] R. Frederix, D. Pagani and I. Tsinikos, Precise predictions for single-top production: the impact of EW corrections and QCD shower on the t-channel signature, JHEP 09 (2019) 122 [arXiv:1907.12586] [INSPIRE].
- [66] J. Alwall et al., The automated computation of tree-level and next-to-leading order differential cross sections, and their matching to parton shower simulations, JHEP 07 (2014) 079 [arXiv:1405.0301] [INSPIRE].

- [67] S. Frixione, Z. Kunszt and A. Signer, Three jet cross-sections to next-to-leading order, Nucl. Phys. B 467 (1996) 399 [hep-ph/9512328] [INSPIRE].
- [68] S. Frixione, A general approach to jet cross-sections in QCD, Nucl. Phys. B **507** (1997) 295 [hep-ph/9706545] [INSPIRE].
- [69] R. Frederix, S. Frixione, F. Maltoni and T. Stelzer, Automation of next-to-leading order computations in QCD: The FKS subtraction, JHEP 10 (2009) 003 [arXiv:0908.4272] [INSPIRE].
- [70] R. Frederix, S. Frixione, A.S. Papanastasiou, S. Prestel and P. Torrielli, Off-shell single-top production at NLO matched to parton showers, JHEP 06 (2016) 027 [arXiv:1603.01178] [INSPIRE].
- [71] A. Denner, S. Dittmaier, M. Roth and D. Wackeroth, Predictions for all processes $e^+e^- \to 4$ fermions $+ \gamma$, Nucl. Phys. B **560** (1999) 33 [hep-ph/9904472] [INSPIRE].
- [72] A. Denner, S. Dittmaier, M. Roth and L.H. Wieders, Electroweak corrections to charged-current e⁺e⁻ → 4 fermion processes: technical details and further results, Nucl. Phys. B 724 (2005) 247 [Erratum ibid. 854 (2012) 504] [hep-ph/0505042] [INSPIRE].
- [73] A. Denner and S. Dittmaier, *Electroweak radiative corrections for collider physics*, *Phys. Rept.* **864** (2020) 1 [arXiv:1912.06823] [INSPIRE].
- [74] J. Bendavid et al., Les Houches 2017: physics at TeV colliders standard model working group report, arXiv:1803.07977 [INSPIRE].
- [75] V. Hirschi, R. Frederix, S. Frixione, M.V. Garzelli, F. Maltoni and R. Pittau, Automation of one-loop QCD corrections, JHEP 05 (2011) 044 [arXiv:1103.0621] [INSPIRE].
- [76] G. Ossola, C.G. Papadopoulos and R. Pittau, Reducing full one-loop amplitudes to scalar integrals at the integrand level, Nucl. Phys. B 763 (2007) 147 [hep-ph/0609007] [INSPIRE].
- [77] P. Mastrolia, E. Mirabella and T. Peraro, Integrand reduction of one-loop scattering amplitudes through Laurent series expansion, JHEP 06 (2012) 095 [Erratum ibid. 11 (2012) 128] [arXiv:1203.0291] [INSPIRE].
- [78] G. Passarino and M.J.G. Veltman, One loop corrections for e^+e^- annihilation into $\mu^+\mu^-$ in the Weinberg model, Nucl. Phys. B **160** (1979) 151 [INSPIRE].
- [79] A.I. Davydychev, A simple formula for reducing Feynman diagrams to scalar integrals, Phys. Lett. B 263 (1991) 107 [INSPIRE].
- [80] A. Denner and S. Dittmaier, Reduction schemes for one-loop tensor integrals, Nucl. Phys. B 734 (2006) 62 [hep-ph/0509141] [INSPIRE].
- [81] G. Ossola, C.G. Papadopoulos and R. Pittau, CutTools: a program implementing the OPP reduction method to compute one-loop amplitudes, JHEP 03 (2008) 042 [arXiv:0711.3596] [INSPIRE].
- [82] T. Peraro, Ninja: automated integrand reduction via Laurent expansion for one-loop amplitudes, Comput. Phys. Commun. 185 (2014) 2771 [arXiv:1403.1229] [INSPIRE].
- [83] V. Hirschi and T. Peraro, Tensor integrand reduction via Laurent expansion, JHEP 06 (2016) 060 [arXiv:1604.01363] [INSPIRE].
- [84] A. Denner, S. Dittmaier and L. Hofer, Collier: a Fortran-based Complex One-Loop LIbrary in Extended Regularizations, Comput. Phys. Commun. 212 (2017) 220 [arXiv:1604.06792] [INSPIRE].

- [85] F. Cascioli, P. Maierhofer and S. Pozzorini, Scattering amplitudes with open loops, Phys. Rev. Lett. 108 (2012) 111601 [arXiv:1111.5206] [INSPIRE].
- [86] J.M. Cullen, B.D. Pecjak and D.J. Scott, *NLO corrections to* $h \to b\bar{b}$ decay in SMEFT, *JHEP* **08** (2019) 173 [arXiv:1904.06358] [INSPIRE].
- [87] LHC HIGGS CROSS SECTION WORKING GROUP collaboration, Handbook of LHC Higgs Cross Sections: 4. Deciphering the nature of the Higgs sector, arXiv:1610.07922 [INSPIRE].
- [88] G. Apolinnari et al., High-Luminosity Large Hadron Collider (HL-LHC): technical design report v. 0.1, CYRM-2017-004 (2017).
- [89] P. Marquard, A.V. Smirnov, V.A. Smirnov and M. Steinhauser, Quark mass relations to four-loop order in perturbative QCD, Phys. Rev. Lett. 114 (2015) 142002 [arXiv:1502.01030] [INSPIRE].
- [90] A.L. Kataev and V.S. Molokoedov, On the flavour dependence of the $\mathcal{O}(\alpha_s^4)$ correction to the relation between running and pole heavy quark masses, Eur. Phys. J. Plus 131 (2016) 271 [arXiv:1511.06898] [INSPIRE].
- [91] M. Cacciari, G.P. Salam and G. Soyez, The anti- k_t jet clustering algorithm, JHEP **04** (2008) 063 [arXiv:0802.1189] [INSPIRE].
- [92] M. Cacciari, G.P. Salam and G. Soyez, FastJet user manual, Eur. Phys. J. C 72 (2012) 1896 [arXiv:1111.6097] [INSPIRE].
- [93] NNPDF collaboration, Illuminating the photon content of the proton within a global PDF analysis, SciPost Phys. 5 (2018) 008 [arXiv:1712.07053] [INSPIRE].
- [94] NNPDF collaboration, Parton distributions from high-precision collider data, Eur. Phys. J. C 77 (2017) 663 [arXiv:1706.00428] [INSPIRE].
- [95] A. Manohar, P. Nason, G.P. Salam and G. Zanderighi, How bright is the proton? A precise determination of the photon parton distribution function, Phys. Rev. Lett. 117 (2016) 242002 [arXiv:1607.04266] [INSPIRE].
- [96] A.V. Manohar, P. Nason, G.P. Salam and G. Zanderighi, The photon content of the proton, JHEP 12 (2017) 046 [arXiv:1708.01256] [INSPIRE].
- [97] J.R. Andersen et al., Les Houches 2015: physics at TeV colliders standard model working group report, in the proceedings of the 9th Les Houches Workshop on Physics at TeV Colliders, June 1–19, Les Houches, France (2016) [arXiv:1605.04692] [INSPIRE].
- [98] M. Cacciari, M. Greco and P. Nason, The p_T spectrum in heavy flavor hadroproduction, JHEP 05 (1998) 007 [hep-ph/9803400] [INSPIRE].
- [99] B. Biedermann, A. Denner and M. Pellen, Large electroweak corrections to vector-boson scattering at the Large Hadron Collider, Phys. Rev. Lett. 118 (2017) 261801 [arXiv:1611.02951] [INSPIRE].
- [100] B. Biedermann, A. Denner and M. Pellen, Complete NLO corrections to W⁺W⁺ scattering and its irreducible background at the LHC, JHEP 10 (2017) 124 [arXiv:1708.00268] [INSPIRE].
- [101] LHC HIGGS CROSS SECTION WORKING GROUP collaboration, Handbook of LHC Higgs Cross Sections: 3. Higgs properties, arXiv:1307.1347 [INSPIRE].
- [102] S. Homiller and P. Meade, Measurement of the triple Higgs coupling at a HE-LHC, JHEP 03 (2019) 055 [arXiv:1811.02572] [INSPIRE].