The baryon density of the Universe from an improved rate of deuterium burning

- ³ V. Mossa¹, K. Stöckel^{2,3}, F. Cavanna⁴, F. Ferraro^{4,5}, M. Aliotta⁶, F. Barile¹, D. Bemmerer²,
- 4 A. Best⁷, A. Boeltzig^{8,9}, C. Broggini¹⁰, C.G. Bruno⁶, A. Caciolli^{10,11}, T. Chillery⁶, G.F. Ciani^{8,9},
- ⁵ P. Corvisiero^{4,5}, L. Csedreki^{8,9}, T. Davinson⁶, R. Depalo¹⁰, A. Di Leva⁷, Z. Elekes¹², E.M. Fiore^{1,13},
- 6 A. Formicola⁹, Zs. Fülöp¹², G. Gervino¹⁴, A. Guglielmetti¹⁵, C. Gustavino¹⁶, G. Gyürky¹², A. Kievsky¹⁷,
- G. Imbriani⁷, M. Junker⁹, I. Kochanek⁹, M. Lugaro^{18,19}, L.E. Marcucci^{17,20}, G. Mangano⁷, P. Marigo^{10,11},
- 8 E. Masha¹⁵, R. Menegazzo¹⁰, F.R. Pantaleo^{1,21}, V. Paticchio¹, R. Perrino¹, D. Piatti¹⁰, O. Pisanti⁷,
- 9 P. Prati^{4,5}, L. Schiavulli^{1,13}, O. Straniero^{9,22}, T. Szücs², M. P. Takács^{2,3}, D. Trezzi¹⁵, M. Viviani¹⁷,
- ¹⁰ S. Zavatarelli⁴
- November 24, 2020
- ¹² INFN, Sezione di Bari, via E. Orabona 4, 70125 Bari, Italy
- ¹³ Helmholtz-Zentrum Dresden-Rossendorf, Bautzner Landstraße 400, 01328 Dresden, Germany
- ³Technische Universität Dresden, Zellescher Weg 19, 01069 Dresden, Germany
- ⁴INFN, Sezione di Genova, Via Dodecaneso 33, 16146 Genova, Italy
- ¹⁶ Università degli Studi di Genova, Via Dodecaneso 33, 16146 Genova, Italy
- ⁶ SUPA, School of Physics and Astrophysics, University of Edinburgh, Peter Guthrie Tait Road,
- 18 EH9 3FD Edinburgh, United Kingdom
- ⁷ Università degli Studi di Napoli "Federico II", and INFN, Sezione di Napoli, Via Cintia 21, 80126

[§]Permanent Address: INFN, Sezione di Torino, Via P. Giuria 1, 10125 Torino, Italy

[†]Permanent Address: INFN Sezione di Lecce, Via per Arnesano, 73100 Lecce, Italy

- 20 Napoli, Italy
- ⁸ Gran Sasso Science Institute, Viale F. Crispi 7, 67100 L'Aquila, Italy
- ⁹INFN, Laboratori Nazionali del Gran Sasso (LNGS), Via G. Acitelli 22, 67100 Assergi, Italy
- ¹⁰ INFN, Sezione di Padova, Via F. Marzolo 8, 35131 Padova, Italy
- ²⁴ Università degli Studi di Padova, Via F. Marzolo 8, 35131 Padova, Italy
- ¹²Institute for Nuclear Research (Atomki), PO Box 51, 4001 Debrecen, Hungary
- ²⁶ Università degli Studi di Bari, Dipartimento Interateneo di Fisica, Via G. Amendola 173, 70126
- 27 Bari, Italy
- ¹⁴Università degli Studi di Torino and INFN, Sezione di Torino, Via P. Giuria 1, 10125 Torino,
- 29 Italy
- 15 Università degli Studi di Milano and INFN, Sezione di Milano, Via G. Celoria 16, 20133 Milano,
- 31 Italy
- ¹⁶INFN, Sezione di Roma, Piazzale A. Moro 2, 00185 Roma, Italy
- ¹⁷INFN, Sezione di Pisa, Largo B.Pontecorvo 3, 56127 Pisa, Italy
- ¹⁸Konkoly Observatory, Research Centre for Astronomy and Earth Sciences, MTA Centre for Ex-
- cellence, Konkoly Thege Miklos 15-17, H-1121 Budapest, Hungary
- ¹⁹ELTE Eötvös Loránd University, Institute of Physics, Budapest 1117, Pázmány Péter sétány 1/A,
- 37 Hungary
- ²⁰Università degli Studi di Pisa, Dipartimento di Fisica "E. Fermi", Largo B. Pontecorvo 3, 56127
- зэ Pisa, Italy
- ⁴⁰ Politecnico di Bari, Dipartimento Interateneo di Fisica, Via G. Amendola 173, 70126 Bari, Italy

²²INAF Osservatorio Astronomico d'Abruzzo, Via Mentore Maggini, 64100 Teramo, Italy

Among the light elements produced during Big Bang Nucleosynthesis^{1,2} (BBN), deuterium is an excellent indicator of cosmological parameters because its abundance is highly sensitive to the primordial baryon density and also depends on the number of neutrino species permeating the early Universe. While astronomical observations of primordial deuterium abundance have reached percent accuracy³, theoretical predictions⁴⁻⁶ based on BBN are hampered by large uncertainties on the cross section of the deuterium burning $D(p,\gamma)^3$ He process. Here we show that our improved cross sections finally allow for BBN estimates of the baryon density at the 1.6% level, in excellent agreement with a recent analysis of the Cosmic Microwave Background⁷. Improved cross-section data were obtained by exploiting the negligible cosmic-ray background deep underground at the Laboratory for Underground Nuclear Astrophysics (LUNA) of the Laboratori Nazionali del Gran Sasso (Italy) 8,9. We bombarded a high-purity deuterium gas target¹⁰ with an intense proton beam from the LUNA 400 kV accelerator¹¹ and detected the γ rays from the nuclear reaction under study with a high-purity germanium detector. Our experimental results settle the most uncertain nuclear physics input to BBN calculations and substantially improve the reliability of using primordial abundances as probes of the physics of the early Universe.

Light elements were produced in the first few minutes of the Universe through a sequence of nuclear reactions known as Big Bang Nucleosynthesis (BBN)^{1,2}. The theoretical description of BBN is based on the standard cosmological model (hereafter the "ΛCDM model"²), which assumes a homogeneous and isotropic universe governed by general relativity and by the Standard Model of

particle physics. Under these assumptions, BBN predicts the abundances of primordial nuclides, mainly 2 H (hereafter D), 3 He, 4 He, and 7 Li, as a function of one parameter only, the density of ordinary matter, or baryon density, $\Omega_b h^2$ (see Fields *et al.*¹² for a recent review). Therefore, a comparison between the observed primordial abundances and those predicted by the BBN can be used to constrain this fundamental quantity. Yet an independent evaluation of $\Omega_b h^2$ can also be obtained by measuring the anisotropies in the Cosmic Microwave Background (CMB), the relic electromagnetic radiation left over from the Big Bang.

It should be noted that $\Omega_b h^2$ from the CMB reflects the baryon density of the Universe at the re-combination epoch, some 380,000 years after the Big Bang. However, according to the Λ CDM model, the baryon density can only vary as a result of the expansion of the Universe and thus its present-day value inferred from either CMB and BBN should be the same. Therefore, the evaluation of $\Omega_b h^2$ based on BBN alone is critical as it can either support the Λ CDM model or point to new physics between the BBN and CMB epochs². We present a new evaluation of $\Omega_b h^2$ from BBN based on improved experimental nuclear physics inputs obtained at the Laboratory for Underground Nuclear Astrophysics (LUNA)^{8,9} of the INFN Laboratori Nazionali del Gran Sasso (Italy).

Of the elements produced during the BBN, deuterium (D) is an excellent indicator of cosmological parameters in the early Universe because its abundance is the most sensitive to the baryon density $\Omega_{\rm b}h^2$ and also depends on the radiation density, usually expressed in terms of the effective number $N_{\rm eff}$ of neutrino species². Since deuterium is almost exclusively produced during

BBN, and is only destroyed during stellar evolution, its primordial abundance can be obtained from astrophysical sites not affected by stellar evolution⁴. The best determination of the deuterium abundance is presently obtained by analysing the light spectra of quasars crossing pristine gas clouds at high redshift. Recent astronomical observations³ have reached excellent precision and provide a weighted mean value of the primordial deuterium abundance relative to hydrogen, $(D/H)_{obs} = (2.527 \pm 0.030) \times 10^{-5}$, with a 1% uncertainty³ (hereafter, quoted errors are at 68%) confidence level unless stated otherwise). By contrast, theoretical predictions of D/H based on BBN, (D/H)_{BBN}, are less clear: Coc et al.⁵ report a value in agreement with observations, but with a higher uncertainty, while Pitrou et al.⁴ report a value in tension with observations, albeit with a similar precision. Improving such predictions requires an accurate knowledge of the nuclear 91 reaction rates involved in the synthesis of deuterium: specifically, production via the well-known $p(n,\gamma)D$ process, and destruction via the $D(d,n)^3He$, $D(d,p)^3H$, and $D(p,\gamma)^3He$ reactions. Of these, the $D(p,\gamma)^3$ He reaction^{4–6} carries the largest uncertainties because of insufficient experimental data at relevant BBN energies. While the $D(p,\gamma)^3$ He cross section, or equivalently its S factor (see Methods " $D(p,\gamma)^3$ He cross-section measurements at LUNA"), is well known¹³ at low energies, $E \simeq 3-20~{\rm keV}$ (energies are in the centre of mass system unless stated otherwise), higher energy data¹⁴⁻¹⁷ are affected by systematic uncertainties of 9% or more. In addition, a recent ab-initio theoretical calculation¹⁸ disagrees at the level of 20-30% with a widely used S-factor best fit¹⁹ to selected data sets $^{13-15,20}$ and at the level of $\sim 8\%$ with a fit by Iliadis et al. 21 . As a result, BBN predictions of primordial deuterium abundance remain unsatisfactory, which calls for improved measurements of the $D(p,\gamma)^3$ He reaction cross-section over a wide energy range^{3-6,12}.

The new measurement of the $D(p,\gamma)^3$ He cross section discussed in this paper was performed 103 at the LUNA-400kV accelerator¹¹, a world-leading facility to study nuclear reactions at the lowest energies frontier of nuclear astrophysics. The million-fold reduction in cosmic-ray muons of the deep-underground location⁸ and a careful commissioning¹⁰ of the experimental setup aimed at minimising all sources of systematic errors have led to $D(p,\gamma)^3$ He cross-section data of un-107 precedented precision and with overall uncertainties below 3% over the measured energy region 108 (E = 32 - 263 keV), relevant to BBN energies (E = 30 - 300 keV), see Methods). As shown 109 in Figure 1, the new data represent a significant improvement compared to previous work^{14,15,17}. 110 Our new S-factor best fit (red solid line) implies a destruction of deuterium that is faster com-111 pared to the best fit¹⁹ of previous experimental data (blue dashed curve), and slower compared to 112 predictions based on the *ab-initio* calculation¹⁸ (black dotted curve). 113

To explore the impact of our $D(p,\gamma)^3$ He S-factor on the predicted primordial deuterium abundance, we used the second release²² of the numerical BBN code PArthENoPE. Under the assumption of the Λ CDM model, with^{23,24} $N_{\rm eff}=3.045$, we performed a Bayesian likelihood analysis (see Methods) to derive $\Omega_{\rm b}h^2$ using the observed deuterium abundance, $(D/H)_{\rm obs}$, and the theoretical behaviour of $(D/H)_{\rm BBN}$ (now including the new LUNA data). We obtain $\Omega_{\rm b}h^2({\rm BBN})=0.02233\pm0.00036$. As shown in Figure 2, this value is a factor of 2 more precise than that obtained using a previous S factor¹⁹ and now in much better agreement with the $\Omega_{\rm b}h^2$ based on CMB data¹² (see values in Table 1). The use of BBN deuterium alone as a baryometer has now approached a precision comparable to that obtained from CMB analyses^{7,12}. The fact that the present-day values of $\Omega_{\rm b}h^2({\rm BBN})$ and $\Omega_{\rm b}h^2({\rm CMB})$ are fully consistent with each other (Table 1) offers evidence of

the validity of the Λ CDM model adopted here.

We note that if we use the baryon density provided by the PLANCK Collaboration⁷, we derive a theoretical prediction on deuterium abundance $(D/H)_{BBN} = (2.52 \pm 0.03 \pm 0.06) \times 10^{-5}$, in excellent agreement with astronomical observations³ $(D/H)_{obs} = (2.527 \pm 0.030) \times 10^{-5}$. The quoted errors on $(D/H)_{BBN}$ stem from the propagation of uncertainties in the baryon density (first error) and the nuclear rates (second error).

To probe the existence of physics beyond the Λ CDM model, we performed likelihood analy-130 ses in which both $\Omega_{\rm b}h^2$ and $N_{\rm eff}$ were left as free parameters. Since the deuterium abundance alone 131 cannot be used to constrain $\Omega_{\rm b}h^2$ and $N_{\rm eff}$ when they are both varied, we considered two cases 132 with additional inputs. In one case, hereafter (D+CMB), we used the deuterium abundance, both 133 observed (D/H)_{obs} and predicted (D/H)_{BBN}, combined with a Gaussian distribution of the CMB 134 baryon density⁷, with mean value and uncertainty as obtained by PLANCK without constraining 135 $N_{\rm eff}$; in the second case, hereafter (D+Y_p), we used observed and predicted values of both the deuterium abundance and the ⁴He mass fraction²⁵, Y_p , without constraining $\Omega_b h^2$. Results are shown in Figure 3 as contour plots in the plane $N_{\rm eff}$ vs. $\Omega_{\rm b}h^2$. Numerical values at 68% confidence level are reported in Table 1. We note that, at the 99% confidence level, we obtain $N_{
m eff} = 2.95^{+0.61}_{-0.57}$ 139 and $N_{\rm eff}=2.86^{+0.75}_{-0.67}$ for the two (D+CMB) and (D+Y_p) cases, respectively. Our largest values of 140 $N_{
m eff}$ deviate by at most 20% from its standard value 23,24 $N_{
m eff}=3.045$. This implies a maximum amount of "dark radiation", due to particle species which are not foreseen by the standard model 142 of particle physics, in agreement with PLANCK⁷.

Although the (D+CMB) and (D+Y_p) cases discussed above lead to consistent outcomes, the (D+Y_p) result depends on the value of Y_p used. In our analysis, we adopted the value of Aver $et~al.^{25}$, which is close to those of Peimbert $et~al.^{26}$, Valerdi $et~al.^{27}$, and the recommended value in Tanabashi $et~al.^{2}$. When the much higher Y_p value of Izotov $et~al.^{28}$ is used, we obtain $N_{\rm eff}=3.60^{+0.45}_{-0.43}$ (99% confidence level).

To conclude, we have measured the $D(p,\gamma)^3$ He reaction cross section to an unprecedented precision of better than 3% by exploiting the million-fold reduction in cosmic-ray muons at LUNA. The new S factor has led to a remarkable improvement in the evaluation of the present-day baryon density, $\Omega_b h^2$, using standard Big Bang Nucleosynthesis alone. Our value is now in better agreement with the one derived from the analysis of the Cosmic Microwave Background anisotropies and provides further support to the standard cosmological model. When combined with additional inputs such as CMB baryon density or the primordial helium abundance, our data also provide a strong experimental foundation to constrain the amount of dark radiation.

157 Methods

 $D(p,\gamma)^3$ He cross-section measurements at LUNA. The cross section of the $D(p,\gamma)^3$ He reaction $(Q=5.493~{\rm MeV})$ was measured in direct kinematics using a high intensity $(100-300~{\mu}{\rm A})$ proton beam from the LUNA-400kV accelerator¹¹ over the full dynamic energy range $E_p=50-395~{\rm keV}$, corresponding to centre-of-mass energies $E=33-263~{\rm keV}$. The beam was sent onto a windowless and extended gas target containing high-purity (99.999%) deuterium maintained at a pressure of $P=0.3~{\rm mbar}$ by a system of three differential pumping stages. A copper calorimeter $P=0.3~{\rm mbar}$ by a system of three differential pumping stages. A copper calorimeter $P=0.3~{\rm mbar}$ by a system of three differential pumping stages. A copper calorimeter $P=0.3~{\rm mbar}$ by a three end of the gas target stopped the beam and allowed its intensity to be measured. Gamma rays from the $P=0.3~{\rm mbar}$ beam were detected by a large high-purity germanium detector (HPGe) mounted in close geometry under the target chamber and facing its centre. Full details of the experimental setup and its commissioning have been described elsewhere.

For an extended gas target of length L, the cross section of the $D(p,\gamma)^3$ He reaction can be expressed in terms of experimentally measurable quantities as:

$$\sigma(E) = \frac{N_{\gamma}(E)}{N_{p} \int_{0}^{L} \rho(z) \epsilon(z, E_{\gamma}) W(z) dz}$$
 (1)

where $N_{\gamma}(E)$ is the net number of detected γ rays at a given interaction energy E,N_{p} is the number of incident protons, $\rho(z)$ is the number density of target atoms as a function of interaction position z along the target, $\varepsilon(z,E_{\gamma})$ is the γ -ray detection efficiency, and W(z) is a term accounting for the angular distribution of the emitted γ rays.

Under experimental conditions at LUNA, the γ rays emitted by the D(p, γ)³He reaction ($Q=5.5~{\rm MeV}$) have energies $E_{\gamma}=5.5-5.8~{\rm MeV}$, i.e. far away from the energy of the com-

monly used radioactive sources. Thus, a measurement of the detection (photo-peak) efficiency was performed using different-energy γ rays emitted in cascade from the well-known resonant reaction $^{14}\text{N}(p,\gamma_1\gamma_2)^{15}\text{O}$. Efficiency corrections were validated by extensive Monte-Carlo simulations as described in detail in Mossa *et al.* 10 .

To reduce the uncertainty on the final cross-section, we performed dedicated measurements to minimise the systematic errors associated with each term of Eq. (1).

A typical γ -ray spectrum taken at a proton beam energy $E_{\rm p}=50~{\rm keV}$ is shown in Extended 182 Data Figure 1. We note that the γ -ray background at LUNA is 3-4 orders of magnitude lower than 183 on the Earth's surface⁸ in the region of interest $(E_{\gamma} \simeq 5.5 - 5.8 \text{ MeV})$ for the D(p, γ)³He reaction. 184 As a result, the counting statistical error could be kept below 1% at all beam energies. The main 185 source of beam-induced background was due to the $^{19}\text{F}(p,\alpha\gamma)^{16}\text{O}$ reaction from the interaction 186 of protons with fluorine contaminant usually present on collimators along the gas target and on 187 the calorimeter 10 (beam dump). This beam-induced background ($E_{\gamma} < 7 \ {\rm MeV})$ was found to 188 be negligible at beam energies $E_{
m p}~<~250$ keV. At higher energies, approaching the well-known 189 $^{19}{\rm F(p,}\alpha\gamma)^{16}{\rm O}$ resonance at $E_{\rm p}=340$ keV, the beam-induced background was carefully accounted 190 for in dedicated control runs in which (inert) ⁴He gas was used instead of deuterium. A sample 191 spectrum taken at the highest beam energy studied ($E_{\rm p}=395~{\rm keV}$) is shown in Extended Data 192 Figure 2.

The cross-section results obtained at LUNA for the $D(p,\gamma)^3$ He reaction are shown in Figure 1 (and summarised in Extended Data Table 1) in the form of the astrophysical S factor. This is

defined as³⁰ $S(E) = E\sigma(E) \exp{(2\pi\eta)}$, where E is the energy of interaction, $\sigma(E)$ is the energy dependent cross section, and η is the Sommerfeld parameter $\eta(E) = Z_1 Z_2 \alpha (\mu c^2/2E)^{1/2}$ (where Z_1 and Z_2 are the atomic numbers of the interacting nuclei, α is the fine structure constant, μ is the reduced mass, and c is the speed of light). We achieved an overall systematic uncertainty lower than 3%, with main contributions arising from uncertainties in beam current (1%), target density profile (1.1%), and efficiency (2%), as described in Mossa $et\ al.^{10}$. We note that our new experimental data are close to a previous fit²¹ (not shown in Fig. 1) based on a Bayesian analysis of previous selected experimental data sets.

Our new S factor was used together with other data sets $^{13-16,31-33}$ to arrive at the best fit:

204

213

$$S(E) = 0.2121 + 5.973 \times 10^{-3} E + 5.449 \times 10^{-6} E^2 - 1.656 \times 10^{-9} E^3$$
 [eV b] (2)

(with E in keV) shown in Fig. 1 (red solid line). The fit was performed over a broad energy range $E_{\rm cm}=2-2000$ keV, following the approach of Serpico $et~al.^{34}$. At BBN energies, the fit is entirely dominated by the new LUNA data reported here, thanks to their increased precision compared to previous works. We obtain a reduced χ^2 of 1.049. The uncertainties on the fit (red band in Fig. 2) are given by:

$$(\Delta S(E))^2 = 1.4 \times 10^{-5} + 2.97 \times 10^{-8} E^2 + 4.80 \times 10^{-13} E^4 + 1.12 \times 10^{-19} E^6 \quad [(\text{eV b})^2] \quad (3)$$

(with E in keV). The correlation among data points of the same data set was properly taken into account³⁴ by introducing a single normalization factor for each data set, constrained by the socalled penalty factor in the χ^2 .

As the universe expands, BBN takes place over a temperature range of the nucleon-photon

plasma $k_{\rm B}T \sim 100-20$ keV, with $k_{\rm B}$ being the Boltzmann constant. To better assess the energy range where precise measurements of the D(p, γ)³He cross section have the largest impact in improving the accuracy of theoretical predictions of primordial deuterium abundance relative to hydrogen, (D/H)_{BBN}, we used a *sensitivity function* (see for example Nollett *et al.*³⁵), defined as the ratio of the logarithmic derivatives of the D/H abundance and the corresponding S factor:

$$\zeta(E) = \frac{\delta \log(\text{D/H})_{\text{BBN}}}{\delta \log S(E)}$$
 (4)

Specifically, we varied the S factor in 10 keV energy bins, over a broad energy region of 219 10-500 keV, and calculated the corresponding thermal rate (obtained by convolution with the 220 Maxwell-Boltzmann distribution) bin by bin as a function of energy. The corresponding yield of 221 deuterium was obtained using the PArthENoPE code²² (see also Methods "Bayesian Likelihood 222 Analysis"). The results are shown in Extended Data Figure 3. We note that the sensitivity curve remains above 25% of the maximum variation in a range E = 20 - 240 keV, with the deuterium abundance being most sensitive to the $D(p,\gamma)^3$ He cross section at $E \simeq 80$ keV, i.e. in a region 225 where our precision underground measurements are essential. Our values of the $D(p,\gamma)^3$ He thermal 226 rate and their uncertainties are provided in Extended Data Table 2. 227

Bayesian Likelihood Analysis. To study the effect of the new LUNA $D(p,\gamma)^3$ He S factor on primordial deuterium produced during Big Bang Nucleosynthesis, we have computed the corresponding thermal rate and updated it (Pisanti *et al.*, in preparation) in the second release of the BBN code PArthENoPE²². The rates of the $D(d,n)^3$ He and $D(d,p)^3$ H have also been updated following the publication of new data sets³⁶, although their inclusion has a negligible effect (Pisanti

et~al., in preparation) on the uncertainty on the (D/H)_{BBN} value presented in this work. Starting from conditions of nuclear statistical equilibrium, PArthENoPE solves a set of coupled ordinary differential equations that follow the departure from chemical equilibrium of nuclear species and determines their asymptotic abundances as a function of several input cosmological parameters such as the baryon density $\Omega_{\rm b}h^2$, the number of effective neutrino species $N_{\rm eff}$, the value of the cosmological constant, and neutrino chemical potentials (see, e.g. Pisanti et~al.³⁷ for details).

The reduced uncertainty of the LUNA results affects the precision of BBN deuterium prediction and can constrain the baryon density. In a first analysis we assume a standard BBN scenario and fix the value of the relativistic degrees of freedom to photons and three active neutrino species ($N_{\nu}=3$) corresponding to a contribution $N_{\rm eff}=3.045$ in the energy density of neutrinos, conventionally given⁶ as $\rho_{\nu}=\frac{7}{8}(\frac{4}{11})^{4/3}\rho_{\gamma}N_{\rm eff}$ (with ρ_{γ} being the photon density). We use (D/H)_{BBN} as a function of $\Omega_{\rm b}h^2$ and the deuterium abundance inferred from astronomical observations (D/H)_{obs}. The likelihood function is:

$$\mathcal{L}_{D+3\nu}(\Omega_{b}h^{2}) = \exp\left[-\frac{[(D/H)_{BBN}(\Omega_{b}h^{2}) - (D/H)_{obs}]^{2}}{2[\sigma_{BBN}^{2}(\Omega_{b}h^{2}) + \sigma_{obs}^{2}]}\right]$$
(5)

where $\sigma_{\rm BBN}$ is the propagated error on the deuterium yield due to the experimental uncertainties on nuclear reactions, and $\sigma_{\rm obs}$ is the uncertainty on the astronomical observations.

We performed two other analyses in which both $\Omega_{\rm b}h^2$ and $N_{\rm eff}$ were free to vary and constrained the likelihood function $\mathcal{L}_{\rm D}(\Omega_{\rm b}h^2,N_{\rm eff})$ with other astrophysical inputs. In one case, (D+CMB), we used the deuterium abundance (both predicted and observed) and assumed a Gaussian distribution on the baryon density, $\mathcal{L}_{\rm CMB}(\Omega_{\rm b}h^2)$, corresponding to the latest PLANCK value⁷

 $\Omega_{\rm b}h^2({\rm CMB})=0.02224\pm0.00022$, obtained without constraining $N_{\rm eff}$. The likelihood function is now expressed as:

$$\mathcal{L}_{\text{D+CMB}}(\Omega_{\text{b}}h^2, N_{\text{eff}}) = \mathcal{L}_{\text{CMB}}(\Omega_{\text{b}}h^2) \exp \left[-\frac{[(\text{D/H})_{\text{BBN}}(\Omega_{\text{b}}h^2, N_{\text{eff}}) - (\text{D/H})_{\text{obs}}]^2}{2[\sigma_{\text{BBN}}^2(\Omega_{\text{b}}h^2, N_{\text{eff}}) + \sigma_{\text{obs}}^2]} \right]$$
(6)

- In the other case, (D+Y_p), we used BBN predictions and observed abundances of both deuterium and 4 He mass fraction ($Y_p = 0.2449 \pm 0.0040$ from astronomical observations²⁵) together with the most recent² neutron lifetime ($\tau_n = 879.4 \pm 0.6$ s), which carries the largest uncertainty on the theoretical prediction of 4 He primordial abundance. No prior distribution was assumed on the baryon density. In this case, the likelihood function is the product of two exponential functions: one for deuterium as that appearing in Eq. (6) and a similar one for 4 He.
- Cyburt, R. H., Fields, B. D., Olive, K. A. & Yeh, T.-H. Big bang nucleosynthesis: Present
 status. Rev. Mod. Phys. 88, 015004 (2016).
- Tanabashi, M. *et al.*. Review of Particle Physics. *Phys. Rev. D* 830, 030001 (2018, and 2019 update).
- 3. Cooke, R., Pettini, M. & Steidel, C. One Percent Determination of the Primordial Deuterium
 Abundance. *Astrophys. J.* **855**, 102 (2018).
- 4. Pitrou, C., Coc, A., Uzan, J. & Vangioni, E. Precision big bang nucleosynthesis with improved Helium-4 predictions. *Phys. Rep.* **754**, 1–66 (2018).
- 5. Coc, A. *et al.* New reaction rates for improved primordial D/H calculation and the cosmic evolution of deuterium. *Phys. Rev. D* **92**, 123526 (2015).

- 6. Di Valentino, E. *et al.* Probing nuclear rates with Planck and BICEP2. *Phys. Rev. D* **90**, 023543 (2014).
- 7. Aghanim, N. *et al.* Planck 2018 results. VI. Cosmological parameters. *arXiv e-prints* arXiv:1807.06209 (2018).
- 8. Broggini, C., Bemmerer, D., Caciolli, A. & Trezzi, D. Luna: Status and prospects.

 Prog. Part. Nucl. Phys. 98, 55–84 (2018).
- 9. Cavanna, F. & Prati, P. Direct measurement of nuclear cross-section of astrophysical interest:

 Results and perspectives. *Int. J. Mod. Phys. A* **33**, 1843010–346 (2018).
- 10. Mossa, V. *et al.*. Setup commissioning for an improved measurement of the $D(p,\gamma)^3$ He cross section at Big Bang Nucleosynthesis energies. *Eur. Phys. J. A* **56**, 144 (2020).
- 11. Formicola, A. et al. The LUNA II 400kV accelerator. Nucl. Inst. Meth. A 507, 609–616
 (2003).
- 12. Fields, B. D., Olive, K. A., Yeh, T.-H. & Young, C. Big-Bang Nucleosynthesis after Planck.
 Journ. Cosm. and Astropart. Phys. 2020, 010–010 (2020).
- 13. Casella, C. *et al.* First measurement of the $d(p,\gamma)^3$ He cross section down to the solar Gamow peak. *Nucl. Phys. A* **706**, 203–216 (2002).
- 287 14. Ma, L. *et al.* Measurements of ${}^{1}\text{H}(d,\gamma){}^{3}\text{He}$ and ${}^{2}\text{H}(p,\gamma){}^{3}\text{He}$ at very low energies. *Phys. Rev. C* 288 **55**, 588–596 (1997).

- 15. Griffiths, G., Larson, E. & Robertson, L. The capture of protons by deuterons. *Can. J. Phys.* 40, 402 (1962).
- 291 16. Schmid, G. *et al.* The 2 H(p, γ) 3 He and 1 H(d, γ) 3 He reactions below 80 keV. *Phys. Rev. C* **56**, 2565–2581 (1997).
- ²⁹³ 17. Tišma, I. *et al.* Experimental cross section and angular distribution of the 2 H(p, γ) 3 He reaction at Big-Bang nucleosynthesis energies. *Eur. Phys. J. A* **55**, 137 (2019).
- ²⁹⁵ 18. Marcucci, L., Mangano, G., Kievsky, A. & Viviani, M. Implication of the Proton-Deuteron Radiative Capture for Big Bang Nucleosynthesis. *Phys. Rev. Lett.* **116**, 102501 (2016).
- 19. Adelberger, E. *et al.* Solar fusion cross sections. II. The pp chain and CNO cycles. *Rev. Mod. Phys.* **83**, 195–246 (2011).
- 299 20. Schmid, G. *et al.*. Effects of Non-nucleonic Degrees of Freedom in the $D(\vec{p}, \gamma)^3$ He and the $p(\vec{d}, \gamma)^3$ He reactions. *Phys. Rev. Lett.* **76**, 3088 (1996).
- 21. Iliadis, C., Anderson, K. S., Coc, A., Timmes, F. X. & Starrfield, S. BAYESIAN ESTIMATION OF THERMONUCLEAR REACTION RATES. *Astrophys. J.* **831**, 107 (2016).
- 22. Consiglio, R. et al. PArthENoPE reloaded. Comp. Phys. Comm. 233, 237 (2018).
- 23. De Salas, P. & Pastor, S. Relic neutrino decoupling with flavour oscillations revisited. *Journ.* Cosm. and Astropart. Phys. **07**, 051 (2016).
- 24. Mangano, G. *et al.* Relic neutrino decoupling including flavour oscillations. *Nucl. Phys. B*729, 221 (2005).

- 25. Aver, E., Olive, K. A., & Skillman, E. D. The effects of He I λ10830 on helium abundance determinations. *Journ. Cosm. and Astropart. Phys.* **07**, 011 (2015).
- 26. Peimbert, A., Peimbert, M. & Luridiana, V. The primordial helium abundance and the number of neutrino families. *Rev. Mex. Astron. Astrofis.* **52**, 419 (2016).
- ³¹² 27. Valerdi, M., Peimbert, A., Peimbert, M. & Sixtos, A. Determination of the primordial helium ³¹³ abundance based on NGC 346, an h ii region of the small magellanic cloud. *Astrophys. J.* **876**, ³¹⁴ 98 (2019).
- 28. Izotov, Y. I., Thuan, T. X. & Guseva, N. G. The primordial deuterium abundance of the most metal-poor damped Ly α system. *M.N.R.A.S.* **445**, 778 (2014).
- 29. Ferraro, F. *et al.* A high-efficiency gas target setup for underground experiments, and redetermination of the branching ratio of the 189.5 keV 22 Ne(p, γ) 23 Na resonance. *Eur. Phys. J. A* **54**, 44 (2018).
- 320 30. Rolfs, C. & Rodney, W. *Cauldrons in the Cosmos* (University of Chicago Press, Chicago, 1988).
- 31. Griffiths, G., Lal, M. & Scarfe, C. The reaction $D(p,\gamma)^3$ He below 50 keV. *Can. J. Phys.* **41**, 724 (1963).
- 32. Warren, J. B., Erdman, K. L., Robertson, L. P., Axen, D. A. & Macdonald, J. R. Photodisinte-325 gration of ³He near the threshold. *Phys. Rev.* **132**, 1691–1692 (1963).

- 33. Geller, K., Muirhead, E. & Cohen, L. The ${}^{2}h(p,\gamma)^{3}he$ reaction at the breakup threshold. *Nuclear Physics A* **96**, 397 400 (1967).
- 328 34. Serpico, P. D. *et al.* Nuclear reaction network for primordial nucleosynthesis: a detailed analysis of rates, uncertainties and light nuclei yields. *Journ. Cosm. and Astropart. Phys.*329 **2004**, 010–010 (2004).
- 35. Nollett, K. M. & Burles, S. Estimating reaction rates and uncertainties for primordial nucleosynthesis. *Phys. Rev. D* **61**, 123505 (2000).
- 333 36. Tumino, A. *et al.* New determination of the ²H(d,p)³H and ²H(d,n)³He reaction rates at astrophysical energies. *Astrophys. J.* **785**, 96 (2014).
- 37. Pisanti, O. *et al.* PArthENoPE: Public algorithm evaluating the nucleosynthesis of primordial elements. *Comp. Phys. Comm.* **178**, 956–971 (2008).
- **Acknowledgements** We thank Donatello Cicotti for accelerator operation and maintance, for mechani-337 cal setups and servicing of the vacuum systems during the course of the experiment, Marco D'Incecco for 338 work on custom electronics, Massimiliano De Deo for the data acquisition system, and Giuliano Sobrero 339 for a new gas target control panel. We also thank the mechanical workshop at LNGS, INFN Bari and Dipartimento Interateneo di Fisica Bari. This work was supported by INFN, with contributions from DFG 341 (BE4100/4-1), Helmholtz Association (ERC-RA-0016), NKFIH (K120666), COST Association (ChETEC 342 CA16117), STFC-UK, University of Naples Compagnia di San Paolo grant STAR, the research grant num-343 ber 2017W4HA7S NAT-NET: "Neutrino and Astroparticle Theory Network" under the program PRIN 2017 funded by the Italian Ministero dell'Istruzione, dell'Università della Ricerca (MIUR), and INFN Iniziativa 345

- Specifica TAsP. R.D. acknowledges funding from Italian Ministry of Education, University and Research

 (MIUR) through the "Dipartimenti di eccellenza" project Science of the Universe.
- Author Contributions The experiment at LUNA was proposed by CG and coordinated by FC and DT.

 PC, CG, SZ and VM planned the setup; SZ and PC developed the Monte Carlo simulations; SZ, FC, PC,

 CG, VM, KS and FF led the data analysis. Other authors contributed to the data taking over a period of 2

 years and to discussion and interpretation of the results obtained. MJ also has overall responsibility for the

 accelerator operations and the underground site. GM and OP performed all BBN calculations and Bayesian

 analyses. LEM, AK, MV performed *ab-initio* calculations. MA, FC, CG, GM and OP also wrote the paper.
- Competing interests The authors declare no competing financial interests.
- Data availability Experimental data taken at LUNA are proprietary to the Collaboration but can be made available from the corresponding authors upon reasonable request. Values of the thermonuclear reaction rate for smaller temperature steps can be obtained upon request to O.P.
- Code availability The PArthENoPE code used for BBN calculations can be made available upon request to O.P.
- Correspondence Correspondence and requests for materials should be addressed to C.G. and S.Z. (email: carlo.gustavino@roma1.infn.it and sandra.zavatarelli@ge.infn.it).

Table 1: Mean values and 68% confidence-level ranges for the baryon density $\Omega_{\rm b}h^2$ (with relative uncertainties δ) and the effective number of neutrino species $N_{\rm eff}$. The first two lines show the results obtained from the likelihood analyses performed in this study, without and with the new D(p, γ)³He S factor obtained at LUNA and with $N_{\rm eff}$ fixed to its standard value^{23,24} of 3.045. The third and fourth lines show results obtained, respectively, using CMB data alone¹² (CMB+3 ν) and CMB data combined with the theoretical dependence of primordial ⁴He on baryon density⁷ (PLANCK+3 ν). The last two lines correspond to cases in which both $\Omega_{\rm b}h^2$ and $N_{\rm eff}$ are left as free parameters and the likelihood functions are constrained by either the deuterium abundance and a prior distribution on $\Omega_{\rm b}h^2$, (D+CMB) case, or the observed and predicted abundances of both deuterium and helium, (D+Y_p) case (in both cases the predicted deuterium abundance takes into account our new LUNA results; see Methods for details).

	$\Omega_{ m b}h^2$	δ [%]	$N_{ m eff}$
D+3 ν (without LUNA data)	0.02271 ± 0.00062	2.73	3.045
D+3 ν (with new LUNA data)	0.02233 ± 0.00036	1.61	3.045
CMB+3 $ u$	$0.02230 \pm 0.00021^{a)}$	0.94	3.045
PLANCK+ $3 u$	0.02236 ± 0.00015	0.67	3.045
D+CMB	0.02224 ± 0.00022	0.99	2.95 ± 0.22
$D+Y_{\mathrm{p}}$	0.0221 ± 0.0006	2.71	$2.86^{+0.28}_{-0.27}$

a) Quoted in Fields *et al.* 12 as 0.022298 ± 0.000214 .

Extended Data Table 1: Astrophysical S factors for the $D(p,\gamma)^3$ He reaction at the measured centre-of-mass energies. Values of the astrophysical S factor as measured at LUNA over the full energy range explored. Statistical ($\sigma_{\rm stat}$) and systematic ($\sigma_{\rm sys}$) uncertainties at 68% confidence level are also reported. The statistical uncertainty is typically negligible except at the lowest energy point (3.6%), where it dominates over the systematic uncertainty (2.7%). Systematic uncertainties remain below 3% at all energies.

E [keV]	S(E) [eV b]	$\sigma_{ m stat}$ [eV b]	$\sigma_{ m sys}$ [eV b]
32.4	0.386	0.014	0.010
66.7	0.627	0.009	0.016
99.5	0.850	0.008	0.021
115.9	0.966	0.009	0.024
132.9	1.133	0.004	0.031
149.3	1.223	0.006	0.031
166.1	1.375	0.004	0.036
182.7	1.475	0.006	0.037
199.5	1.648	0.003	0.043
222.8	1.791	0.006	0.045
232.9	1.866	0.012	0.051
252.9	2.073	0.012	0.052
262.9	2.156	0.020	0.054

Extended Data Table 2: Thermonuclear reaction rate for the $D(p,\gamma)^3He$ reaction. Values of the thermonuclear reaction rate R obtained from our best fit S factor of the $D(p,\gamma)^3He$ reaction as a function of temperature in GK. Low- and high-rates are quoted at the 1σ level.

T [GK]	$R \left[\text{cm}^3 \text{mol}^{-1} \text{s}^{-1} \right]$	$R_{\rm low}$ [cm ³ mol ⁻¹ s ⁻¹]	$R_{\rm high}$ [cm ³ mol ⁻¹ s ⁻¹]
0.001	1.37×10^{-11}	1.35×10^{-11}	1.39×10^{-11}
0.005	2.57×10^{-5}	2.53×10^{-5}	2.62×10^{-5}
0.01	1.53×10^{-3}	1.51×10^{-3}	1.56×10^{-3}
0.05	9.08×10^{-1}	8.94×10^{-1}	9.22×10^{-1}
0.10	5.74×10^{0}	5.65×10^{0}	5.84×10^{0}
0.50	1.29×10^2	1.26×10^2	1.32×10^2
1.0	3.63×10^2	3.52×10^2	3.74×10^2
1.5	6.32×10^2	6.09×10^2	6.56×10^2
2.0	9.20×10^2	8.79×10^2	9.62×10^2
3.0	1.52×10^3	1.43×10^3	1.61×10^3
4.0	2.11×10^3	1.95×10^3	2.28×10^3
5.0	2.67×10^3	2.40×10^3	2.93×10^3
6.0	3.16×10^3	2.76×10^3	3.55×10^3
7.0	3.56×10^3	3.00×10^3	4.12×10^3
8.0	3.85×10^3	3.09×10^3	4.61×10^3
9.0	4.01×10^3	3.02×10^3	5.01×10^3
10.0	4.02×10^3	2.75×10^3	5.30×10^3

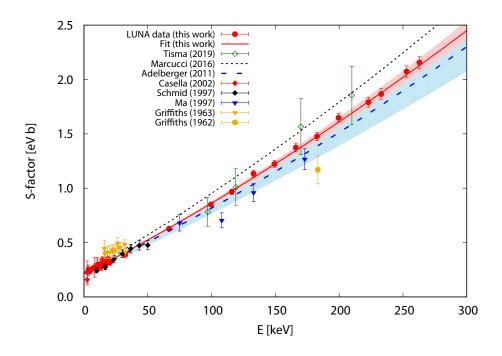


Figure 1: S factor of the $D(p,\gamma)^3$ He reaction. At BBN energies ($E_{\rm cm} \simeq 30-300$ keV), the new LUNA results (filled red circles) indicate a faster deuterium destruction compared to a best fit (blue dashed line) of previous experimental data, but a slower destruction compared to theoretical calculations (black dotted line). At BBN energies, the best fit (red solid line, Eq. 2) obtained in this work is entirely dominated by the LUNA data. The fit includes all experimental data $^{13-16,31-33}$ (note that those by Warren $et\ al.^{32}$ and Geller $et\ al.^{33}$ lie outside the energy range shown here). Bands represent the 68% confidence level.

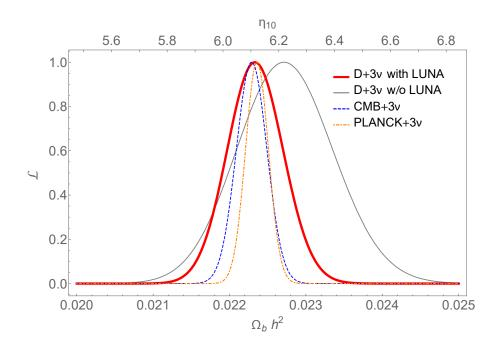


Figure 2: Likelihood distribution of the baryon density (lower x-axis) and baryon-to-photon ratio (η_{10} , upper x-axis). The red curve (D+3 ν with LUNA) shows the distribution of the baryon density obtained using the new LUNA S factor for the predicted deuterium abundance (D/H)_{BBN}. Note the factor of 2 reduction in the uncertainty, as compared to the distribution based on previous S factor¹⁹ (grey curve, D+3 ν w/o LUNA). Our new determination of $\Omega_b h^2$ is now in much better agreement with the value obtained from CMB data alone¹² (blue dashed curve, CMB+3 ν) and with the best determination of baryon density obtained by PLANCK⁷ from CMB data combined with additional observational inputs and with the theoretical dependence of primordial ⁴He on baryon density (orange dot-dashed curve, PLANCK+3 ν).

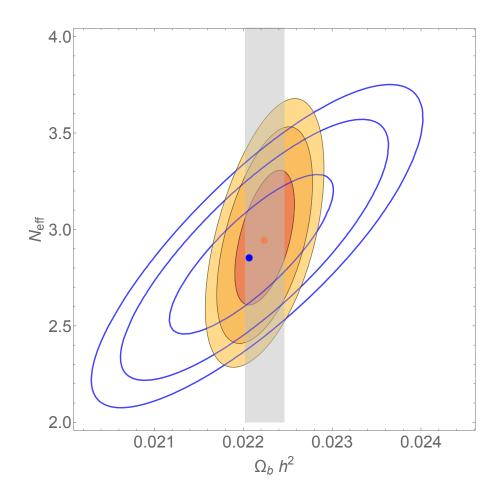
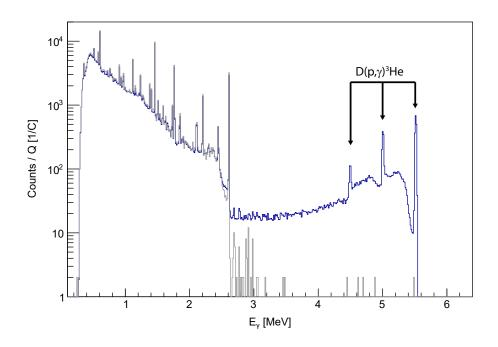
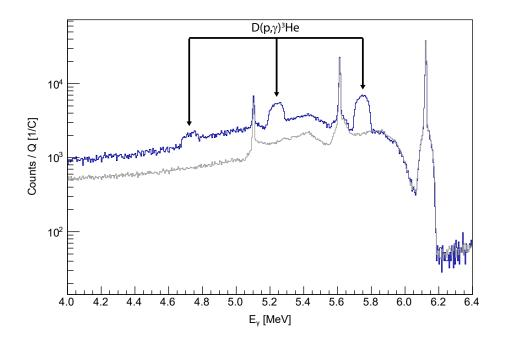


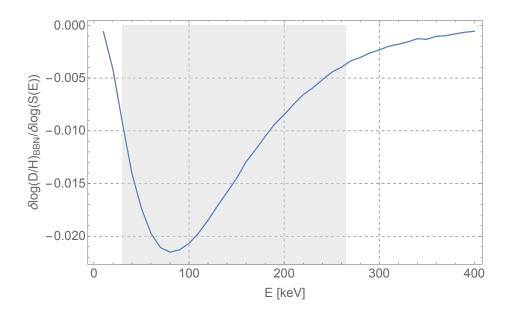
Figure 3: Likelihood contours (at 68%, 95% and 99% confidence level) on the $N_{\rm eff}$ vs. $\Omega_{\rm b}h^2$ plane. Orange filled contours are obtained for the D+CMB case using the observed deuterium abundance³ (D/H)_{obs} and the adopted PLANCK distribution on baryon density⁷ (grey vertical band at the 68% confidence level). Blue contours correspond to the D+Y_p case, as obtained from a likelihood analysis with observed abundances of deuterium³ and ⁴He mass fraction²⁵, $Y_{\rm p}$, and the corresponding BBN theoretical predictions (see Methods for details). Central values for each case are indicated by dots.



Extended Data Figure 1: Typical γ -ray spectrum obtained underground with the HPGe detector at proton beam energy $E_{\rm p}=50$ keV. Typical γ -ray spectrum (blue) obtained with the deuterium gas target at P=0.3 mbar, clearly showing the full-energy, single- and double-escape peaks from the D(p, γ)³He reaction. The continuum is mainly due to Compton scattering events in which photons deposit only part of their energy in the detector. In grey is the beam-induced background spectrum acquired in the control run under the same experimental conditions but with an inert ⁴He gas target. Both spectra are normalised to the integrated beam current. The region of interest ($E_{\gamma} \sim 4.5-5.8$ MeV) is essentially background free thanks to the million-fold shielding from cosmic-ray muons obtained at the LUNA underground laboratory.



Extended Data Figure 2: **Typical** γ -ray spectrum taken at proton beam energy $E_{\rm p}=395$ keV. In blue, γ -ray spectrum obtained with the deuterium gas target at P=0.3 mbar (the peaks from the D(p, γ)³He reaction are broadened by the Doppler effect at this higher beam energy). In grey, beaminduced background spectrum (acquired with an inert ⁴He gas target) due to the ¹⁹F contaminant (see text). Its contribution was subtracted leading to net counts on the full energy peak with a statistical uncertainty of 0.9%. Both spectra are normalised to the integrated beam current.



Extended Data Figure 3: Sensitivity of the primordial deuterium abundance to the $D(\mathbf{p},\gamma)^3$ He reaction cross section as a function of centre-of-mass energy. The greatest sensitivity is obtained around E=80 keV, where underground measurements are especially effective. The grey area represents the energy region explored at LUNA (see Methods for details).