



Psychological Impact During the First Outbreak of COVID-19 in Italy

Roberta Ferrucci^{1,2*}, Alberto Averna¹, Daniela Marino², Maria Rita Reitano², Fabiana Ruggiero³, Francesca Mameli³, Michelangelo Dini², Barbara Poletti⁴, Sergio Barbieri³, Alberto Priori^{1,2} and Gabriella Pravettoni^{5,6}

¹ CRC Aldo Ravelli, Dipartimento di Scienze della Salute, Università degli Studi di Milano, Milano, Italy, ² III Clinica Neurologica, ASST-Santi Paolo e Carlo, Presidio San Paolo, Milano, Italy, ³ U.O. di Neurofisiopatologia, Fondazione IRCCS Ca' Granda Ospedale Maggiore Policlinico, Milano, Italy, ⁴ Servizio di Neuropsicologia e Psicologia Clinica, IRCCS Istituto Auxologico Italiano, Milano, Italy, ⁵ Dipartimento di Oncologia ed Emato-Oncologia, Università degli Studi di Milano, Milano, Italy, ⁶ Divisione di Psicooncologia, Istituto Europeo di Oncologia, Milano, Italy

The first outbreak of COVID-19 in Italy was confirmed on February 21, 2020. Subsequently, COVID-19 turned into a global pandemic, causing a global health emergency, triggering an unprecedented event in the modern era. This study assessed the immediate psychological impact of the COVID-19 epidemic on emotional health and well-being.

OPEN ACCESS

Edited by:

Andrea De Giorgio, eCampus University, Italy

Reviewed by:

Georgios D. Floros, Aristotle University of Thessaloniki, Greece Julie Byles, The University of Newcastle, Australia

> *Correspondence: Roberta Ferrucci

roberta.ferrucci@unimi.it

Specialty section:

This article was submitted to Public Mental Health, a section of the journal Frontiers in Psychiatry

Received: 05 May 2020 Accepted: 25 September 2020 Published: 02 November 2020

Citation:

Ferrucci R, Averna A, Marino D, Reitano MR, Ruggiero F, Mameli F, Dini M, Poletti B, Barbieri S, Priori A and Pravettoni G (2020) Psychological Impact During the First Outbreak of COVID-19 in Italy. Front. Psychiatry 11:559266. doi: 10.3389/fpsyt.2020.559266 An *ad hoc* questionnaire was designed for online completion to expedite data collection during the COVID-19 outbreak. People were invited to participate in the study via social media and email from 4 to 18 March 2020. The entire survey comprised of 21 questions, covering a wide range of factors, such as demographics, disease knowledge, psychological impact, daily life activities, and psychological precautionary measures. The main outcome measure was psychological impact. This was measured based on intensity and prevalence of self-reported feelings of anxiety, fear, sadness, anger, and concern during the epidemic.

In total, 10,025 respondents completed the online survey. Of these, about 73% were females, and 100% of the sample possessed good knowledge of the disease. The greatest prevalence of high psychological impact was reported in the <34 years' age group and in north Italy. Additionally, the psychological impact influenced important daily life activities, such as sexuality and nutrition.

Our study provides information about the immediate psychological (emotional feelings) responses of Italy's general population to the COVID-19 epidemic. The survey covers several factors that can influence mental health; our results help gauge the psychological burden on the community and offer ways to minimize the impact.

Keywords: anxiety, fear, sexuality, psychological distress, COVID-19

INTRODUCTION

COVID-19 (coronavirus disease 2019; the pathogen called SARS-CoV-2; previously 2019-nCoV) is an acute and highly contagious viral disease which can cause rapidly spreading outbreaks of respiratory diseases (1). It was first diagnosed in Wuhan, China. Following this, it first spread to Italy, then to other European countries, and eventually, throughout the globe, affecting 184

1

countries from December 2019 to April 8, 2020. (2). Governments worldwide are under increased pressure to stop the outbreak from spiraling into a global health emergency.

Italy's first outbreak of COVID-19 was confirmed on February 21, 2020. In the beginning, it rapidly spread to north Italy and then affected all other regions. This soon became a global pandemic (WHO) (2), causing a global health emergency, triggering an unprecedented event in the modern era.

Disease control procedures focusing on restraining the virus were put in place across all regions, including quarantine, movement restrictions, military control, and bio-security measures.

Color-coded COVID-19 control zones were established within the first 2 weeks of the outbreak based on the level of risk of the virus spreading. These zones were re-assigned with the spread of the disease in the area, and each zone was subject to specific controls and restrictions. Currently, more than 139.422 people are infected, ~80% in the north and at least 20% in south-central. Current data from disease surveillance and monitoring indicate the presence of active infection in Italy. When Italy will be declared COVID-19-free remains uncertain.

The impact on people was both economic, through financial and business losses and psychological, through the loss of freedom during quarantine and exposure to media images on television and in newspapers (3–5). Repeated media exposure can increase anxiety and heighten stress responses, this negatively affects health. Further, misplaced healthprotective and help-seeking behavior can overburden health care facilities and available resources (4, 6). During Ebola and H1N1 outbreaks, media coverage of events had unintended consequences for those at a relatively lower risk of direct exposure, leading to severe public health repercussions. The need to combat false information and rumors is extremely crucial in the age of social media and information that can go viral (7).

Although several COVID-19-related research is emerging, few so far focused on the psychological impact on people directly exposed to such outbreaks (8–11).

The existing studies analyzed factors related to symptoms of anxiety and anger after quarantine. Brooks et al. reported that individuals with a greater knowledge about the disease during the initial stages of the MERS outbreak experienced increased anxiety and had greater trust in unofficial information (3). Wang et al. reported that during the initial phase of the COVID-19 outbreak in China, more than half the respondents rated the psychological impact as moderate-to-severe and about one-third reported to have experienced moderate-to-severe anxiety (10).

This study assessed the immediate psychological impact of the COVID-19 epidemic on emotional health and well-being.

METHODS

Survey Design and Sampling

An *ad hoc* questionnaire was designed for online completion to expedite data collection during the COVID-19 outbreak. People

were invited to participate in the study via social media and email. The procedure involved filling an online consent form. All data were collected anonymously and stored in a password-protected electronic format.

More than 10,000 emails were sent to individuals as well as associations, clubs, and Facebook groups, with the assumption that the information would be forwarded within their own social circles, nationally. The initial invitation to participate was sent on March 4, 2020 (Week 2 of the outbreak). The survey remained open until March 18, 2020 (Week 4 of the outbreak), and date of completion was recorded with each respondent's data.

Survey Content and Outcome Measures

The questionnaire assessed the self-reported psychological impact. The content was reviewed by a small group of public mental health professionals (clinical psychologists). The entire survey comprised of 21 closed questions, covering a wide range of factors, such as demographics, disease knowledge, psychological impact, daily life activities, psychological precautionary measures, and frightening events (Refer to **Table 1**). The demographic information included: gender, age, highest level of educational qualification, and region of residence.

The main outcome measure reported in this study was psychological impact. This was measured based on intensity and prevalence of self-reported feelings of anxiety, fear, sadness, anger, and concern during the pandemic. This measure was assessed using questions that inquired about the intensity with which the respondents experienced certain feelings/emotions during the epidemic period. The responses were scored on a four-point scale, depending on the intensity of each emotion experienced (0 = "none" and 4 = "very high" intensity).

Psychological impact category included: self-reported feelings of anxiety, fear, sadness, anger, and concern for well-being (*What emotions do you experience after receiving information about COVID-19?*).

Daily life activities included: nutrition, sleep, sexuality, relationship with others, and sense of freedom (*How much does the current situation negatively affect the following?...*).

Psychological precautionary measures included: listening to less drastic media information, psychotherapy, use of disinfectants, use of medical device, and avoiding crowded places (*What would make you feel safer in this period?*).

Frightening events included: falling sick, economic crises, job loss, death, psychosis, and quarantine (*What scares you about COVID-19?*).

Statistical Methods

Descriptive statistics were used to calculate categorical variables. Percentage of responses was calculated according to the number of respondents per response with respect to the total number of responses to a question.

We performed logistic regression using the MATLAB command "mnrfit" to consider the relationship between factors of age, sex, and region and the four-point scale used to rate the endpoints (i.e., none, low, moderate, and high).

The association between ranked scores for questions were assessed using Kendall's Tau, a non-parametric correlation for

		Ν	%
Gender	Male	2,741	27.34
	Female	7,284	72.65
Age category	≤34	3,765	37.55
	35–64	5,816	58
	≥65	444	4.42
Fema ge category ≤34 35–6 ≥65 ducation level 5–8 a 8–13 13–1 >17 egions of Italy Abru Aost Apuli Basil Calal Cam Emili Friuli Lazic Ligur Lom Marc Sard Sicily Trent Tusc	5–8 anni	163	1.62
	8–13 anni	735	7.33
	13–17	2,110	21.04
	>17	7,017	70
Regions of Italy	Abruzzo	58	0.58
	Aosta valley	6	0.06
	Apulia	295	2.94
	Basilicata	35	0.35
	Calabria	75	0.75
	Campania	148	1.48
	Emilia Romagna	476	4.75
	Friuli Venezia Giulia	88	0.88
	Lazio	1,046	10.43
Education level	Liguria	248	2.47
	Lombardy	5,237	52.23
	Marche	93	0.93
	Molise	65	0.65
	Piedmont	694	6.92
	Sardinia	138	1.37
	Sicily	140	1.39
	Trentino South Tyrol	42	0.42
	Tuscany	552	5.50
	Umbria	57	0.57
	Veneto	430	4.29
	Not reported	29	0.29
	Nationals living abroad	73	0.73

TABLE 1 | Demographic characteristics of the sample.

discrete scores. Tau-b corrects for the presence of ties and also has a range between -1 and 1. Kendall's tau b of at least 0.7 represents a very strong relationship; 0.4–0.699, a strong relationship; 0.3– 0.399, a moderate relationship, 0.2–0.299, a weak relationship; and 0–0.199 implies that the variables are likely to be unrelated, even if significant *p*-values are encountered. In contrast, a low negative Kendall's tau b value approaching its minimum of -1.0indicates that high rating of one endpoint is associated with low rating on another.

Statistical significance was set at p < 0.001 to highlight the most important results.

RESULTS

Sample Details

Table 1 shows the details of the study sample. In total, 10,025 respondents completed the online survey. Of these, about 73% were females. A total of 70% of the respondents had completed tertiary level in terms of educational qualification. About 70%

of the sample was from north Italy, 17% from central regions, 10% from the south, and only 72% were nationals living abroad. Further, 100% of the sample had good knowledge of the disease.

Psychological Impact

Multinomial logistic regression determined the relationship between demographic factors of region, age, and gender and scores (none, low, moderate, high) obtained from the psychological impact category (anxiety, fear, anger, sadness, concern) (**Figure 1** and **Table 2**).

A significant relationship (p < 0.0001) was found between *Region* and anxiety, fear, sadness, and concern, but not with anger, and between *Region* and all *Daily Life* aspects that were evaluated. Data from north Italy exhibited higher prevalence of high psychological impact (anxiety 28%, fear 18%, anger 21%, sadness 27%, concern 42%) than the center-south zones (anxiety 21%, fear 14%, anger 22%, sadness 23%, concern 34%).

A significant relationship was found between *Age* and anxiety, fear, and anger, but not with sadness and concern (**Figure 1**). The highest prevalence of high psychological impact was in the <34 years' age group (anxiety 29%, fear 18%, anger 24%, sadness 27%, concern 40%), and 35–64 years' age group. The lowest prevalence was in the >65 years' age group (anxiety 14%, fear 9%, anger 14%, sadness 21%, concern 32%).

Regarding *Gender*, we found a significant relationship with all the emotions. The highest prevalence of high psychological distress was among females (anxiety 30%, fear 19%, anger 22%, sadness 29%, concern 42%).

Logistic regression determined the relationship between demographic factors (*Region, Age, Gender*) and *Daily Life* aspects and *Frightening Events*, which showed that the epidemic negatively influenced all daily life activities (**Table 3**). People, especially females, were afraid of economic crises, falling sick, and dying (**Table 4**).

We investigated the correlation between perceived psychological impact and increase in the number of COVID-19 cases. We found that "concern" and "sadness" had the strongest correlation values (tau = 0.23 and 0.22, respectively) (**Figure 2**). For *Daily Life*, all correlations were positive. "Sexuality and nutrition" showed the highest values (tau = 0.30 and 0.29, respectively). Regarding *Frightening Events*, the highest correlation value was found for "*Falling Sick* (tau = 0.15)," indicating a general uncorrelated trend in this category.

We finally investigated how different levels of psychological impact were correlated using pairwise comparison (**Table 5**).

Most correlations relating to the endpoints' relevance to *Psychological impact*, *Daily Life*, and *Frightening Events* were statistically significant. **Tables 6** and 7 show low-to-moderate correlations (Kendall's tau statistic) except for *Falling Sick and Death*. These were issues most strongly associated with fear, anxiety, concerns, but not with anger or sadness.

For *Psychological precautionary measures*, the highest correlation value was found only for *Use of Medical Device* (Fear tau = 0.24; Anxiety tau = 0.21; Concern tau = 0.2), indicating a general uncorrelated trend in this category (**Table 8**).

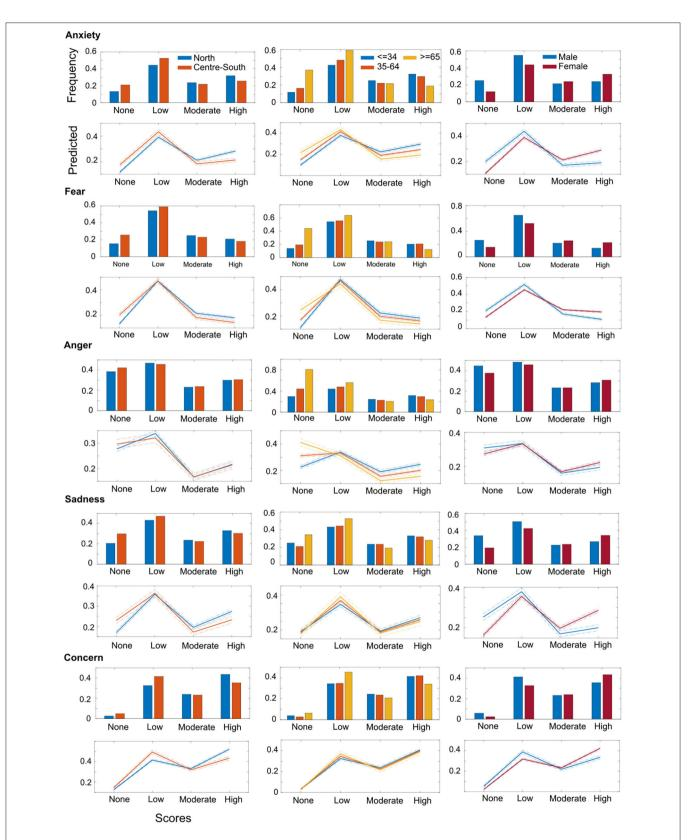


FIGURE 1 | Multinomial logistic regression data for psychological impact (anxiety, fear, anger, sadness, concern) score (none, low, moderate, high) and demographic factors (Region, Age, and Gender). Top Panel: bars represent the frequency count of scores normalized over the total number of each demographic factor. Bottom panel: predicted category counts (marked line) for the multinomial logistic regression model and 95% confidence bounds.

TABLE 2 Multinomial logistic regression data for psychological impact category
and demographic factors (region, age, and gender).

	Beta		t-Stat	P-value
REGION				
Anxiety	0.32	0.03	9.42	<0.0001
Fear	0.27	0.03	7.84	<0.0001
Anger	0.02	0.03	0.73	0.4619
Sadness	0.21	0.03	6.19	<0.0001
Concern	0.33	0.03	9.36	<0.0001
AGE				
Anxiety	0.26	0.028	9.43	<0.0001
Fear	0.19	0.028	6.89	<0.0001
Anger	0.26	0.027	9.83	<0.0001
Sadness	0.03	0.027	1.26	0.2081
Concern	0.04	0.029	1.29	0.1979
GENDER				
Anxiety	-0.48	0.03	-13.96	<0.0001
Fear	-0.50	0.03	-14.22	<0.0001
Anger	-0.13	0.03	-3.97	0.0001
Sadness	-0.39	0.03	-11.61	<0.0001
Concern	-0.34	0.03	-9.68	<0.0001

Significant P values are highlighted in bold.

TABLE 3 | Multinomial logistic regression data for daily life activity category and demographic factors (region, age, and gender).

	Beta	StdErr	t-Stat	P-value
REGION				
Nutrition	0.42	0.04	10.32	<0.0001
Sense of freedom	0.48	0.04	13.19	<0.0001
Relationship with others	0.48	0.03	13.54	<0.0001
Sexuality	0.42	0.04	10.88	<0.0001
Sleep	0.37	0.04	9.38	<0.0001
AGE				
Nutrition	0.12	0.03	4.03	0.0001
Sense of freedom	0.23	0.03	7.92	<0.0001
Relationship with others	0.09	0.03	3.39	0.0007
Sexuality	0.24	0.03	8.04	<0.0001
Sleep	-0.03	0.03	-0.89	0.3722
GENDER				
Nutrition	-0.37	0.04	-9.39	<0.0001
Sense of freedom	-0.23	0.04	-6.27	<0.0001
Relationship with others	-0.16	0.03	-4.60	<0.0001
Sexuality	-0.01	0.04	-0.19	0.8469
Sleep	-0.41	0.04	-10.55	<0.0001

Significant P values are highlighted in bold.

DISCUSSION

The emergency caused by the COVID-19 pandemic puts a strain on psychological health. This is the first study conducted in Italy that collected psychological data before government restrictions were imposed and during the quarantine period. **TABLE 4** | Multinomial logistic regression data for frightening events category and demographic factors (region, age, and gender).

	Beta	StdErr	t-Stat	P-value
REGION				
Falling sick	0.13	0.04	3.23	0.0012
Economic crises	0.14	0.04	3.17	0.0015
Job loss	0.1	0.03	3.67	0.0002
Death	0.11	0.03	2.92	0.0034
Psychosis	0.31	0.03	10.25	<0.0001
Quarantine	0.19	0.03	4.99	<0.0001
None	0.01	0.05	0.16	0.8707
AGE				
Falling sick	-0.11	0.03	-3.70	0.0002
Economic crises	0.09	0.03	2.95	0.0031
Job loss	0.26	0.03	8.59	<0.0001
Death	-0.07	0.02	-2.51	0.0119
Psychosis	0.09	0.03	2.35	0.0186
Quarantine	0.22	0.02	7.59	<0.0001
None	-0.14	0.04	-3.08	0.0020
GENDER				
Falling sick	-0.34	0.03	-8.90	<0.0001
Economic crises	-0.13	0.04	-3.15	0.0016
Job loss	-0.16	0.03	-4.36	<0.0001
Death	-0.38	0.03	-10.30	<0.0001
Psychosis	-0.04	0.03	-1.07	0.2839
Quarantine	-0.19	0.03	-5.19	<0.0001

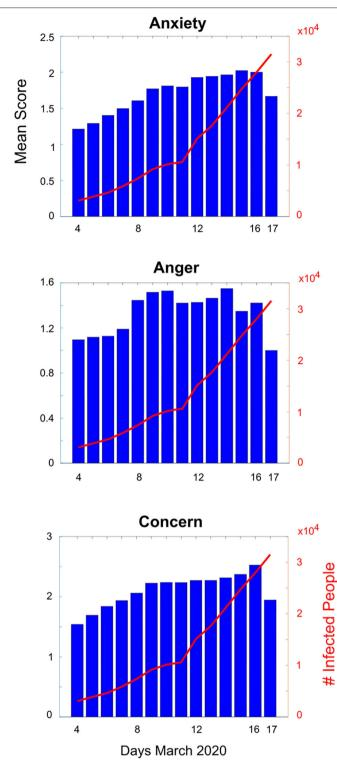
Significant P values are highlighted in bold.

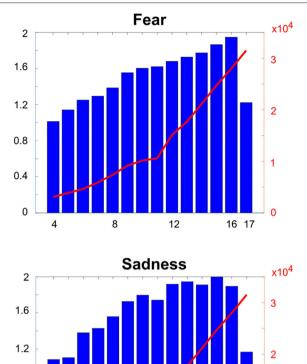
This study shows that people feel psychologically vulnerable and are afraid of economic crises, falling sick, and dying. Additionally, the psychological impact of the disease influences important daily life activities, such as sexuality, nutrition, sleep, and sense of freedom.

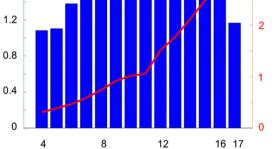
Factors associated with high psychological impact included female gender and young age. Scientific evidence suggests that psychological distress is less during mid-life and greater among younger people (12). This may be because young adults frequently engage with social media and may be more exposed to misinformation online, which can trigger psychological distress (13, 14). These results confirmed that younger people and woman are particularly vulnerable and have lower coping ability to deal with the consequences of this pandemic (15).

During the epidemic period, both before and after the lockdown, negative feelings experienced by people contributed to decreased psychological well-being (e.g., decreased sexuality, sleep disturbances, and nutrition-related issues).

There is a longstanding acceptance that psychological distress in the form of anxiety, sadness, irritability, self-consciousness, and emotional vulnerability is strongly correlated to physical morbidity (16). However, few studies investigated whether these negative feelings affect sexuality during a pandemic. In line with our results, Panzeri et al. (17) showed that the negative aspects of lockdown can affect the quality of sexual life, while Luetke et al. (18)







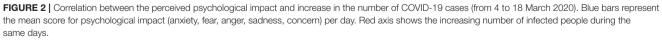


TABLE 5 | Correlation between increase in the number of COVID-19 cases and psychological impact, Daily Life Activity and Frightening Events categories.

					Psyc	hological imp	act							
	Fear		An	Anxiety		Anger		cerns	Sadness					
	Kendall's Tau	P-value	Kendall's Tau	P-value	Kendall's Tau	P-value	Kendall's Tau	P-value	Kendall's Tau		P-value			
Increase in	0.21	<0.0001	0.20	<0.0001	0.11	<0.0001	0.23	<0.0001	0.22		<0.0001			
the number of COVID-19	Daily life activity													
cases	Sle	Sleep Nutritio		rition	tion Sexuality		Relationship with others		Sense of freedom		ı			
	Kendall's Tau	P-value	Kendall's Tau	P-value	Kendall's Tau	P-value	Kendall's Tau	P-value	Kendall's Tau		P-value			
	0.24	<0.0001	0.28	<0.0001	0.30	<0.0001	0.28	<0.0001	0.23		<0.0001			
					Frig	htening even	its							
Psyc	hosis	Econom	nic crises	Fallin	g sick	De	eath	Quara	antine	Job lo	SS			
Kendall's Tau	P-value	Kendall's Tau	P-value	Kendall's Tau	P-value	Kendall's Tau	ı P-value	Kendall's Tau	P-value	Kendall's Tau	P-value			
0.05	<0.0001	0.06	<0.0001	0.15	<0.0001	0.14	<0.0001	-0.003	0.072	0.03	0.00021			

Significant P values are highlighted in bold.

TABLE 6 | Correlations values (Kendall's tau statistics) relating to "psychological impact and daily life activity" categories.

Daily life activity	Psychological impact											
	Fear		Anxiety		Anger		Concerns		Sadness			
	Kendall's Tau	P-value	Kendall's Tau	P-value	Kendall's Tau	P-value	Kendall's Tau	P-value	Kendall's Tau	P-value		
Sleep	0.37	<0.0001	0.39	<0.0001	0.19	<0.0001	0.32	<0.0001	0.29	<0.0001		
Nutrition	0.33	<0.0001	0.35	<0.0001	0.19	<0.0001	0.30	<0.0001	0.28	<0.0001		
Sexuality	0.29	<0.0001	0.30	<0.0001	0.17	<0.0001	0.27	<0.0001	0.25	<0.0001		
Relationship with others	0.37	<0.0001	0.39	<0.0001	0.19	<0.0001	0.38	<0.0001	0.29	<0.0001		
Sense of freedom	0.32	<0.0001	0.36	<0.0001	0.21	<0.0001	0.35	<0.0001	0.30	<0.0001		

Significant P values are highlighted in bold.

TABLE 7 | Correlations values (Kendall's tau statistics) relating to "psychological impact and frightening events" categories.

Frightening events	Psychological impact											
	Fear		Anxiety		Anger		Concerns		Sadness			
	Kendall's Tau	P-value	Kendall's Tau	P-value	Kendall's Tau	P-value	Kendall's Tau	P-value	Kendall's Tau	P-value		
Psychosis	0.14	<0.0001	0.18	<0.0001	0.19	<0.0001	0.16	<0.0001	0.18	<0.0001		
Economic crises	0.18	<0.0001	0.20	<0.0001	0.17	<0.0001	0.23	<0.0001	0.20	<0.0001		
Falling sick	0.49	<0.0001	0.45	<0.0001	0.19	<0.0001	0.46	<0.0001	0.29	<0.0001		
Death	0.49	<0.0001	0.42	<0.0001	0.19	<0.0001	0.39	<0.0001	0.28	<0.0001		
Quarantine	0.24		0.25		0.16		0.20		0.20			
Job loss	0.17	<0.0001	0.18	<0.0001	0.16	<0.0001	0.18	<0.0001	0.17	<0.0001		

Significant P values are highlighted in bold.

showed that Americans experienced more conflict in their romantic partnerships, owing to changes in their intimate and sexual lives.

Sexual health is an important parameter for well-being because it impacts our psychological and emotional state. Sexual activities and orgasms serve as anti-depressants because these release certain hormones like oxytocin (the hormone that controls attachment), endorphin (the hormone related to well-being which helps to manage pain), and serotonin (the happiness hormone that works against anxiety) (19, 20).

Live statistics and COVID-19-related news tracking the number of confirmed cases, recovered patients, and death toll

heighten concerns and uncertainty among populations. Health officials in a growing number of countries are fighting to slow down the spread of the novel virus and are also working toward curbing a secondary issue that the World Health Organization (WHO) calls "infodemic" (4). The WHO defines infodemic as "an overabundance of information—some accurate and some not—that makes it hard for people to find trustworthy sources and reliable guidance when they need it." This problem is intensified by the ease and speed with which information can spread on social media. It generates fear and panic due to unverified rumors and exaggerated claims (6, 7, 15). It also promotes xenophobic and racist forms of digital vigilantism and scapegoating (16).

TABLE 8 | Correlations values (Kendall's tau statistics) relating to "psychological impact and psychological precautionary measure" categories.

Psychological precautionary measure	Psychological impact										
	Fear		Anxie	Anxiety		Anger		ns	Sadness		
	Kendall's Tau	P-value	Kendal Tau	P-value	Kendall's Tau	P-value	Kendall's Tau	P-value	Kendall's Tau	P-value	
Use of medical device	0.24	<0.0001	0.21	<0.0001	0.11	<0.0001	0.21	<0.0001	0.15	<0.0001	
Use of disinfectants	0.17	<0.0001	0.14	<0.0001	0.06	<0.0001	0.16	<0.0001	0.09	<0.0001	
Listening to less drastic media information	-0.14	<0.0001	-0.10	<0.0001	0.01	0.09	-0.15	<0.0001	-0.07	<0.0001	
Avoiding crowded places	0.13	<0.0001	0.13	<0.0001	0.006	0.51	0.16	<0.0001	0.09	<0.0001	
Psychotherapy	0.17	<0.0001	0.19	<0.0001	0.09	<0.0001	0.13	<0.0001	0.15	<0.0001	

Significant P values are highlighted in bold.

Only with responsible information can the concerns and uncertainty experienced by the whole community be addressed, ensuring that people avoid indulging in uncontrolled and risky behavior during an epidemic (e.g., xenophobia) (21).

Since the disease originated in China, Asia-phobic reactions have been reported at the beginning of the epidemic, in various regions of the world (18). Our results revealed that Italian people tend to engage in avoidant behavior toward people with pneumonia-like symptoms rather than toward Asians. This maybe because with the virus' spread throughout Europe, Italians may also be at the risk of being discriminated against.

Given that xenophobia during outbreaks is not uncommon, facing prejudice, including discrimination related to COVID-19, may add to feelings of isolation (18) and adversely affect mental health.

LIMITATIONS

The strengths of this study lie in the large sample size, its extensive geographic coverage across Italy, and the early postoutbreak study period, but it has several limitations. Since we used an online survey, it is likely that the findings of the study under-represented the responses of those within certain demographics (e.g., those who are less educated, less affluent, and older respondents). Not everybody has access to the internet; online survey methodology is relatively uncontrolled, and the results are less generalisable.

We used a non-validated clinical questionnaire. The selfreported psychological impact may not adequately represent the mental health status assessed. Clinical prospective studies are necessary to provide more accurate data to support the need for focused public mental health strategies. This was a cross-sectional study, and associations between psychological impact and risk factors cannot be considered causal relationships.

The survey provides information on only the immediate psychological impact at a certain point of time. A longitudinal study is required to provide information on whether the observed impact would last for longer periods of time.

Additionally, those with a higher level of distress were probably more motivated to respond to the survey. Therefore, the extent of this response bias in the data cannot be accurately estimated.

The sample is far from being representative and consists mostly of individuals who accomplished higher levels of

education, and it leans toward the female gender. Those who responded could be more inclined toward an interest in COVID-19-related information, and the sample could be biased due to the "infodemic."

CONCLUSION

This study determined the subjective psychological impact of Italy's first outbreak of COVID-19 on a substantial sample of the population. More than a quarter of the sample reported high levels of psychological impact that might require some form of external intervention. Certain groups, such as female and younger people are more vulnerable, and different aspects of well-being are impacted.

To support individuals in staying healthy during selfquarantine and isolation, we suggest a set of general tips (not based on the data). Using tele-health services is a valuable way of maintaining both physical and psychosocial health (22, 23). Staying virtually connected with friends and family and sharing emotions helps release any anxiety that one may have because it also helps improve communication among people (24). Staying updated with accurate health-related information and preventive measures could be associated with lower psychological impact (21). Feelings of stress and anxiety might only worsen if one closes oneself off from physically connecting with the significant other (19, 20).

Despite several limitations, our study provides information about the immediate psychological (emotional feelings) responses of Italy's general population to the COVID-19 pandemic. The survey covers several factors that can influence mental health. Our results help gauge the psychological burden on the community and suggest ways to minimize the impact.

DATA AVAILABILITY STATEMENT

The raw data supporting the conclusions of this article will be made available by the authors, without undue reservation.

ETHICS STATEMENT

Ethical review and approval was not required for the study on human participants in accordance with the local legislation and institutional requirements. Written informed consent to participate in this study was provided by the participants' legal guardian/next of kin.

AUTHOR CONTRIBUTIONS

RF and AP were involved in all aspects of the research project, design, conducting the research, data handling,

REFERENCES

- Huang C, Wang Y, Li X, Ren L, Zhao J, Hu Y, et al. Clinical features of patients infected with 2019 novel coronavirus in Wuhan, China. *Lancet.* (2020) 395:497–506. doi: 10.1016/S0140-6736(20)30183-5
- Sohrabi C, Alsafi Z, O'Neill N, Khan M, Kerwan A, Al-Jabir A, et al. World Health Organization declares global emergency: a review of the 2019 novel coronavirus (COVID-19). *Int J Surg.* (2020) 76:71–6. doi: 10.1016/j.ijsu.2020.02.034
- Brooks SK, Webster RK, Smith LE, Woodland L, Wessely S, Greenberg N, et al. The psychological impact of quarantine and how to reduce it: rapid review of the evidence. *Lancet.* (2020) 395:912–20. doi: 10.1016/S0140-6736(20)30460-8
- Hua J, Shaw R. Corona virus (COVID-19) "Infodemic" and emerging issues through a data lens: the case of China. *Int J Environ Res Public Health.* (2020) 17:2309. doi: 10.3390/ijerph17072309
- Kabir M, Afzal MS, Khan A, Ahmed H. COVID-19 economic cost; impact on forcibly displaced people. *Travel Med Infect Dis.* (2020) 35:101661. doi: 10.1016/j.tmaid.2020.101661
- 6. O'Brien M, Moore K, McNicholas F. Social media spread during Covid-19: the pros and cons of likes and shares. *Ir Med J.* (2020) 113:52.
- Garfin DR, Silver RC, Holman EA. The novel coronavirus (COVID-2019) outbreak: amplification of public health consequences by media exposure. *Health Psychol.* (2020)39:355–7. doi: 10.1037/hea0000875
- Cao W, Fang Z, Hou G, Han M, Xu X, Dong J, et al. The psychological impact of the COVID-19 epidemic on college students in China. *Psychiatry Res.* (2020) 287:112934. doi: 10.1016/j.psychres.2020.112934
- Tan BYQ, Chew NWS, Lee GKH, Jing M, Goh Y, Yeo LLL, et al. Psychological impact of the COVID-19 pandemic on health care workers in Singapore. *Ann Intern Med.* (2020) 173:317–20. doi: 10.7326/M20-1083
- Wang C, Pan R, Wan X, Tan Y, Xu L, Ho CS, et al. Immediate psychological responses and associated factors during the initial stage of the 2019 Coronavirus disease (COVID-19) epidemic among the general population in China. *Int J Environ Res Public Health*. (2020) 17:1729. doi: 10.3390/ijerph17051729
- Zhang Y, Ma ZF. Impact of the COVID-19 pandemic on mental health and quality of life among local residents in Liaoning province, China: a cross-sectional study. *Int J Environ Res Public Health.* (2020) 17:2381. doi: 10.3390/ijerph17072381
- Shi L, Lu ZA, Que JY, Huang XL, Liu L, Ran MS, et al. Prevalence of and risk factors associated with mental health symptoms among the general population in china during the Coronavirus disease 2019 pandemic. *JAMA Netw Open.* (2020) 3:e2014053. doi: 10.1001/jamanetworkopen.2020. 14053
- Lu S, Reavley N, Zhou J, Su J, Pan X, Xiang Q, et al. Depression among the general adult population in Jiangsu Province of China: prevalence, associated factors and impacts. *Soc Psychiatry Psychiatr Epidemiol.* (2018) 53:1051–61. doi: 10.1007/s00127-018-1568-0

exploratory analysis, and drafting and editing the paper. MR, DM, MD, FR, FM, SB, BP, and GP assisted with the design of the study and in data interpretation and editing of the paper. AA conducted the statistical analysis and contributed to the drafting and review of the paper. All authors contributed to the article and approved the submitted version.

- 14. The L. Social media, screen time, and young people's mental health. *Lancet*. (2019) 393:611. doi: 10.1016/S0140-6736(19)30358-7
- Parrado-González A, León-Jariego JC. COVID-19: Factores asociados al malestar emocional y morbilidad psíquica en población española [Covid-19: factors associated with emotional distress and psychological morbidity in spanish population.]. *Rev Esp Salud Publica*. (2020) 94:e202006058.
- Winefield Helen R, Gill Tiffany K, Taylor Anne W, Pilkington RM. Psychological well-being and psychological distress: is it necessary to measure both? *Psych Well-Being*. (2012) 2:3. doi: 10.1186/2211-1522-2-3
- Panzeri M, Ferrucci R, Cozza A, Fontanesi L. Changes in sexuality and quality of couple relationship during the Covid-19 lockdown. *Front Psychol.* (2020) 11:823. doi: 10.3389/fpsyg.2020.565823
- Luetke M, Hensel D, Herbenick D, Rosenberg M. Romantic relationship conflict due to the COVID-19 pandemic and changes in intimate and sexual behaviors in a nationally representative sample of American adults. J Sex Marital Ther. (2020) 46:747–62. doi: 10.1080/0092623X.2020.1810185
- Dfarhud D, Malmir M, Khanahmadi M. Happiness & health: the biological factors-systematic review article. *Iran J Public Health*. (2014) 43:1468–77.
- Ishak WW, Kahloon M, Fakhry H. Oxytocin role in enhancing well-being: a literature review. J Affect Disord. (2011) 130:1–9. doi: 10.1016/j.jad.2010.06.001
- Hernandez-Garcia I, Gimenez-Julvez T, Assessment of health information about COVID-19 prevention on the internet: infodemiological study. *JMIR Public Health Surveill.* (2020) 6:e18717. doi: 10.2196/18717
- Zhou X, Snoswell CL, Harding LE, Bambling M, Edirippulige S, Bai X, Smith AC. The role of telehealth in reducing the mental health burden from COVID-19. *Telemed J E Health*. (2020) 26:377–9. doi: 10.1089/tmj.2020.0068
- Poletti B, Tagini S, Brugnera A, Parolin L, Pievani L, Ferrucci R, et al. Telepsychotherapy: a leaflet for psychotherapists in the age of COVID-19. A review of the evidence. *Couns Psychol Q.* (2020) 1–16. doi: 10.1080/09515070.2020.1769557
- Nabi RL, Prestin A, So J. Facebook friends with (health) benefits? Exploring social network site use and perceptions of social support, stress, and well-being. *Cyberpsychol Behav Soc Netw.* (2013) 16:721–7. doi: 10.1089/cyber.2012.0521

Conflict of Interest: The authors declare that the research was conducted in the absence of any commercial or financial relationships that could be construed as a potential conflict of interest.

Copyright © 2020 Ferrucci, Averna, Marino, Reitano, Ruggiero, Mameli, Dini, Poletti, Barbieri, Priori and Pravettoni. This is an open-access article distributed under the terms of the Creative Commons Attribution License (CC BY). The use, distribution or reproduction in other forums is permitted, provided the original author(s) and the copyright owner(s) are credited and that the original publication in this journal is cited, in accordance with accepted academic practice. No use, distribution or reproduction is permitted which does not comply with these terms.

9