



Enantiopure β -isocyano-boronic esters: synthesis and exploitation in isocyanide-based multicomponent reactions

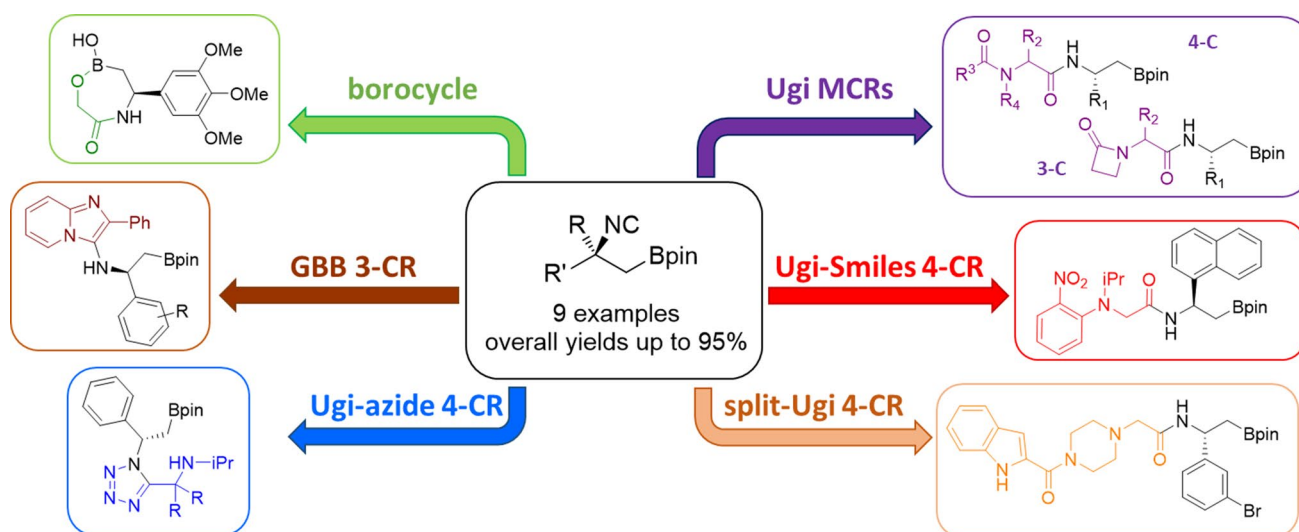
Marco Manenti¹ · Simone Gusmini¹ · Leonardo Lo Presti¹ · Giorgio Molteni¹ · Alessandra Silvani¹

Received: 29 July 2022 / Accepted: 7 October 2022
 © The Author(s) 2022

Abstract

Various boron-containing isocyanides have been efficiently synthesized from the corresponding enantiopure β -substituted β -amino boronic acid pinacol esters, without need for protecting group interconversion, through a two-step, purification-free procedure. They were employed in a variety of isocyanide-based multicomponent reactions, proving to be reliable components for all of them and allowing the efficient synthesis of unprecedented, boron-containing peptidomimetics and heteroatom-rich small molecules, including biologically relevant cyclic boronates. Jointing together the β -amido boronic acid moiety, deriving from the isocyanide component, with prominent pharmacophoric rings emerging from the multicomponent process, a successful application of the molecular hybridization concept could be realized.

Graphical abstract



Keywords Isocyanides · Boronic acids · Multicomponent reactions · Peptidomimetics · Heterocycles

Introduction

The rather unusual electronic structure of isocyanides has attracted considerable attention in organic chemistry, even because many isocyanides are thermally, hydrolytically, and aerobically stable, thus they can be easily isolated and employed in chemical reactions [1]. The outstanding reactivity of the isocyanide functional group includes

✉ Alessandra Silvani
alessandra.silvani@unimi.it

¹ Dipartimento di Chimica, Università degli Studi di Milano,
 Via Golgi 19, 20133 Milan, Italy

the ability to react with both electrophiles and nucleophiles simultaneously, and places isocyanide-containing compounds as privileged building blocks for synthetic, medicinal, and material chemistry applications. In particular, their compatibility with domino and cascade processes has paved the way for developing various isocyanide-based multicomponent strategies, which benefit from high degree of atom and bond economy and require relatively mild reaction conditions and simplicity of work up procedures [2–5].

Nowadays, isocyanide-based multicomponent reactions (IMCRs) play a prominent role in drug discovery due to their robustness and scope, allowing the synthesis of complex biologically relevant compounds in a one-pot domino process. [6, 7]. Among IMCRs, long standing Ugi four-component reaction (U-4CR) leads to diversely substituted peptidomimetic backbones starting from abundantly available building blocks and, in combination with subsequent cyclization reactions, has become a valuable tool in the design and synthesis of cyclic constrained peptidomimetics and heterocyclic compounds [8, 9], also contributing in recent years to the emergence of many important drugs for the treatment of several diseases [10]. By tactical application of multifunctionalized building blocks and combination with other prominent synthetic strategies, such as ring closing metathesis [11] or Pd-catalyzed reactions [12], high molecular diversity can be rapidly achieved by IMCRs [13], establishing their relevance also in the total synthesis of complex natural products [14]. Finally, IMCRs offer multiple possibilities for polymer chemistry, as demonstrated with the synthesis of monomers and grafting-onto reactions, as well as direct polymerizations [15].

However, despite the successful application in the preparation of large arrays of functional compounds, some limitations of the IMCRs are not still overcome, most of them related to the isocyanide component. Besides the unpleasant odor, the relatively high price and the sensitivity in acidic medium, the main drawback of isocyanide-containing compounds is their difficult functionalization, which also limits the functional groups variability in peptidomimetic, heterocyclic and natural products targets. Starting from this consideration and going on with our diversity-oriented synthetic chemistry programs, focused on both IMCRs [16–24] and boron-containing compounds [25, 26], we considered aliphatic isocyano boronic acids as attractive components, able to greatly increase IMCRs products scope, as better well-known boryl aldehydes [27, 28] and amino boronic acids [29] already do. Boron-containing peptidomimetics are currently highly relevant in drug discovery, mainly due to the ability of amino boronic acids to act as amino acid bioisosteres and reversible covalent inhibitors [30]. Their demonstrated mechanisms of interaction with nucleophilic groups in biomolecules underlie the use of such compounds

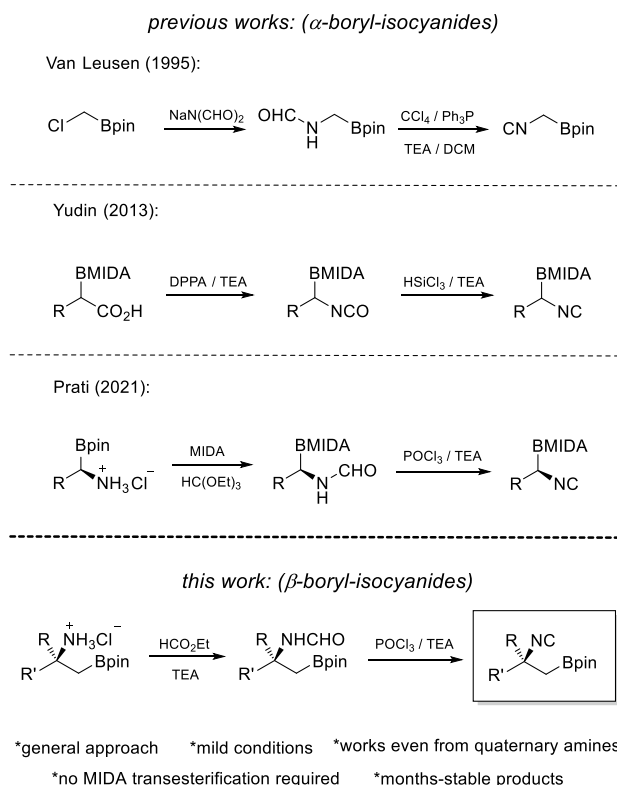


Fig. 1 Synthesis of isocyano boronic acid derivatives

in medicinal chemistry, resulting in many boron-containing drugs approved by FDA in the last few years [31].

After the preliminary work of van Leusen in 1995 [32], stable α -boryl isocyanides, derived from the corresponding α -boryl isocyanates, were introduced for the first time by Professor Yudin et al. as racemic compounds [33, 34]. Their potential was fully demonstrated in U-4CRs, allowing the identification of new bioactive inhibitors of human caseinolytic protease P (hClpP) [35]. Quite recently, similar α -boryl isocyanides are also reported in enantiopure form [36]. In general, stability of such compounds is likely guaranteed through tetracoordination at the boron atom, by means of the MIDA (N-methyliminodiacetyl) protecting group.

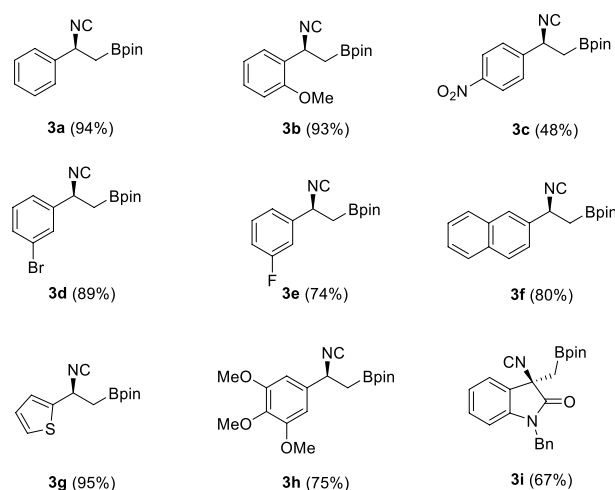
However, the interconversion of pinacol ester with the MIDA protecting group requires harsh conditions, such as high temperature generally under acidic conditions, so the functional groups tolerance of this reaction is quite low. Being well known that β -amino boronic acids are far more stable than α -ones, we reasoned that the same principle should work for α - and β -boryl isocyanides. Aiming to a general procedure that doesn't require the MIDA protection of the boron atom and relying on our experience in the field of β -amino boronic acids derivatives [26], we envisioned β -boryl isocyanides as promising target compounds, potentially more stable if compared to α -ones and, as such, suitable to be involved in various, multicomponent

isocyanide-based processes (Fig. 1). To the best of our knowledge, such boron-containing isocyanides are unprecedented. We report herein their efficient two-step preparation starting from enantiopure β -substituted β -amino boronates [37], as well as their application to the one-pot, multicomponent synthesis of boron-containing peptidomimetic and heterocyclic small molecules.

Results and discussion

Because of the wide applicability of the protocol, the dehydration of formamides is recognized as the most general method for the preparation of isocyanides. Starting from this consideration, we began our investigation using the known (*S*)- β -phenyl β -amino boronate hydrochloride **1a** and considering its conversion to the corresponding formamide **2a** (Table 1).

Performing the reaction in methyl formate or, alternatively, in triethoxy methane, used as reagent and solvent, no conversion was observed, likely due to the poor solubility of **1a**, even at high temperature (entry 1). Switching to DMF as solvent and ethyl formate as formylating agent, the desired product **2a** can be isolated in a 35% yield (entry 2). Increasing temperature from 90 to 150 °C had no significant influence on the reaction (entry 3), while the addition of a stoichiometric amount of triethylamine proved to be beneficial for the reaction (entry 4). The use of formic acid with a condensing agent (HBTU) in dichloromethane afforded the product in lower yield (entry 5). Finally, performing the reaction in a 3:2 mixture of ethyl formate and DMF, an almost quantitative formylation could be achieved, with product **2a** obtained in 97% isolated yield, after 3 h (entry 6). Subsequent dehydration to give the target (*S*)- β -phenyl- β -isocyano boronic ester **3a** was straightforward. Using phosphoryl oxychloride as dehydrating agent, in dichloromethane



^a Overall (two steps) isolated yields in brackets.

Scheme 1 Substrate scope of β -substituted β -isocyano boronic esters **3**

at 0 °C, the desired **3a** was achieved as a pure compound, in almost quantitative yield.

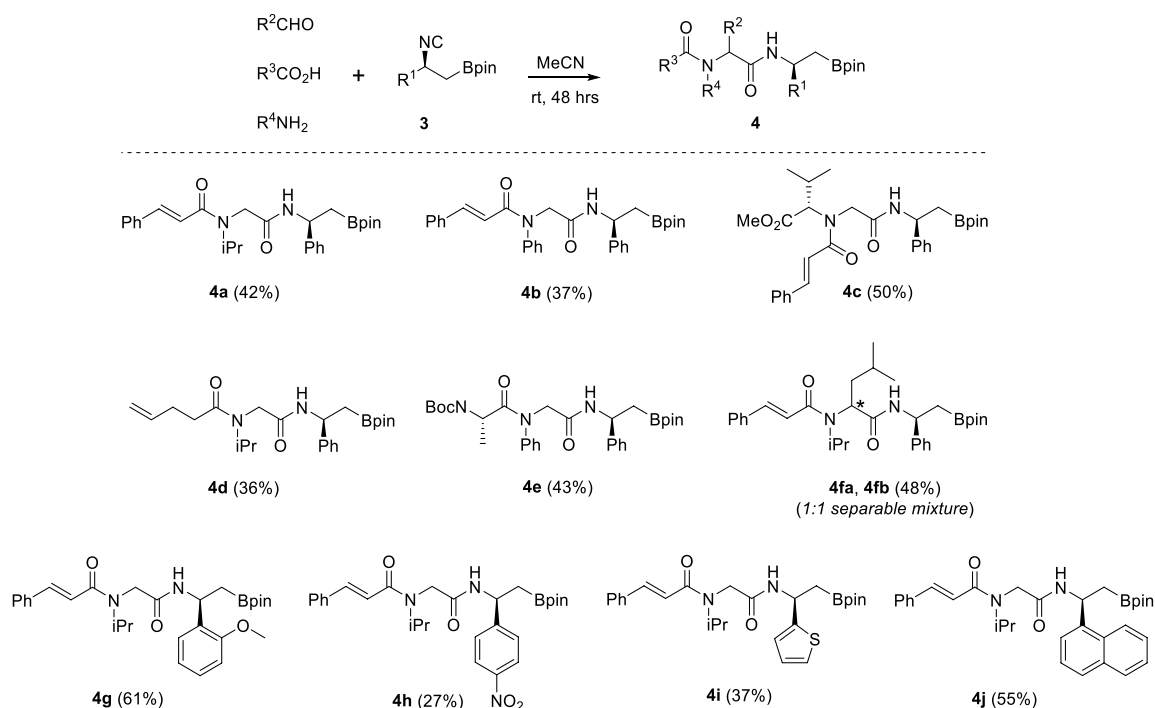
Through this procedure, nine enantiopure β -isocyano boronic esters **3** were readily prepared, starting from the corresponding amine hydrochlorides **1** (Scheme 1).

The formylation-dehydration protocol tolerates well the presence of electron donating (**3b**), electron withdrawing (**3c**) and halogen (**3d**, **3e**) substituents on the phenyl ring. Also, β -amino boronates substituted with the naphthyl, the thienyl and the electron-rich and naturally occurring 3,4,5-trimethoxyphenyl ring react smoothly, affording the corresponding isocyanides **3f**, **3g** and **3h** in good yields. Finally, isocyanide **3i**, deriving from a quaternary oxindole-based amine, could also be achieved in good yield. All the obtained compounds proved to be stable under nitrogen at

Table 1 Reaction conditions for the formylation of **1a** to give intermediate **2a** and for the subsequent dehydration to **3a**

Entry	Reagent	Solvent (0.2 M)	Base	Temp. (°C)	Time (h)	Yield % ^a (2a)
1	–	HCO ₂ Me or HC(OEt) ₃	–	Reflux	24	n.d
2	HCO ₂ Et (1 eq)	DMF	–	90	6	35
3	HCO ₂ Et (1 eq)	DMF	–	150	6	33
4	HCO ₂ Et (1 eq)	DMF	Et ₃ N	90	6	62
5	Formic acid, HBTU	DCM	Et ₃ N	r.t	12	42
6	–	HCO ₂ Et/DMF 3:2	Et ₃ N	90	3	97

^aIsolated yields



^a Reaction performed stirring carboxylic acid (1.1 eq), aldehyde (1 eq), amine (1.1 eq) and isocyanide **3** (1 eq) in dry acetonitrile (0.5M) at room temperature for 48 hrs. Isolated yields in brackets.

Scheme 2 Substrate scope of (*S*)- β -substituted β -amido boronates **4**, obtained by Ugi 4-CR

4 °C, without any traces of degradation observed after 4 months.

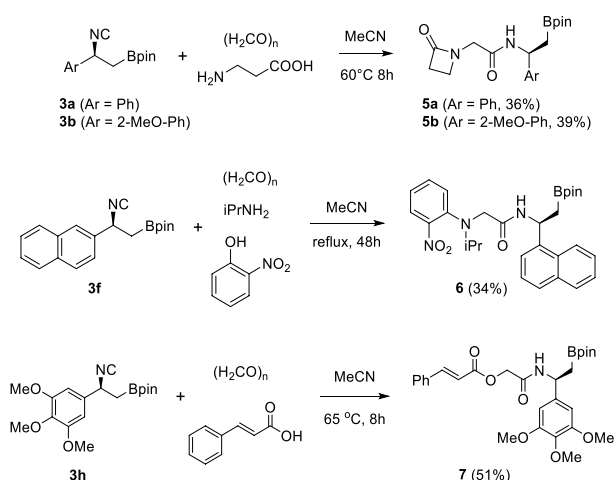
Aiming to establish the synthetic versatility of obtained derivatives, we set up a series of different IMCRs, starting our investigation using compound **3a** in a classical Ugi 4-CR. After a brief solvent optimisation screening, performed on a model reaction involving cinnamic acid, paraformaldehyde, isopropyl amine, besides isocyanide **3a**, the substrate scope was fully demonstrated, as reported in Scheme 2.

Together with β -isocyano boronate **3a** and paraformaldehyde, various amine and carboxylic acid components were successfully evaluated, either aliphatic or aromatic or derived from properly protected amino acids (**4a–e**). Switching from paraformaldehyde to isovaleraldehyde as the carbonyl component led to a 1:1 mixture of diastereoisomers **4fa** and **4fb**, which could be partially separated by careful flash chromatography. The scope of isocyanides **3** was also evaluated. β -2-methoxyphenyl- β -isocyano boronic ester **3b** reacts with cinnamic acid, paraformaldehyde and isopropyl amine to give the expected Ugi product **4g** with a satisfying 61% yield, while using β -4-nitrophenyl- β -isocyano boronic ester **3c** the corresponding derivative **4h** was achieved in only 27% yield. These experimental outputs agree with the

known reaction's mechanism, according to which more electron-rich isocyanides are expected to perform as better nucleophiles. Finally, both naphthyl and thienyl derivatives **3g** and **3h** react smoothly, giving the corresponding β -amido boronates **4i** and **4j** in acceptable yields.

Aiming to combine the β -amido boronic acid moiety with the biologically relevant β -lactam ring, a bifunctional amino acid component, namely β -alanine, was employed in a three-component process (AA-Ugi 3-CR). Starting from isocyanides **3a** and **3b**, the desired products **5a** and **5b** were obtained in acceptable yields, conducting the reaction in acetonitrile at 60 °C. Further evaluation of the isocyanide scope was pursued by reacting the β -isocyano boronic esters **3f** and **3h** in a Ugi-Smiles 3-CR and in a Passerini 3-CR, respectively. Corresponding products **6** and **7** were obtained in good yield (Scheme 3).

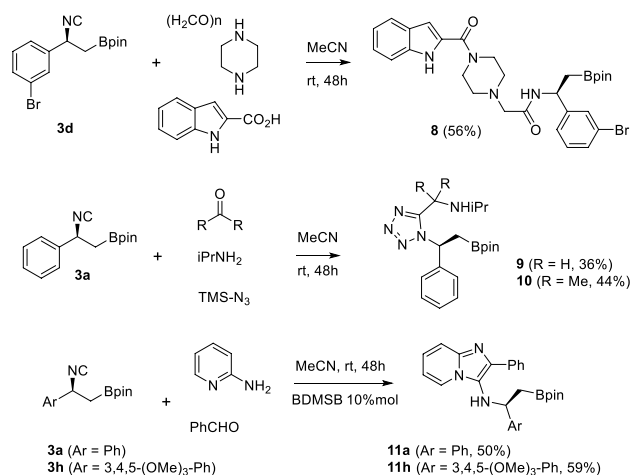
The exploitation of further IMCRs was then continued within a more general molecular hybridization strategy [38, 39], by which the β -amino boronic acid moiety could be combined with other prominent pharmacophoric moieties, to produce novel hybrid compounds. Therefore, isocyanide **3d** was reacted with piperazine as a model secondary amine in a split-Ugi 4-CR, affording in one-pot the peptidomimetic **8** in good yield, avoiding the use of any protecting



^a Isolated yields in brackets.

Scheme 3 Synthesis of AA-Ugi 3-CR β-lactam derivatives **5**, Ugi-Smiles 3-CR derivative **6** and Passerini 3-CR derivative **7**

group. Boron-containing tetrazole derivatives **9** and **10** were achieved by the Ugi-azide 4-CR from compound **3a**, using both paraformaldehyde and acetone as carbonyl components, while imidazopyridines **11a** and **11h** arose from isocyanides **3a** and **3h**, respectively, via a Groebcke-Blackburn-Bienaymè reaction (GBB 3-CR) (Scheme 4). In this last reaction, best conversions were achieved adding 10 mol% of bromodimethylsulfonium bromide (BDMS) as catalyst, at room temperature [40].



^a Isolated yields in brackets.

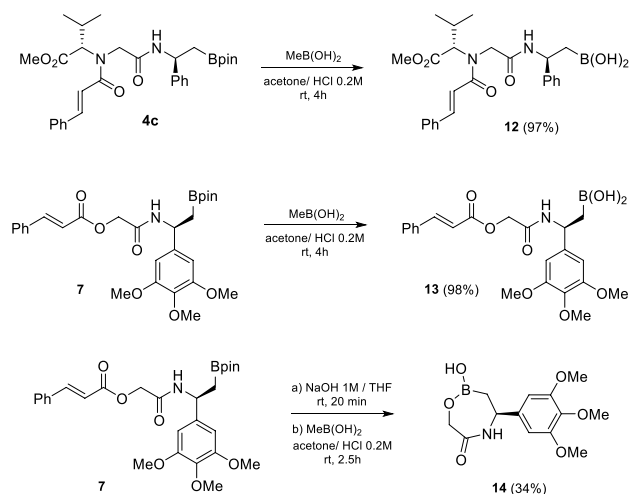
Scheme 4 Synthesis of split-Ugi 4-CR derivative **8**, Ugi-azide 4-CR derivatives **9** and **10** and GBB 3-CR derivatives **11a** and **11h**

Aware of the need for free boronic acids or, even better, cyclic boronates for biological activity [41–43], the mild pinacol ester removal was demonstrated starting from compounds **6** and **7**, to afford the corresponding β-amido boronic acids **12** and **13** quantitatively. Furthermore, amido ester **7** was also hydrolysed at the cinnamate ester and then sequentially deprotected from pinacol, allowing a ring closure with the formation of the unprecedented 1,4,5-oxazaborepan-2-one ring. Compound **14** was achieved in moderate yield, due to the concurring deboronation side-reaction during the hydrolysis of the cinnamate ester (Scheme 5).

All boron-containing described compounds are fully characterized by ¹H, ¹³C, and ¹¹B NMR. In presence of amide bonds, *trans*–*cis* rotamery affects ¹H and ¹³C spectra, but could be confidently quantified by integrating the ¹H NMR peaks assigned to each rotamer [44] (see Experimental Section). By way of example, the molecular structure of **12** was further confirmed in the solid state, by means of single crystal X-ray diffraction [45] (Fig. 2, full details are deposited in the Supporting Information).

Conclusion

The straightforward preparation of chiral, non-racemic aliphatic isocyano boronic esters is disclosed here, together with the exhaustive exploitation of such components in a variety of IMCRs. Boron-containing isocyanides were obtained from the corresponding β-amino boronic acid pinacol esters, without need for protecting group interconversion, with overall yield up to 95%, over two purification-free steps. They fully proved to be reliable building blocks for



^a Isolated yields in brackets.

Scheme 5 Pinacol removal from boronic esters **6** and **7** and synthesis of cyclic boronate **14**

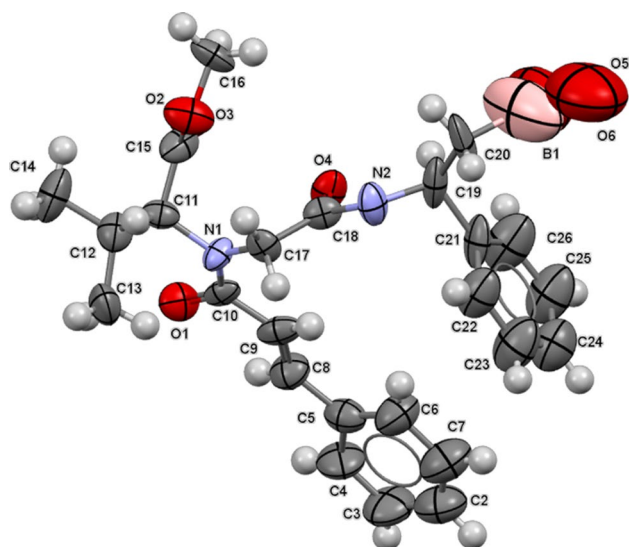


Fig. 2 Asymmetric unit of compound **12**, with the atom-numbering scheme. Thermal ellipsoids at RT were drawn at the 25% probability level. Atoms are represented with the usual color code (C: grey; N: blue; O: red; H: white; B: pink)

any type of IMCRs, ranging from classical Ugi and Passerini reactions to their many variants, opening the way to new boron-containing peptidomimetics and heteroatom-rich small molecules, including cyclic boronates. We believe that the described work can be useful to support the design and synthesis of boron-containing covalent inhibitor libraries. At the same time, it can inspire new synthetic pathways that exploit the carbon-boron bond to increase structural complexity, for instance through Pd-catalyzed cross coupling reactions.

Experimental section

General information

All reactions were carried out under nitrogen atmosphere. All hydrochlorides **1** were prepared according to the methods reported in the literature [25, 37]. All employed reagents, including aldehydes, carboxylic acids and amines, are commercially available. Solvents were purchased as “anhydrous” and used without further purification. ^1H NMR, ^{13}C NMR and ^{11}B NMR spectra were recorded using a Bruker AV 400 Ultrashield spectrometer. ^1H NMR and ^{13}C NMR chemical shifts were reported in parts per million (ppm) downfield from tetramethylsilane, ^{11}B NMR chemical shifts were determined relative to $\text{BF}_3\cdot\text{Et}_2\text{O}$ and spectra were recorded using quartz NMR tubes. Coupling constants (J) were reported in Hertz (Hz). The residual solvent peaks were used as internal references:

^1H NMR (CDCl_3 7.26 ppm, DMSO d_6 2.51 ppm), ^{13}C NMR (CDCl_3 77.0 ppm, DMSO d_6 40.0 ppm). The following abbreviations were used to explain the multiplicities: s = singlet, d = doublet, t = triplet, m = multiplet, br = broad, app = apparent. Reactions involving boron-containing compounds were followed by TLC using a curcumin solution, which was prepared as reported in the literature [46]. Chromatographic purifications were performed by Flash Chromatography (FC), using Merck Silica gel 60.

General procedure A for the synthesis of formylated compounds **2**

To a suspension of β -amino boronic hydrochloride (0.956 mmol, 1 eq) in ethyl formate: dimethylformamide 3:2 (9.5 mL, 0.1 M), freshly distilled triethylamine (0.956 mmol, 1 eq) was added dropwise. The reaction was stirred at room temperature for 10 min, then heated at 90 °C for 3 h. The reaction was cooled to room temperature and solvents were removed under reduced pressure. The crude product was dissolved in diethyl ether and washed with an equal amount of aqueous NH_4Cl sat. (1x), water (1x) and brine (1x). The organic phase was dried over anhydrous sodium sulphate and the solvent removed under reduced pressure to afford compound **2**.

General procedure B for the synthesis of β -substituted β -isocyano boronic esters **3**

Synthesized following a reported literature procedure for dehydration of formylated compounds [36]: Under nitrogen, to a 0 °C solution of **2** (0.325 mmol, 1 eq) in dichloromethane (3.5 mL, 0.1 M), freshly distilled triethylamine (1.625 mmol, 5 eq) and phosphorus oxychloride (0.488 mmol, 1.5 eq) were added dropwise and the reaction stirred for 1.5 h at 0 °C. Aqueous NaHCO_3 sat. (20 mL) was added and the reaction stirred at room temperature for 10 min. The product was extracted with dichloromethane (3×40 mL), then freshly distilled triethylamine (1 mL) was added to the combined organic phases which were washed again with aqueous NaHCO_3 sat. (20 mL) and water (20 mL). The mixture was dried over sodium sulphate and the solvent removed under reduced pressure to afford compound **3**.

General procedure C for the synthesis of β -amido boronates **4**

In a round-bottom flask, under nitrogen, the desired aldehyde (1 eq), amine (1.1 eq), carboxylic acid (1.1 eq) and (**3**)

(1 eq) were dissolved in dry acetonitrile (0.5 M) and stirred at room temperature for 48 h. The solvent was removed under reduced pressure and the crude product purified by FC to afford compound 4.

General procedure D for the synthesis of free boronic acids

Synthesized following a modified version of the previously reported literature [47]: In a round-bottom flask, the desired β -amido boronic ester (0.20 mmol, 1 eq) and methylboronic acid (120 mg, 2.00 mmol, 10 eq) were dissolved in an acetone/0.2 N HCl_{aq} (1:1 v/v) solution (5 mL, 0.04 M) and stirred at room temperature for 4 h (the reaction changes from yellow to pale light-yellow). The solvent was evaporated under reduced pressure using a 50 °C hot bath, then the crude was dissolved in MeCN/H₂O 1:1 (4 mL) and freeze-dried to afford the desired β -amido boronic acids.

Supplementary Information The online version contains supplementary material available at <https://doi.org/10.1007/s11030-022-10549-8>.

Funding Open access funding provided by Università degli Studi di Milano within the CRUI-CARE Agreement.

Open Access This article is licensed under a Creative Commons Attribution 4.0 International License, which permits use, sharing, adaptation, distribution and reproduction in any medium or format, as long as you give appropriate credit to the original author(s) and the source, provide a link to the Creative Commons licence, and indicate if changes were made. The images or other third party material in this article are included in the article's Creative Commons licence, unless indicated otherwise in a credit line to the material. If material is not included in the article's Creative Commons licence and your intended use is not permitted by statutory regulation or exceeds the permitted use, you will need to obtain permission directly from the copyright holder. To view a copy of this licence, visit <http://creativecommons.org/licenses/by/4.0/>.

References

- Nenajdenko V (2012) Isocyanide chemistry applications in synthesis and materials science. Wiley, Weinheim
- Sadjadi S, Heravi MM, Nazari N (2016) Isocyanide-based multicomponent reactions in the synthesis of heterocycles. RSC Adv 6:53203–53272. <https://doi.org/10.1039/C6RA02143C>
- Cankarová N, Krchnák V (2020) Isocyanide multicomponent reactions on solid phase: state of the art and future application. Int J Mol Sci 21:9160. <https://doi.org/10.3390/ijms21239160>
- Pharande SG, Rentería-Gómez MA, Gámez-Montaña R (2022) Mechanochemical IMCR and IMCR-post transformation domino strategies: towards the sustainable DOS of dipeptide-like and heterocyclic peptidomimetics. New J Chem 46:9298. <https://doi.org/10.1039/d1nj05994g>
- Luo J, Chen G-S, Chen S-J, Li Z-D, Liu Y-L (2021) Catalytic enantioselective isocyanide-based reactions: beyond passerini and Ugi multicomponent reactions. Chem Eur J 27:6598–6619. <https://doi.org/10.1002/chem.202003224>
- Kunig VBK, Ehrh C, Dömling A, Brunschweiler A (2019) Isocyanide multicomponent reactions on solid-phase-coupled DNA oligonucleotides for encoded library synthesis. Org Lett 21:7238–7243. <https://doi.org/10.1021/acs.orglett.9b02448>
- Najar AH, Hossaini Z, Abdolmohammadi S, Zareyee D (2020) ZnO-nanorods promoted synthesis of α -amino nitrile benzofuran derivatives using one-pot multicomponent reaction of isocyanides. Comb Chem High Throughput Screen 23(4):345–355. <https://doi.org/10.2174/1386207323666200219124625>
- Koopmanschap G, Ruijter E, Orru RVA (2014) Isocyanide-based multicomponent reactions towards cyclic constrained peptidomimetics. Beilstein J Org Chem 10:544–598. <https://doi.org/10.3762/bjoc.10.50>
- Ramírez-López SC, Rentería-Gómez MA, Alvarado CRS, Gámez-Montaña R (2021) Synthesis of peptidomimetics via IMCR/post-transformation strategy. Chem Proc 3:4. <https://doi.org/10.3390/ecsoc-24-08396>
- Fouad MA, Abdel-Hamid H, Ayoub MS (2020) Two decades of recent advances of Ugi reactions: synthetic and pharmaceutical applications. RSC Adv 10:42644–42681. <https://doi.org/10.1039/d0ra07501a>
- Pharande SG (2021) The merger of isocyanide-based multicomponent reaction and ring-closing metathesis (IMCR/RCM). ChemistrySelect 6:332–346. <https://doi.org/10.1002/slct.202004131>
- Pandya KM, Battula S, Naik PJ (2021) Pd-catalyzed post-Ugi intramolecular cyclization to the synthesis of isoquinolone-pyrazole hybrid pharmacophores & discover their antimicrobial and DFT studies. Tetrahedron Lett 81:153353. <https://doi.org/10.1016/j.tetlet.2021.153353>
- Dömling A, Wang W, Wang K (2012) Chemistry and biology of multicomponent reactions. Chem Rev 112(6):3083–3135. <https://doi.org/10.1021/cr100233r>
- Hosokawa S, Nakanishi K, Udagawa Y, Maeda M, Sato S, Nakano K, Masuda T, Ichikawa Y (2020) Total synthesis of exigurin: the Ugi reaction in a hypothetical biosynthesis of natural products. Org Biomol Chem 18:687. <https://doi.org/10.1039/c9ob02249j>
- Kreye O, Toth T, Meier MAR (2011) Introducing multicomponent reactions to polymer science: Passerini reactions of renewable monomers. J Am Chem Soc 133:1790–1792. <https://doi.org/10.1021/ja1113003>
- Rainoldi G, Lesma G, Picozzi C, Lo Presti L, Silvani A (2018) One step access to oxindole-based β -lactams through Ugi four-center three-component reaction. RSC Adv 8:34903–34910. <https://doi.org/10.1039/c8ra08165d>
- Rainoldi G, Begnini F, De Munnik M, Lo Presti L, Vande Velde CML, Orru R, Lesma G, Ruijter E, Silvani A (2018) Sequential multicomponent strategy for the diastereoselective synthesis of densely functionalized spirooxindole-fused thiazolidines. ACS Comb Sci 20:98–105. <https://doi.org/10.1021/acscmbosci.7b00179>
- Lesma G, Luraghi A, Rainoldi G, Mattiuzzo E, Bortolozzi R, Viola G, Silvani A (2016) Multicomponent approach to bioactive peptide-ecdysteroid conjugates: creating diversity at C6 by means of the Ugi reaction. Synthesis 48:3907–3916. <https://doi.org/10.1055/s-0035-1562497>
- Lesma G, Bassanini I, Bortolozzi R, Colletto C, Bai R, Hamel E, Meneghetti F, Rainoldi G, Stucchi M, Sacchetti A, Silvani A, Viola G (2015) Complementary isonitrile-based multicomponent reactions for the synthesis of diversified cytotoxic hemiasterlin analogues. Org Biomol Chem 13:11633–11644. <https://doi.org/10.1039/c5ob01882j>
- Stucchi M, Gmeiner P, Huebner H, Rainoldi G, Sacchetti A, Silvani A, Lesma G (2015) Multicomponent synthesis and biological evaluation of a piperazine-based dopamine receptor ligand library. ACS Med Chem Lett 6:882–887. <https://doi.org/10.1021/acsmchemlett.5b00131>

21. Stucchi M, Cairati S, Cetin-Atalay R, Christodoulou MS, Grazioso G, Pescitelli G, Silvani A, Yildirim DC, Lesma G (2015) Application of the Ugi reaction with multiple amino acid-derived components: synthesis and conformational evaluation of piperazine-based minimalist peptidomimetics. *Org Biomol Chem* 13:4993–5005. <https://doi.org/10.1039/c5ob00218d>
22. Lesma G, Meneghetti F, Sacchetti A, Stucchi M, Silvani A (2014) Asymmetric Ugi 3CR on isatin-derived ketimine: synthesis of chiral 3,3-disubstituted 3-aminooxindole derivatives. *Beilstein J Org Chem* 10:1383–1389. <https://doi.org/10.3762/bjoc.10.141>
23. Silvani A, Lesma G, Crippa S, Vece V (2014) Multicomponent access to novel dihydroimidazo [10,50:1,2]pyrido[3,4-b]indol-2-ium salts and indoles by means of Ugi/Bischler-Napieralski/heterocyclization two step strategy. *Tetrahedron* 70:3994–4001. <https://doi.org/10.1016/j.tet.2014.04.081>
24. Lesma G, Cecchi R, Crippa S, Giovanelli P, Meneghetti F, Musolino M, Sacchetti A, Silvani A (2012) Ugi 4-CR/pictet-spengler reaction as a short route to tryptophan-derived peptidomimetics. *Org Biomol Chem* 10:9004–9012. <https://doi.org/10.1039/c2ob26301g>
25. Manenti M, Gazzotti S, Lo Presti L, Molteni G, Silvani A (2021) Highly diastereoselective entry to chiral oxindole-based β -amino boronic acids and spiro derivatives. *Org Biomol Chem* 19:7211–7216. <https://doi.org/10.1039/d1ob01303c>
26. Bassini E, Gazzotti S, Sannio F, Grazioso G, Silvani A (2020) Isonitrile-based multicomponent synthesis of β -amino boronic acids as β -lactamase inhibitors. *Antibiotics* 249:1–21. <https://doi.org/10.3390/antibiotics9050249>
27. Kaldas SJ, Rogova T, Nenajdenko VG, Yudin AK (2018) Modular synthesis of β -amino boronate peptidomimetics. *J Org Chem* 83:7296–7302. <https://doi.org/10.1021/acs.joc.8b00325>
28. Trudel V, Brien C, Tana J, Yudin AK (2022) Towards depeptidized aminoboronic acid derivatives through the use of borylated iminium ions. *Chem Commun* 58:5033–5036. <https://doi.org/10.1039/d2cc00659f>
29. Manenti M, Gusmini S, Lo Presti L, Silvani A (2022) Exploiting enantiopure β -amino boronic acids in isocyanide-based multicomponent reactions. *Eur J Org Chem* 25:e202200435. <https://doi.org/10.1002/ejoc.202200435>
30. Tan J, Cognetta AB, Diaz DB, Lum KM, Adachi S, Kundu S, Cravatt BF, Yudin AK (2017) Multicomponent mapping of boron chemotypes furnishes selective enzyme inhibitors. *Nat Commun* 8:1760. <https://doi.org/10.1038/s41467-017-01319-4>
31. Xiao YC, Yu JL, Dai-Q Q LG, Li G-B (2021) Targeting metalloenzymes by boron-containing metal-binding pharmacophores. *J Med Chem* 64:17706–17727. <https://doi.org/10.1021/acs.jmedchem.1c01691>
32. Versleijen J, Faber P, Bodewes H, Braker A, Van Leusen D, Van Leusen A (1995) On the synthesis of boron substituted methyl isocyanides: 2-isocyanomethyl-4,4,5,5-tetramethyl-1,3,2-dioxaborolane. *Tetrahedron Lett* 36:2109. [https://doi.org/10.1016/0040-4039\(95\)00168-c](https://doi.org/10.1016/0040-4039(95)00168-c)
33. Zajdlik A, Wang Z, Hickey JL, Aman A, Schimmer AD, Yudin AK (2013) α -boryl isocyanidesenable facile preparation of bioactive boro-peptides. *Angew Chem Int Ed* 52:8411–8415. <https://doi.org/10.1002/anie.201302818>
34. He Z, Zajdlik A, St. Denis JD, Assem N, Yudin AK (2012) Boroalkyl group migration provides a versatile entry into α -aminoboronic acid derivatives. *J Am Chem Soc* 134:9926–9929. <https://doi.org/10.1021/ja304173d>
35. Tan J, Grouleff JJ, Jitkova Y, Diaz DB, Griffith EC, Shao W, Yudin AK et al (2019) De novo design of boron-based peptidomimetics as potent inhibitors of human ClpP in the presence of human ClpX. *J Med Chem* 62:6377–6390. <https://doi.org/10.1021/acs.jmedchem.9b00878>
36. Fini F, Zanni A, Introvigne ML, Stucchi M, Caselli E, Prati F (2021) Straightforward synthesis of chiral non-racemic α -boryl isocyanides. *Org Biomol Chem* 19:6687–6691. <https://doi.org/10.1039/d1ob00616a>
37. Park J, Lee Y, Kim J, Cho SH (2016) Copper-catalyzed diastereoselective addition of diborylmethane to N-tert-butanefulfonyl aldimines: synthesis of β -aminoboronates. *Org Lett* 18:1210. <https://doi.org/10.1021/acs.orglett.6b00376>
38. Ivasiv V, Albertini C, Gonçalves AE, Rossi M, Bolognesi ML (2019) Molecular hybridization as a tool for designing multitarget drug candidates for complex diseases. *Curr Topics Med Chem* 19:1694–1711. <https://doi.org/10.2174/156802661966619061915735>
39. Viegas-Junior C, Danuello A, Da Silva BA, Barreiro EJ, Fraga CAM (2007) Molecular hybridization: a useful tool in the design of new drug prototypes. *Curr Med Chem* 14:1829–1852. <https://doi.org/10.2174/092986707781058805>
40. Khan AT, Basha RS, Lal M (2012) Bromodimethylsulfonium bromide (BDMS) catalyzed synthesis of imidazo[1,2-a] pyridine derivatives and their fluorescence properties. *Tetrahedron Lett* 53:2211–2217. <https://doi.org/10.1016/j.tetlet.2012.02.078>
41. Tuveri GM, Ceccarelli M, Pira A, Bodrenko IV (2022) The optimal permeation of cyclic boronates to cross the outer membrane via the porin pathway. *Antibiotics* 11:840. <https://doi.org/10.3390/antibiotics11070840>
42. Tooke CL, Hinchliffe P, Krajnc A, Mulholland AJ, Brem J, Schofield CJ, Spencer J (2020) Cyclic boronates as versatile scaffolds for KPC-2 β -lactamase inhibition. *RSC Med Chem* 11:491–496. <https://doi.org/10.1039/c9md00557a>
43. Parkova A, Lucic A, Krajnc A, Brem J, Calvopiña K, Langley GW, McDonough MA, Trapencieris P, Schofield CJ (2020) Broad spectrum β -lactamase inhibition by a thioether substituted bicyclic boronate. *ACS Infect Dis* 6:1398–1404. <https://doi.org/10.1021/acsinfecdis.9b00330>
44. Laursen JS, Engel-Andreasen J, Fristrup P, Harris P, Olsen CA (2013) Cis-trans amide bond rotamers in β -peptoids and peptoids: evaluation of stereoelectronic effects in backbone and side chains. *J Am Chem Soc* 135:2835–2844. <https://doi.org/10.1021/ja312532x>
45. CCDC 2192101 contains the supplementary crystallographic data. These data can be obtained free of charge from The Cambridge Crystallographic Data Centre via www.ccdc.cam.ac.uk/structures
46. Lawrence K, Flower SE, Kociok-Kohn G, Frost CG, James TD (2012) A simple and effective colorimetric technique for the detection of boronic acids and their derivatives. *Anal Methods* 4:2215. <https://doi.org/10.1039/c2ay25346a>
47. Stefan P, Hinkes A, Klein CDP (2019) Virtues of volatility: a facile transesterification approach to boronic acids. *Org Lett* 21:3048. <https://doi.org/10.1021/acs.orglett.9b00584>

Publisher's Note Springer Nature remains neutral with regard to jurisdictional claims in published maps and institutional affiliations.